

# PAJAJ RETAIL STORE

CHH. Sambhaji Nagar (Aurangabad)

118.34K

Sum of Sales

591.70

Average Order Value

50.77K

Sum of Profit

Month, Region

January

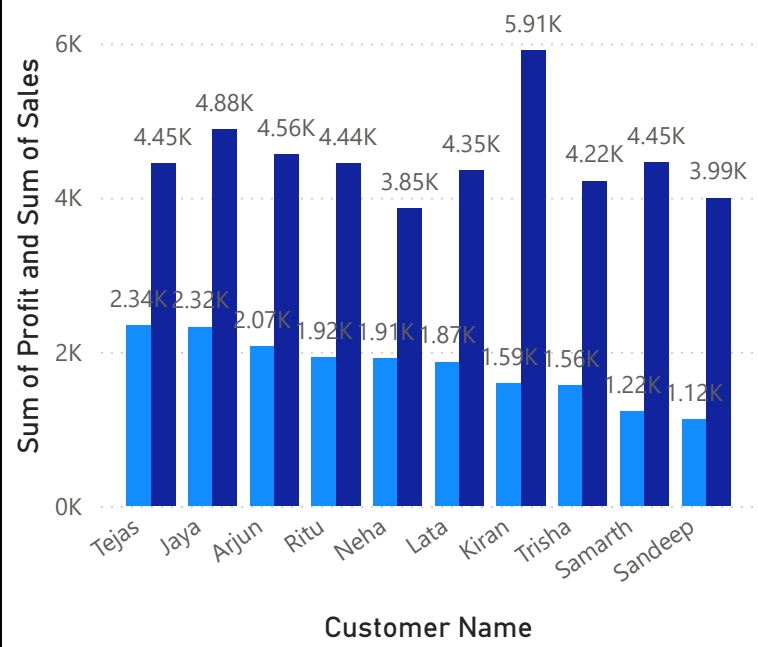
February

March

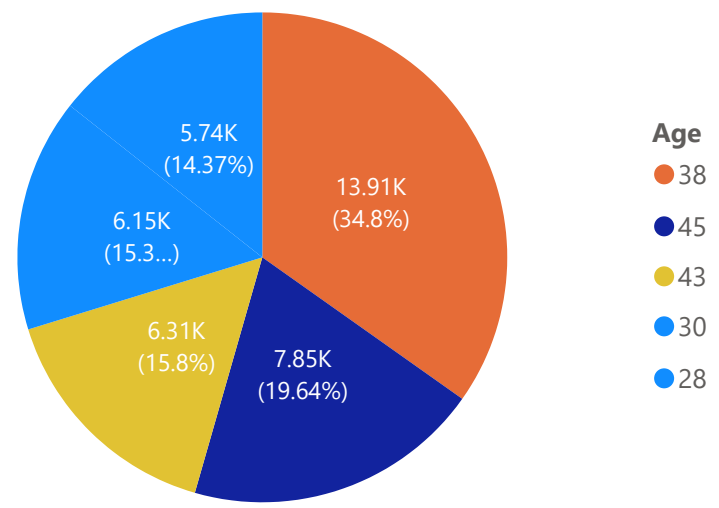
April

Sum of Profit and Sum of Sales by Customer Name

Sum of Profit Sum of Sales

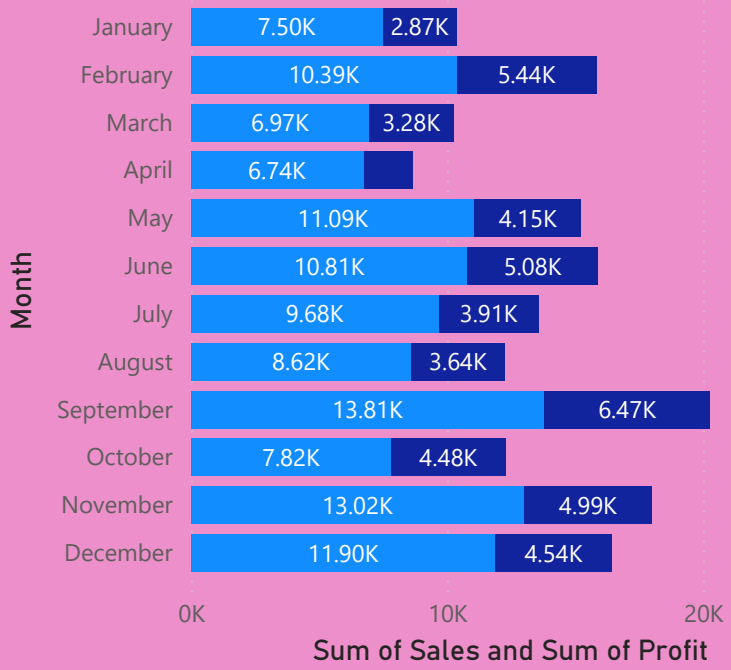


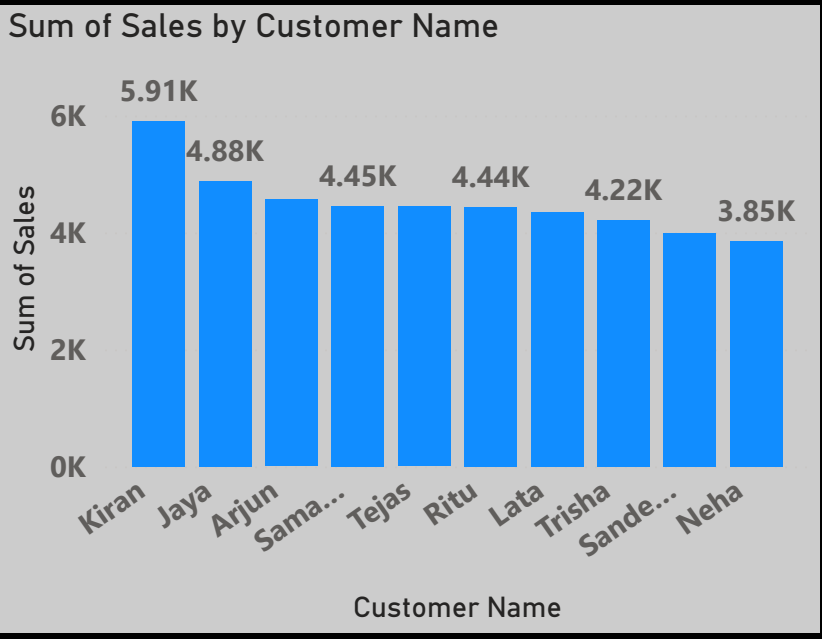
Sum of Sales by Age



Sum of Sales and Sum of Profit by Month

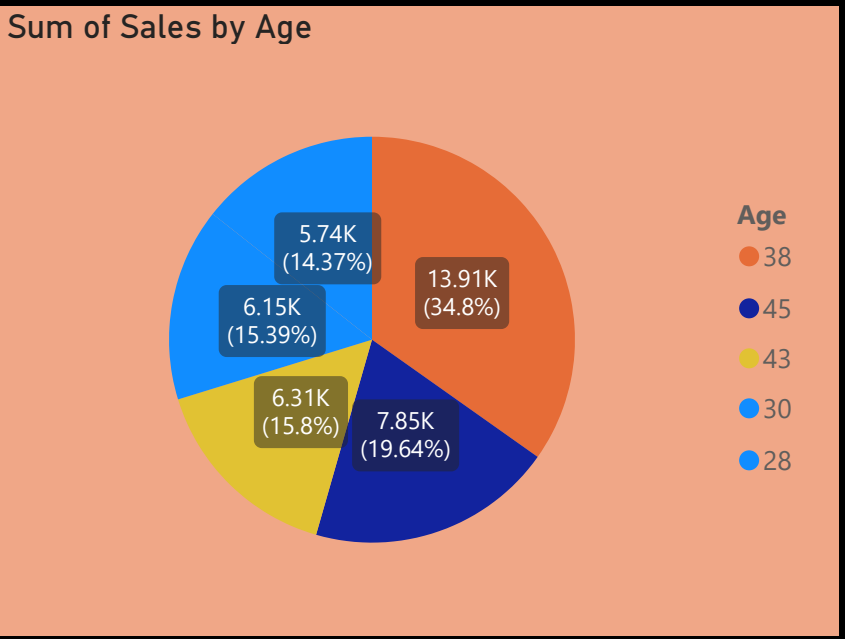
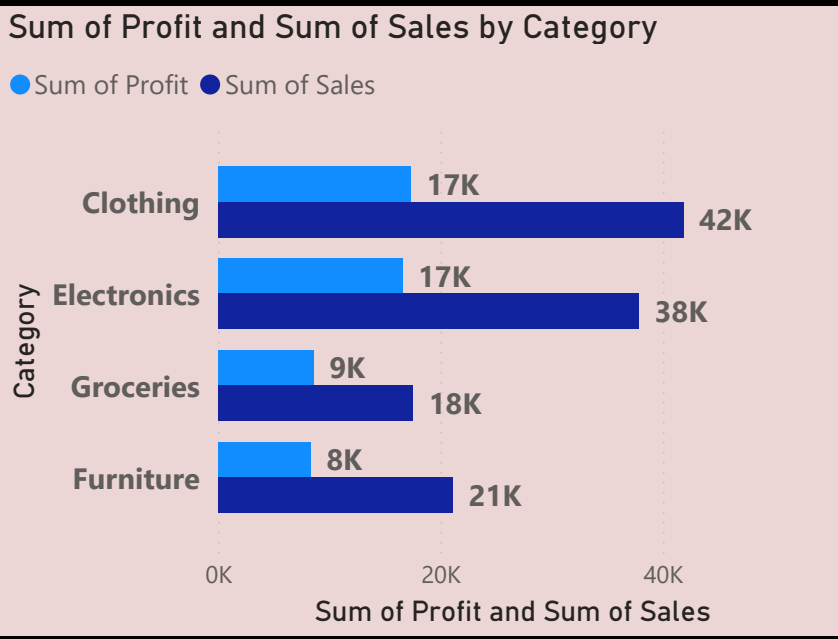
Sum of Sales Sum of Profit





Product Name	Stock Level	Sum of Sales	Sum of Quantity
Product_1	50	1,654.23	13
Product_10	73	1,895.40	30
Product_11	68	1,968.39	20
Product_12	29	3,519.22	22
Product_13	16	1,747.24	15
Product_14	79	3,035.54	28
Product_15	13	2,333.84	19
Product_16	9	1,029.73	7
Product_17	56	3,970.77	35
Product_18	15	1,669.98	15
Product_19	3	1,732.45	26
Product_2	88	2,228.73	17
Total		1,18,339.45	1000

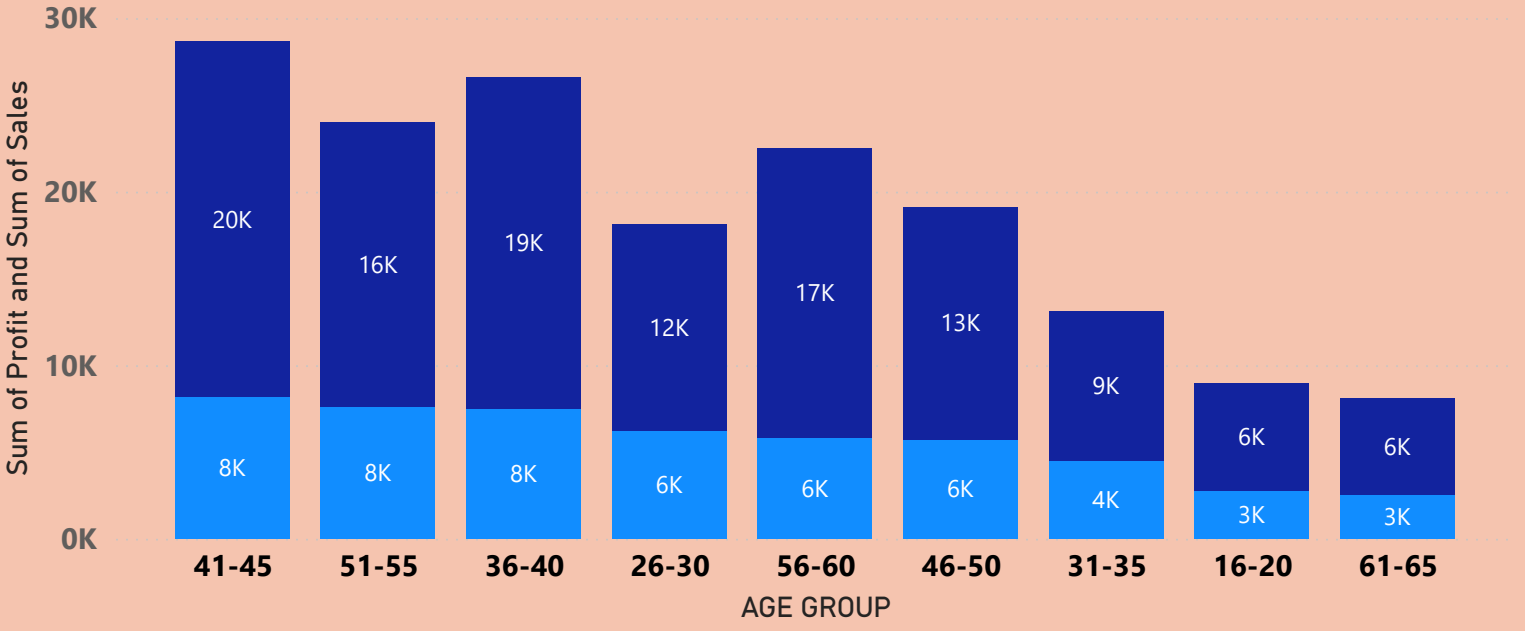
Region	Clothing	Electronics	Furniture	Groceries	Total
East	6,492.64	3,100.96	1,180.52	2,838.50	13,612.62
North	3,844.36	4,689.63	2,966.09	3,125.97	14,626.05
South	2,967.69	4,542.61	2,444.17	1,864.88	11,819.35
West	4,012.40	4,227.02	1,718.94	756.25	10,714.61
Total	17,317.09	16,560.22	8,309.72	8,585.60	50,772.63



Map and filled map visuals aren't enabled for your org.  
Contact your tenant admin to fix this. [See details](#)

Sum of Profit and Sum of Sales by AGE GROUP

Sum of Profit Sum of Sales



AGE GROUP, Sales

- 16-20
- 26-30
- 31-35
- 36-40
- 41-45
- 46-50
- 51-55
- 56-60
- 61-65