



BANKING DASHBOARD

LOAN DEPOSIT

DEPOSIT ANALYSIS

SUMMARY

Joining Year

2013

2018

2019

2020

2021

Gender

Female

Male

Total Clients

3000

Total Loan

4.38bn

Total Deposit

3.77bn

Checking Accounts

963.28M

Savings Accounts

698.73M

Business Lending

2.60bn

HOME

LOAN ANALYSIS

DEPOSIT ANALYSIS

SUMMARY



BANKING DASHBOARD

LOAN ANALYSIS

DEPOSIT ANALYSIS

SUMMARY

Joining Year

2013

2018

2019

2020

2021

Gender

Female

Male

Total Clients

3000



Total Loan

4.38bn



Total Deposit

3.77bn



Checking Accounts

963.28M



Savings Accounts

698.73M



Business Lending

2.60bn



Banking Relationship

Banking Relationship

Commercial

Institutional

Private Bank

Retail

Gender

GenderId

Female

Male

Institution Advisor

All

Total Loan

4.38bn

Bank Loan

1.77bn


Business Lending

2.60bn

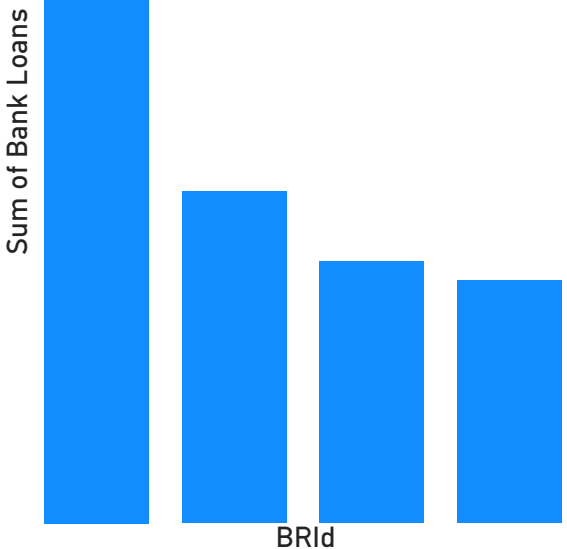
CC Balance

9.53M

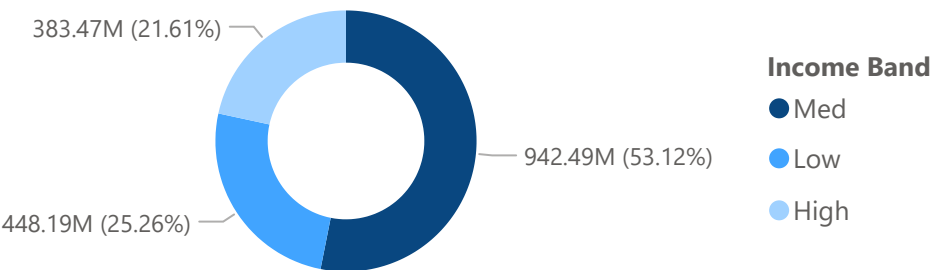
Bank Loan by BR



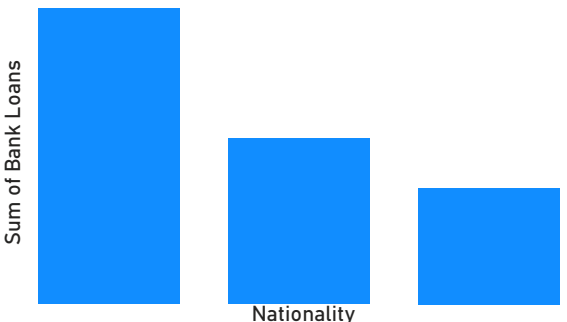
Bank Loan by Occupation



Bank Loan by Income Band



Bank Loan by Nationality



Banking Relationship

Banking Relationship

Commercial

Institutional

Private Bank

Retail

Gender

GenderId

Female

Male

Institution Advisor

All

Total Deposit

3.77bn

Bank Deposit

2.01bn

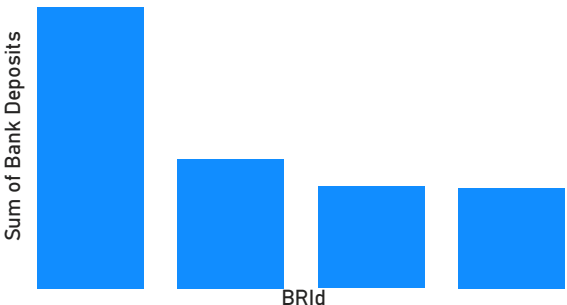
Saving Account Amt

698.7...

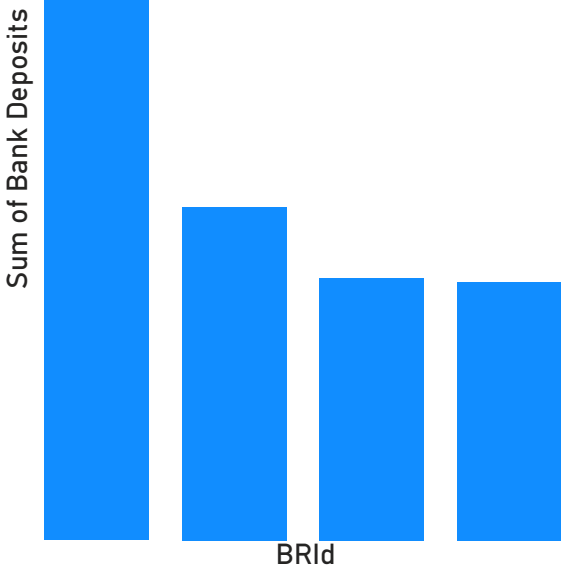
Checking Account Amt

963.2...

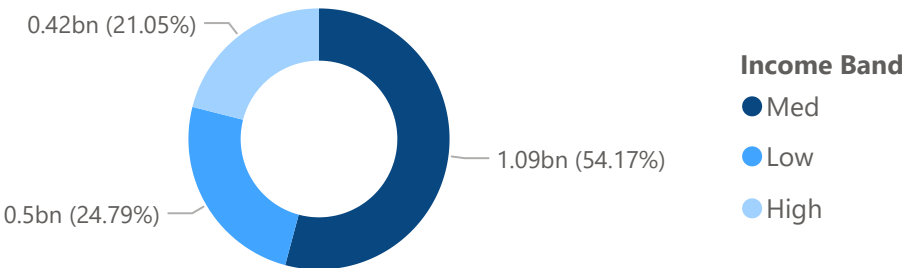
Bank Deposit by BR



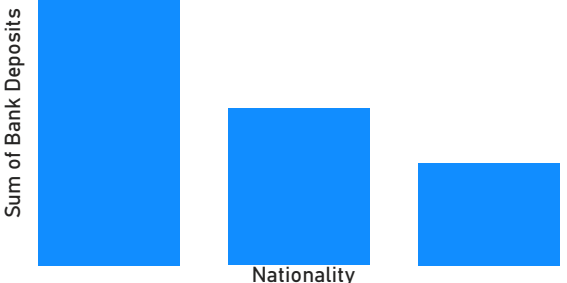
Bank Deposit by Occupation



Bank Deposit by Income Band




Bank Deposit by Nationality



Build visuals with your data

Select or drag fields from the **Data** pane onto the report canvas.





Ask a question about your data



Try one of these to get started

top BR ids by total loan

top occupations by total
loan

top nationalities by total
loan

what is the total deposit
by BR id

top banking contacts by
total loan

what is the total loan by
income band

Show all suggestions