

BANK LOAN REPORT | SUMMARY



Summary

OverView

Details

State

All

Grade

All

Purpose

All

Total Loan Application

38.6K

MTD

4.3K

MoM

6.9%

Total Funded Amount

\$435.8M

MTD

\$54.0M

MoM

13.0%

Total Amount Received

\$473.1M

MTD

\$58.1M

MoM

15.8%

Average Interest Rate

12.0%

MTD

12.4%

MoM

3.5%

Avg DTi

13.3%

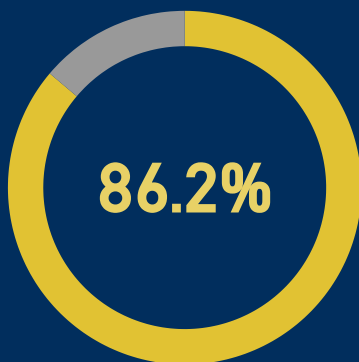
MTD

13.7%

MoM

2.7%

Good Loan Issued



Good Loan Application

33.2K

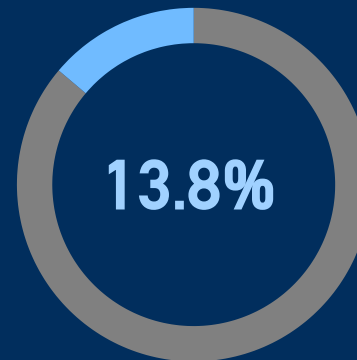
Good Loan Funded Amount

\$370.2M

Good Loan Received Amount

\$435.8M

Bad Loan Issued



Bad Loan Application

5.3K

Bad Loan Funded Amount

\$65.5M

Bad Loan Received Amount

\$37.3M

Loan Status

Loan Status	Total Loan Application	Total Funded Amount	Total Amount Received	MTD Funded Amount	MTD Total Amount Recieved	Avg Interest Rate	Avg DTI
Charged Off	5333	\$6,55,32,225	\$3,72,84,763	\$87,32,775	\$53,24,211	13.88%	14.00%
Current	1098	\$1,88,66,500	\$2,41,99,914	\$39,46,625	\$49,34,318	15.10%	14.72%
Fully Paid	32145	\$35,13,58,350	\$41,15,86,256	\$4,13,02,025	\$4,78,15,851	11.64%	13.17%
Grand Total	38576	\$43,57,57,075	\$47,30,70,933	\$5,39,81,425	\$5,80,74,380	12.05%	13.33%

BANK LOAN REPORT | OVERVIEW



Summary

OverView

Details

Select Measure

Total Loan Aplica... ▾

State

All ▾

Grade

All ▾

Good v Bad Loan

All ▾

Total Loan Application

38.6K

MTD

4.3K

MoM

6.9%

Total Funded Amount

\$435.8M

MTD

\$54.0M

MoM

13.0%

Total Amount Received

\$473.1M

MTD

\$58.1M

MoM

15.8%

Average Interest Rate

12.0%

MTD

12.4%

MoM

3.5%

Avg DTi

13.3%

MTD

13.7%

MoM

2.7%

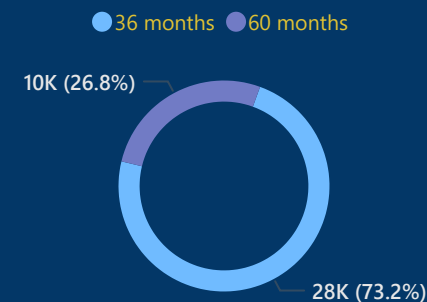
Total Loan Application by Month



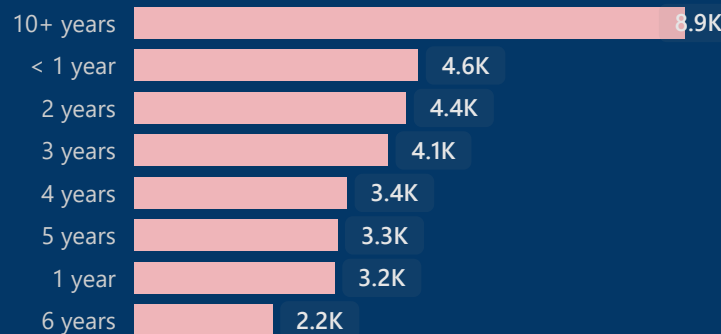
State



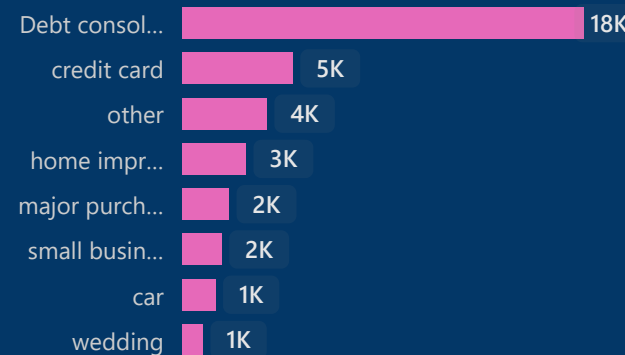
Total Loan Application by Term



Total Loan Application by Employee Length



Total Loan Application by purpose



Total Loan Application by home_ownership



BANK LOAN REPORT | DETAILS



Summary

OverView

Details

State

All



Grade

All



Good v Bad Loan

All



Total Loan Application

38.6K

MTD

4.3K

MoM

6.9%

Total Funded Amount

\$435.8M

MTD

\$54.0M

MoM

13.0%

Total Amount Received

\$473.1M

MTD

\$58.1M

MoM

15.8%

Average Interest Rate

12.0%

MTD

12.4%

MoM

3.5%

Avg DTi

13.3%

MTD

13.7%

MoM

2.7%

id	Purpose	Home Ownership	Grade	Sub Grade	Issue Date	Total Funded Amount	Sum of int_rate	Sum of installment	Total Amount Received
54734	Debt consolidation	RENT	B	B4	09 August 2021	\$25,000	0.12	829.10	\$29,330
55742	credit card	RENT	B	B5	08 May 2021	\$7,000	0.11	228.22	\$8,216
57245	Debt consolidation	OWN	C	C2	10 March 2021	\$1,200	0.13	40.50	\$1,458
57416	Debt consolidation	RENT	C	C3	09 November 2021	\$10,800	0.14	366.86	\$13,208
58915	Debt consolidation	RENT	B	B3	08 April 2021	\$7,500	0.10	162.34	\$5,844
59006	credit card	MORTGAGE	C	C5	09 September 2021	\$3,000	0.14	102.92	\$3,705
61390	credit card	MORTGAGE	A	A5	10 February 2021	\$4,000	0.08	125.13	\$4,452
61419	Debt consolidation	RENT	D	D2	10 February 2021	\$5,600	0.15	194.02	\$6,475
62102	Debt consolidation	RENT	B	B1	10 April 2021	\$3,200	0.10	103.08	\$3,414
65426	car	MORTGAGE	B	B1	09 August 2021	\$4,000	0.11	131.22	\$2,755
65640	home improvement	MORTGAGE	C	C2	08 May 2021	\$5,000	0.11	87.19	\$3,154
66431	Debt consolidation	RENT	B	B5	09 February 2021	\$2,525	0.12	84.12	\$3,028
66749	Debt consolidation	MORTGAGE	C	C4	08 December 2021	\$10,625	0.13	360.43	\$12,975
66943	Debt consolidation	RENT	B	B4	10 August 2021	\$2,800	0.11	61.57	\$3,144
66964	Debt consolidation	MORTGAGE	D	D3	08 June 2021	\$7,500	0.13	253.58	\$9,129
Total						\$43,57,57,075	4,647.96	1,26,09,065.75	\$47,30,70,933