



OLA



Overall



Vehicle
Type



Revenue



Cancellation










Ratings

Driver Ratings

 Prime Sedan	 Prime SUV	 Prime Plus	 Mini	 Auto	 Bike	 E-Bike
54.80	72.70	65.00	42.20	52.10	39.00	38.30

Customers Ratings

 Prime Sedan	 Prime SUV	 Prime Plus	 Mini	 Auto	 Bike	 E-Bike
53.70	71.20	63.00	42.00	55.70	90.00	39.80



Overall



Vehicle
Type



Revenue



Cancellati
on



Ratings

DATE

All

TotalBookings

80K

Succeeded Bookings

56K

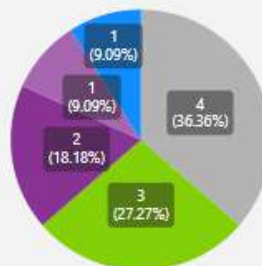
Canceled Bookings

38

Cancellation Rate

2603%

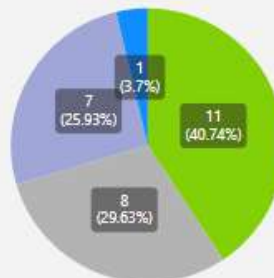
CANCELED RIDE BY CUSTOMERS



Canceled_Rides_by_Customer

- Driver asked to cancel
- Driver is not moving toward...
- Change of plans
- AC is Not working
- Wrong Address

CANCELED RIDE BY DRIVERS



Canceled_Rides_by_Driver

- Personal & Car related issue
- Customer was coughing/sick
- Customer related issue
- More than permitted people

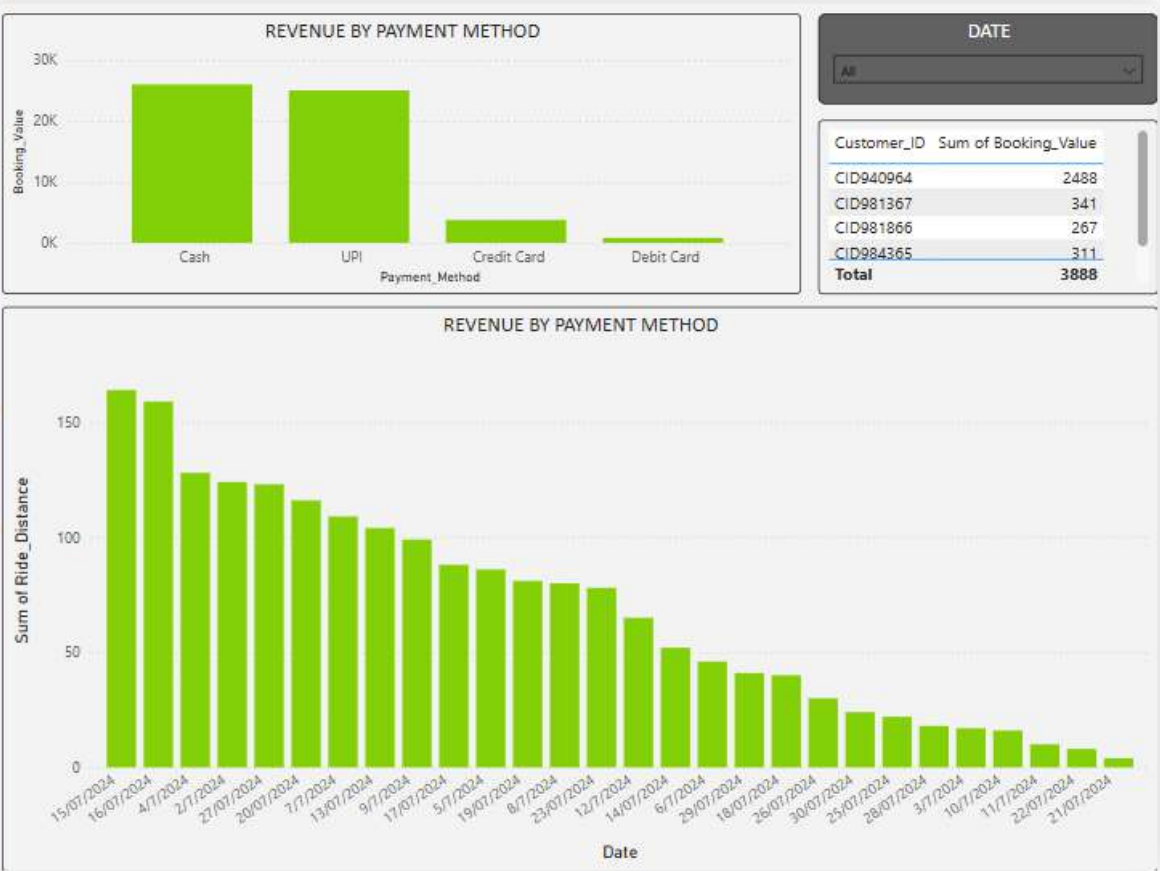
Overall

Vehicle Type

Revenue

Cancellation

Ratings



Overall

Vehicle Type

Revenue

Cancellation

Ratings

DATE
All

Vehicle Type	Total Booking Value	Success Booking Value	Avg. Distance Travelled	Total Distance Travelled
Prime Sedan	10K	8352	22.07	309
Prime SUV	11K	18K	19.39	349
Prime Plus	18K	11K	22.19	355
Mini	11K	5375	21.18	233
Auto	12K	17K	9.00	126
Bike	17K	4267	27.30	273
E-Bike	23K	8469	28.70	287



Overall



Vehicle
Type



Revenue



Cancellati
on



Ratings

DATE

- ☐ 1/7/2024
☐ 10/7/2024

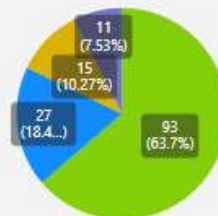
TOTAL BOOKINGS

146

TOTAL BOOKING VALUE

56K

BOOKING STATUS BREAKDOWN



Booking_Status

- Success
- Canceled by Driver
- Driver Not Found
- Canceled by Cust...

RIDE VOLUME OVERTIME

