


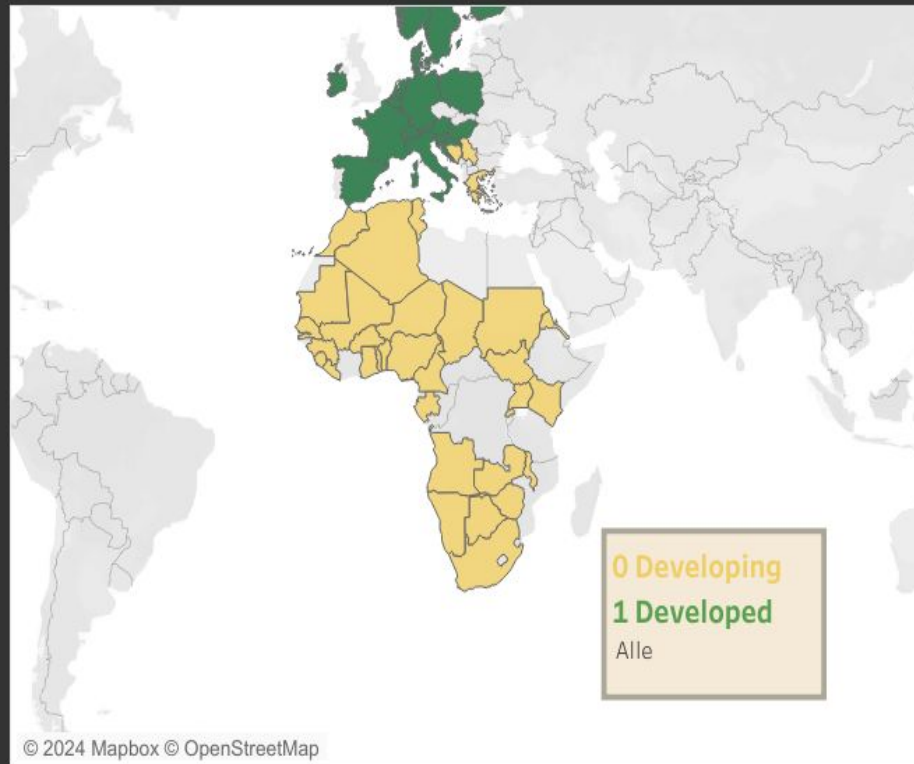
LIFE EXPECTANCY

EUROPE - AFRICA



COMPARISON LIFE EXPECTANCY EUROPE AND AFRICA

COUNTRIES AND DEVELOPMENT STATUS

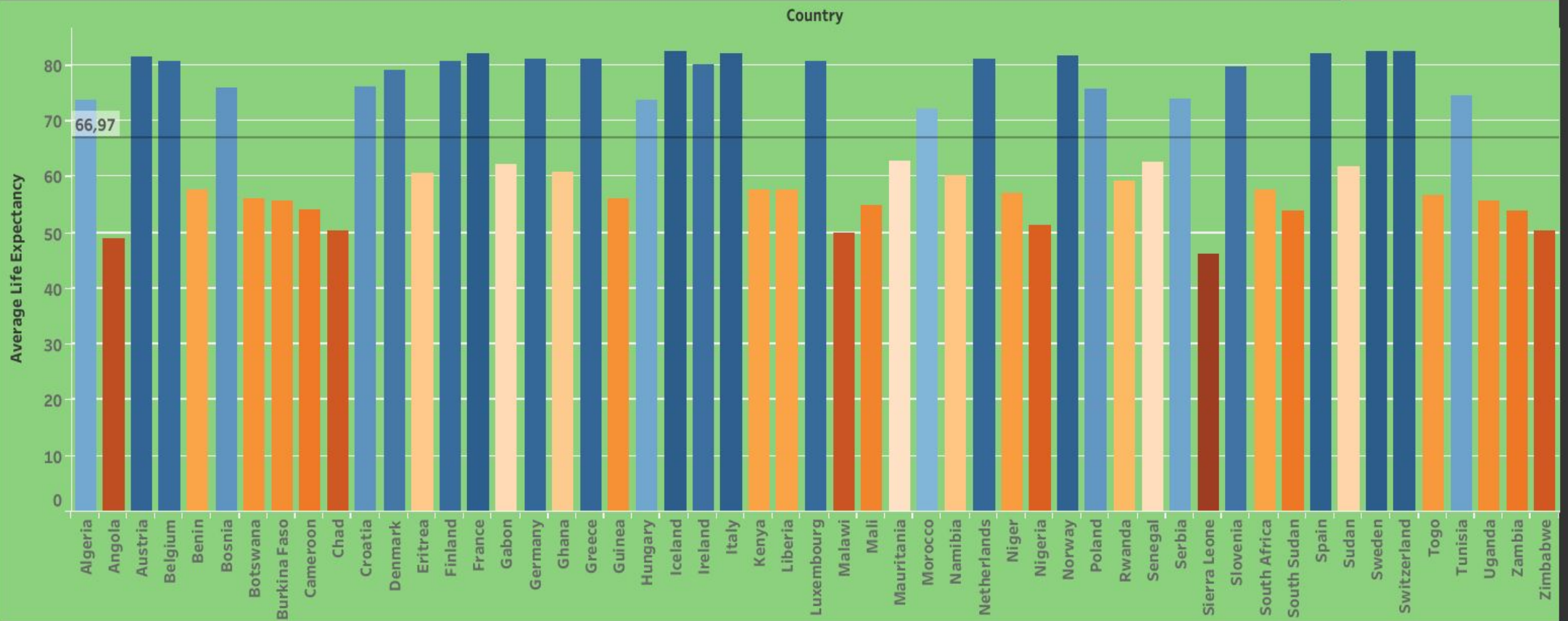


POPULATION

Country	
Algeria	39.871.528
Angola	24.218.565
Austria	8.633.169
Belgium	11.274.196
Benin	9.199.259
Bosnia	3.781.287
Botswana	2.168.573
Burkina Faso	17.585.977
Cameroon	22.834.522
Chad	13.569.438
Croatia	4.417.781
Denmark	5.683.483
Eritrea	4.232.636
Finland	5.479.531
France	66.331.957
Gabon	1.875.713

ALL COUNTRIES AND AVERAGE LIFE EXPECTANCY

COUNTRY
Alle

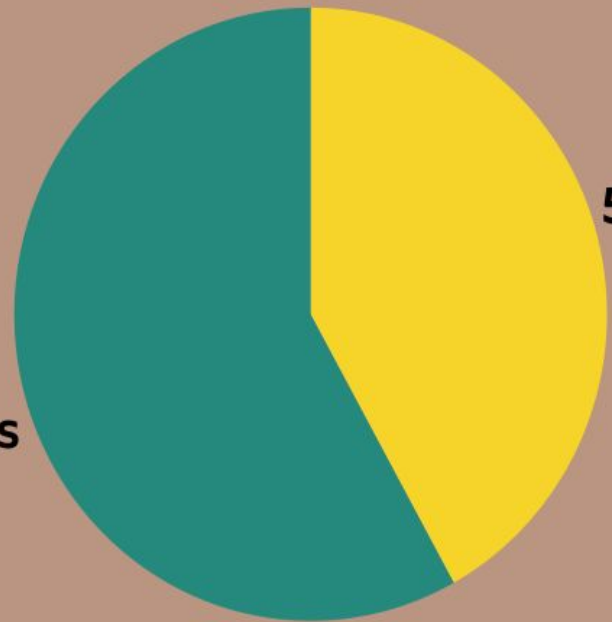


DIFFERENCE AVERAGE LIFE EXPECTANCY EUROPE - AFRICA

Europe - Africa

AFRICA %
EUROPA %

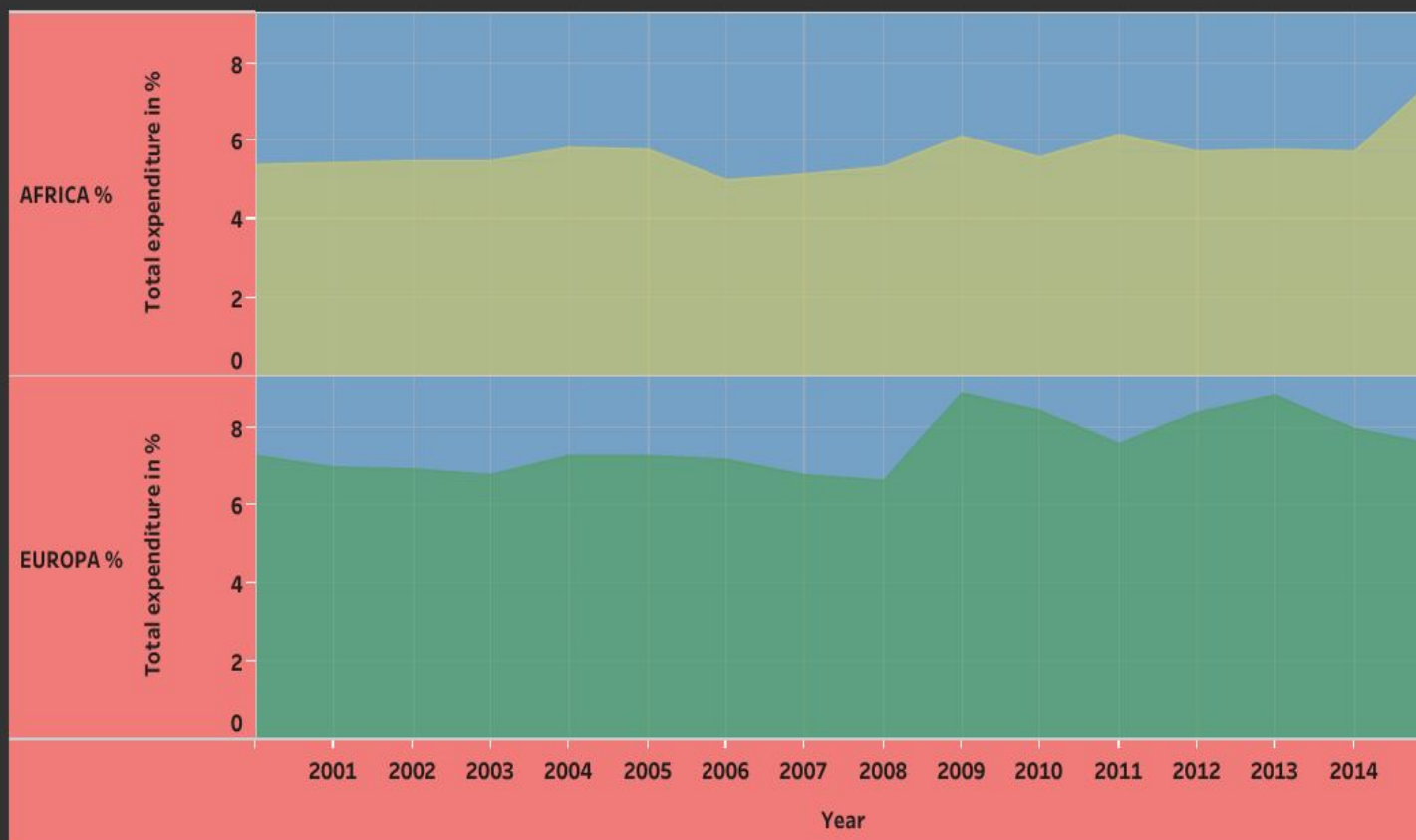
79,88 years



57,81 years

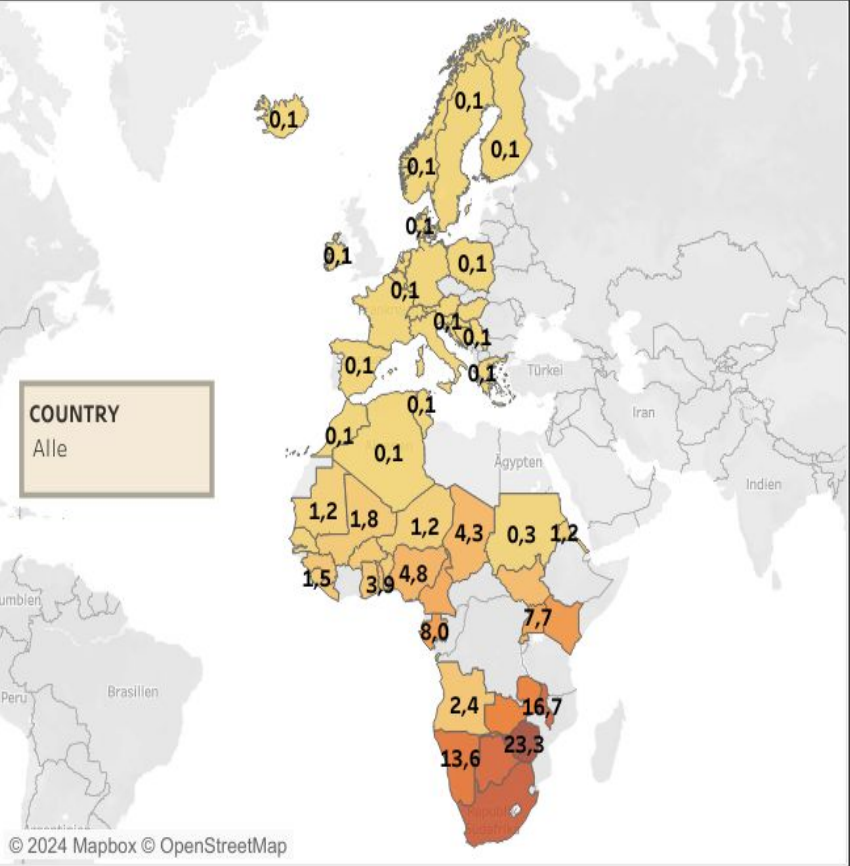


MEDICAL HEALTH EXPENSES TO TOTAL GOVERNMENT EXPENSES IN %

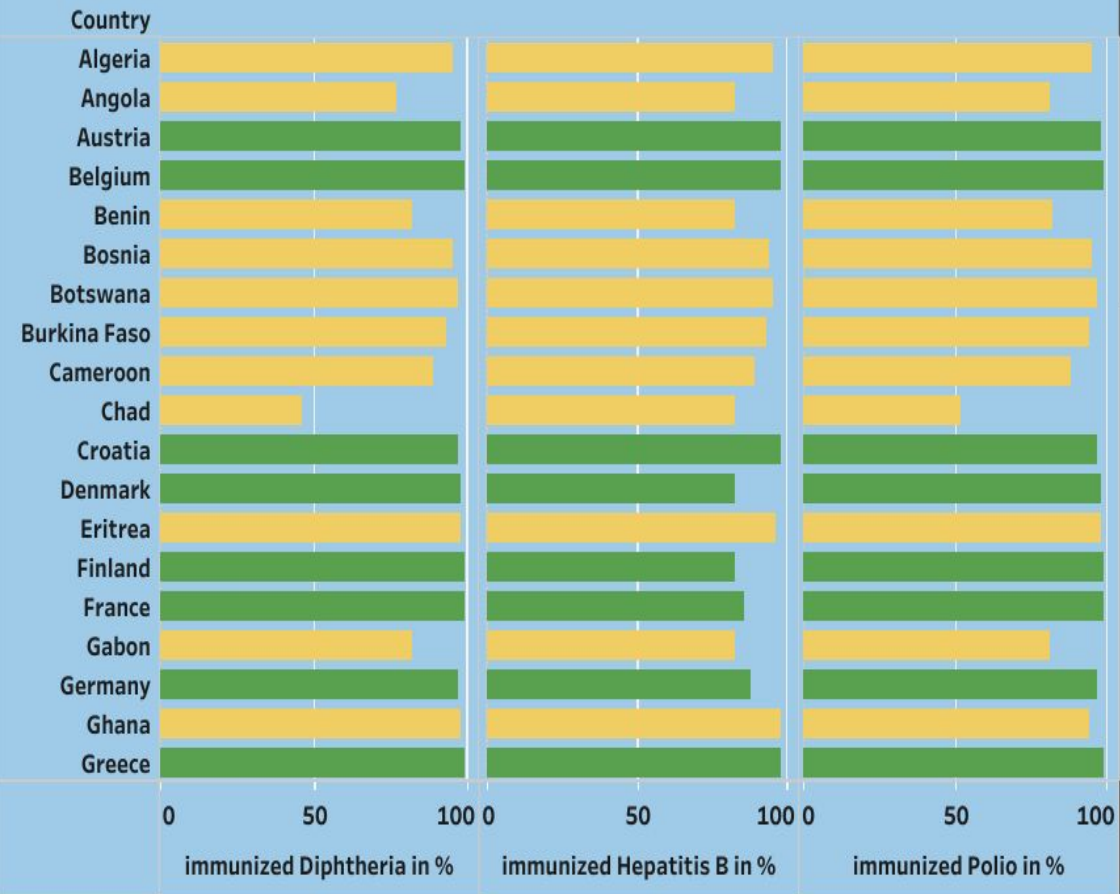


	EUROPA %	AFRICA %
2000	7,3	5,4
2001	7,0	5,4
2002	6,9	5,5
2003	6,8	5,5
2004	7,3	5,8
2005	7,3	5,8
2006	7,1	5,0
2007	6,7	5,2
2008	6,6	5,3
2009	8,9	6,1
2010	8,4	5,6
2011	7,5	6,2
2012	8,4	5,7
2013	8,8	5,8
2014	8,0	5,7
2015	7,5	7,5

NUMBER OF DEATHS HIV OF THE LAST 4-YEAR- OLDS PER 1000 PEOPLE FROM 2000 TO 2015

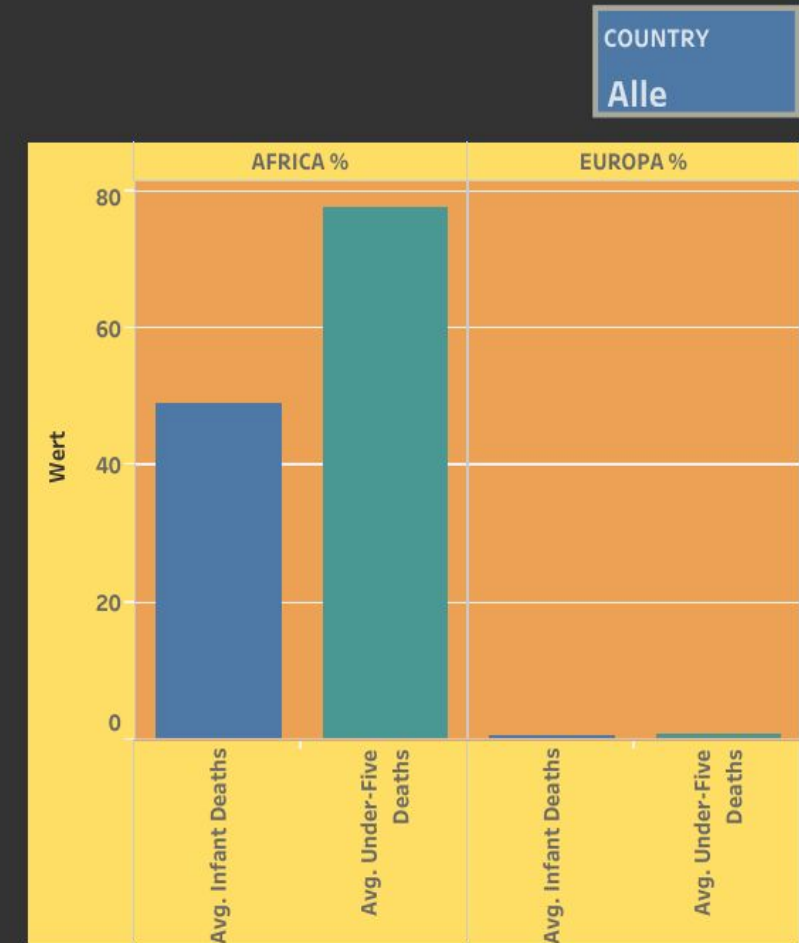


PERCENTAGE OF ONE YEAR OLDS IMMUNIZED 2000-2015



AVERAGE NUMBER OF INFANT DEATHS AND UNDER 5-YEARS OLD DEATHS PER 1000 PEOPLE FROM 2000 TO 2015

Country	Avg. Infant Deaths	Avg. Under-Five Deaths
Nigeria	535,7	852,1
Uganda	89,7	138,9
Angola	83,8	132,6
Kenya	65,9	98,6
Sudan	64,6	96,6
Niger	52,8	105,7
Mali	55,9	96,5
Cameroon	54,9	86,2
Burkina Faso	44,8	79,9
Chad	44,9	78,1
South Africa	48,7	69,8
Ghana	40,3	59,8
Malawi	37,1	58,8
Zambia	33,4	52,4
Guinea	30,8	48,4
South Sudan	27,8	43,3



AVERAGE LITERS OF ALCOHOL CONSUMPTION

Alcohol
1,1 12,2

COUNTRY
Mehrere Werte

12,2 liters
France

11,5 liters
Germany

8,4 liters
Italy

5,9 liters
Rwanda

12,1 liters
Austria

10,0 liters
Spain

2,0 liters
Sudan

1,8 liters
Ghana

1,1
liters

NUMBER OF AVERAGE SCHOOLING YEARS

COUNTRY

Alle

