

Server Side Technologies – SE4

Manuel Escrig Ventura (A00180182)

GRAILS WEB APPLICTION (WEB STORE)

November 11

manuelescrig@gmail.com

Table of Contents

1. Introduction	3
2. Screen shots	5
3. Overview	12
4. Assumptions creating the web application	13

Table of Figures

Figure 1 - List of domain classes	3
Figure 2 - List of domain controllers	3
Figure 3 - List of the views	4
Figure 4 - Controller: Main	5
Figure 5 - Controller: User - Action: Login	5
Figure 6 - Controller: User - Action: Register	6
Figure 7 - Controller: User - Action: Register	6
Figure 8 - Controller: Category - Action: Create	7
Figure 9 - Controller: Category - Action: List	7
Figure 10 - Category: Controller - Action: Show	8
Figure 11 - Category: Controller - Action: Edit	8
Figure 12 - Controller: Product - Action: Create	9
Figure 13 - Controller: Product - Action: List	9
Figure 14 - Controller: Product - Action: Showl	0
Figure 15 - Controller: Product - Action: Editl	0
Figure 16 - Controller: Bag - Action: Showl	1
Figure 17 - Controller: Main – Action: Index (admin)l	1

1. Introduction

The goal of this assignment is to develop a web application using Grails. We expect to have 3-5 domain classes in the application including test cases for your domain classes.

In this case I have developed a Web Store, I choose a this application because I have in mind to finish this application with more classes and controllers and uploaded to a web server so it can be online and it can be something useful.

To develop this project I have been using STS (SpringSource Tool Suite) for Mac OSX and the version of grails is 1.3.7.

List of domain classes:

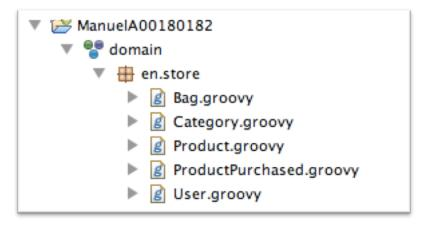


Figure 1 - List of domain classes

List of domain controllers:

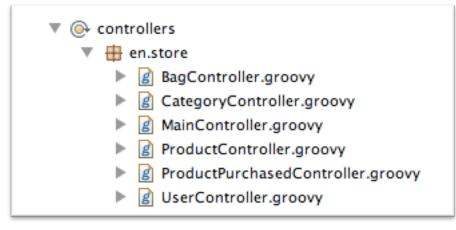


Figure 2 - List of domain controllers

List of views:

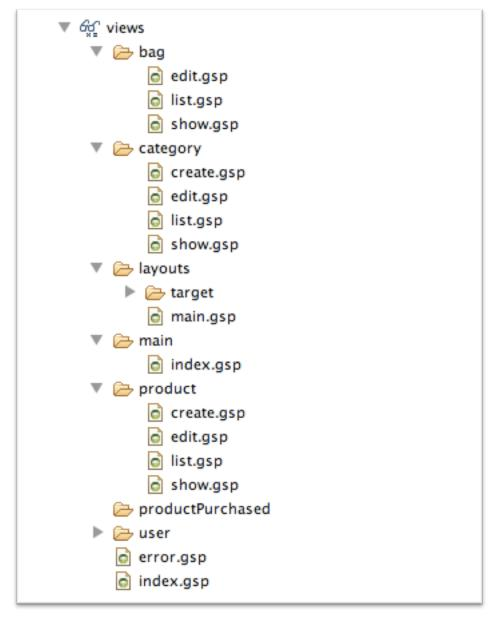


Figure 3 - List of the views

2. Screen shots.

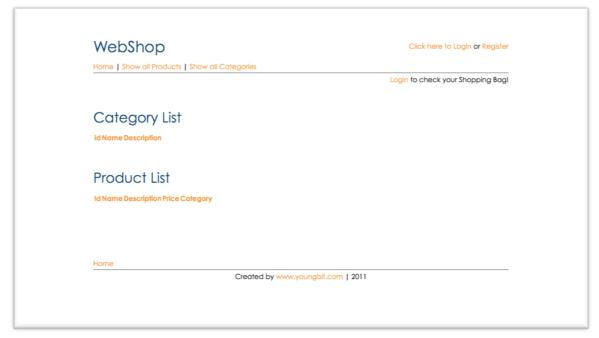


Figure 4 - Controller: Main

WebShop		Click here to Login or Regist
Home Show all Produ	ucts Show all Categories	
		Login to check your Shopping Bag
	Login	
	Please login with your username and password.	
	Don't have an account? Sign up now!	
	Username	
	Password	
	Login	
Home		
	Created by www.youngbit.com 2011	

Figure 5 - Controller: User - Action: Login

WebSho	þ		Click here to Login	or Register
Home Show all P	roducts Show all Categories			
		L	ogin to check your Shop	ping Bag!
Use	r Registration			
Com	plete the form below to create an	account!		
	Username			
	Password			
	Confirm Password			
	First Name			
	Last Name			
		Create Account		

Figure 6 - Controller: User - Action: Register

WebSł	nop			Click here to Logi	n <mark>or</mark> Register
Home Show	v all Products Show all Categ	jories			
			Lo	ogin to check your Sh	opping Bag!
	User Registration				
	Complete the form below to a	create an account!			
	Username	admin			
	Password	•••••			
	Confirm Password	•••••			
	First Name	Manuel			
	Last Name	Escrig			
			Create Account		
Home			unabit.com 2011		

Figure 7 - Controller: User - Action: Register

WebSho	p		Manuel Escr	ig Logout
Home Show all	Products Show all Categ	gories Create Product Create Category		
			My Sh	opping Bag
Cr	eate Category			
Cor	mplete the form below to	create a new Category!		
		Category 1		
	Description	Descripction Category 1		
	User	admin 🗾		
		Create Category		
Home				
	C	Created by www.youngbit.com 2011		

Figure 8 - Controller: Category - Action: Create

WebShop	Manuel Escrig Logout
Home Show all Products Show all Categories Create Product Cr	eate Category
	My Shopping Bag
Category List	
Id Name Description	
1 Category 1 Descripction Category 1	
2 Category 2 Descripction Category 2	
3 Category 3 Descripction Category 3	
Home	
Created by www.youngbit.co	om 2011

Figure 9 - Controller: Category - Action: List

WebShop	Paco Garcia Logout
Home Show all Products Show all Categories	
	My Shopping Bag
Products in Category 1	
Descripction Category 1	
Created by: admin Date Created: 2011-11-21 10:39:34.532 Last Updated: 2011-11-21 10:39:34.532	
Id Name Description Price Category	
1 Product 1 Description Product 1 33.99 Category 1	
2 Product 2 Description Product 222.5 Category 1 3 Product 3 Description Product 30.99 Category 1	
3 Ploduct 3 Description Ploduct 30,39 Category 1	
Home	
Created by www.youngbit.com 2011	

Figure 10 - Category: Controller - Action: Show

WebS	hop			Manuel Esc	rig Logou
Home Show	w all Products Show all Categ	ories Create Product Cre	eate Category		
				My Sł	nopping Bag
	Description		1		
Home					

Figure 11 - Category: Controller - Action: Edit

WebShop		Manuel Escrig L	LOGOUI
Home Show all Products Show all Categ	ories <u>Create Product</u> Create Category		
		My Shoppir	ng Bag
Create Product			
Complete the form below to a	create a product!		
Name			
Description			
Price			
Stock			
Category	Category 1 z		
User	admin <u>-</u>		
	Create Product		

Figure 12 - Controller: Product - Action: Create

WebShop	Manuel Escrig Logout
Home Show all Products Show all Categories Create Product Create	Category
	My Shopping Bag
Product List	
Id Name Description Category User	
1 Product 1 Description Product 1 Category 1 admin	
2 Product 2 Description Product 2 Category 1 admin	
3 Product 3 Description Product 3 Cat2 admin	
line and the second	
Home Created by www.youngbit.com	2011

Figure 13 - Controller: Product - Action: List

WebShop	Manuel Escrig	Logout
lome Show all Products Show all Cate	gories Create Product Create Category	
	My Shop	ping Bag
Product		
Product 1		
Description	Description Product 1	
Price	33.99 Euros	
Stock	5	
Category	Category 1	
User	admin	
Created	2011-11-21 10:40:33.648	
Edit Delete		
	Click here to buy this product!	

Figure 14 - Controller: Product - Action: Show

Home Show all Products Show all Categories Create Product Create Category My Shopping Edit Product Complete the form below to update a product! Id 1 Name Product 1
Edit Product Complete the form below to update a product! Id 1 Name Product 1
Complete the form below to update a product! Id 1 Name Product 1
Complete the form below to update a product! Id I Name Product 1
ld 1 Name Product 1
Name Product 1
Name Product 1
Description Description Product 1
Price 0.99
Stock 3
Cotegories Category 1 -
User admin -
Update

Figure 15 - Controller: Product - Action: Edit

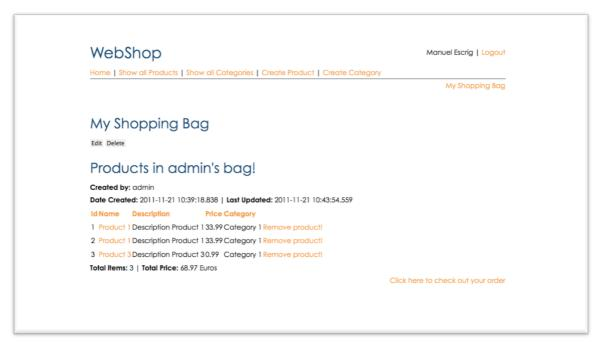


Figure 16 - Controller: Bag - Action: Show

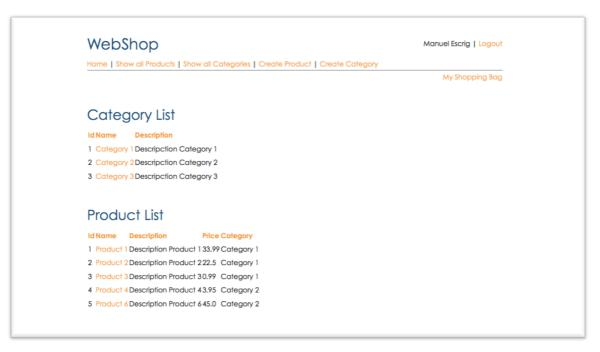


Figure 17 - Controller: Main – Action: Index (admin)

3. Overview.

The application has 5 domain classes:

- **User:** Used to store all the information about the users and the admin, the user that has as a username "admin" has all the control of the application and will be able to create new categories and new products as well as edit them. The other users they just can buy products and see the items in the different categories
- **Product:** Has the information of the different items of the store, each product belong to one category and one user, and has different information such as name, description, price, stock...
- **Category:** Each category can have many products and is useful to see the different products of the store because you can list them throw different categories. It has a name and a description and belongs to one user.
- **ProductPurchased:** This domain class is useful when we click on "buy a product" because then we generate a new object related to the product that we want to buy, and related to the user (bag) who wants to buy it and it also stores the price (just in case it can changes) and the quantity. (I have the idea of implementing the option of when you buy one product it takes one from the stock)
- **Bag:** It has a list of the ProductPurschased that the user wants to buy, each bag belongs to one user and it store the number of products and the total of the price of the purchase.

4. Assumptions creating the web application.

I had different assumptions while I was developing this application, the main one has been the test cases, some of them I didn't have enough time to develop them well, I wanted to spend more time with the test cases but I couldn't.

Another assumption is that I would like to spend more time developing the application and I will create a new domain class called picture, because I think is important to have pictures of the products so that will be great.

Then I would like to integrate more information in those classes such us number of items that users has purchased and staff like that, so we can have statistics of the sells.

And finally spend time developing a better design of the website.