

1 This button redirect us to the "courses" mockup

2 This button redirect us to the "about" mockup

3 This button redirect us to the "contact" mockup

4 This button redirect us to the "register" mockup

5 This button redirect us to the "log in" mockup

6 This button redirect us to the "home" mockup



1 This button redirect us to the "manage user" mockup

2 This button logs the current user out and redirects to the "Home guest" mockup

AcademUA

http://www.academua.es

ACADEMUA Home Courses About Contact Active courses Log out hello user

Manage

Your user data

Name

Surname

Email

Username

Country

Birth date

Update

1

Delete

2

1 This button redirects to the "Change password" web page

2 This button lets to delete the use, but first, system needs a user confirmation

AcademUA

http://www.academua.es

ACADEMUA Home Courses About Contact Active courses Log out hello user

New user

Your user data

Name

Surname

Email

Username

Country

Birth date

Submit

1 This button creates a new user

AcademUA

← → ✕ 🏠 🔍

ACADEMUA Home Courses About Contact Active courses Log out hello user

Add category

Your user data

Name

1

1 This button creates a new category

[ACADEMUA](#)[Home](#)[Courses](#)[About](#)[Register](#)[Log in](#)[hello guest](#)

Instructors



Name

Main category

email



Name

Main category

email



Name

Main category

email



Name

Main category

email

AcademUA

http://www.academua.es

Q

ACADEMUA Home Courses About Contact Active courses Log out hello user

Manage

Your user data

Name

1

Email

1

Username

1

Change password

Current password

2

New password

2

Confirm password

2

Update

3

1 These textboxes will only display your user data.

2 These are just input text fields.

3 This button updates the password

AcademUA

← → ✕ 🏠 🔍

ACADEMUA Home Courses About Contact Active courses Log out hello user

Add course

Create a new

Title (max 20 chars)

Description

Youtube link

Price

Category

No image selected

Link one

Link two

.

1 The user will set the data in the boxes.

2 This button lets the user add a new category to the above ComboBox, showing an input box.

3 This button select an image to represent the course

4 This button create the course for the professor.

5 This button add the link in the box next to Youtube link into the list.

6 This button delete the link that the user has selected in the list.

AcademUA

← → ✕ 🏠 🔍

ACADEMUA Home Courses About Contact Register Log in hello guest

Log In

Username

Password

1

Not yet a member? [Register](#) 2

1 This button lets the user log in, redirecting to the "Home logged in" web page

1 This button redirects the user to the "Register" web page

AcademUA

← → × 🏠 🔍

ACADEMUA Home Courses About Contact Register Log in hello guest

Register

Enter your personal data

1

1

📅 1

1

1

Enter your user data

1

1

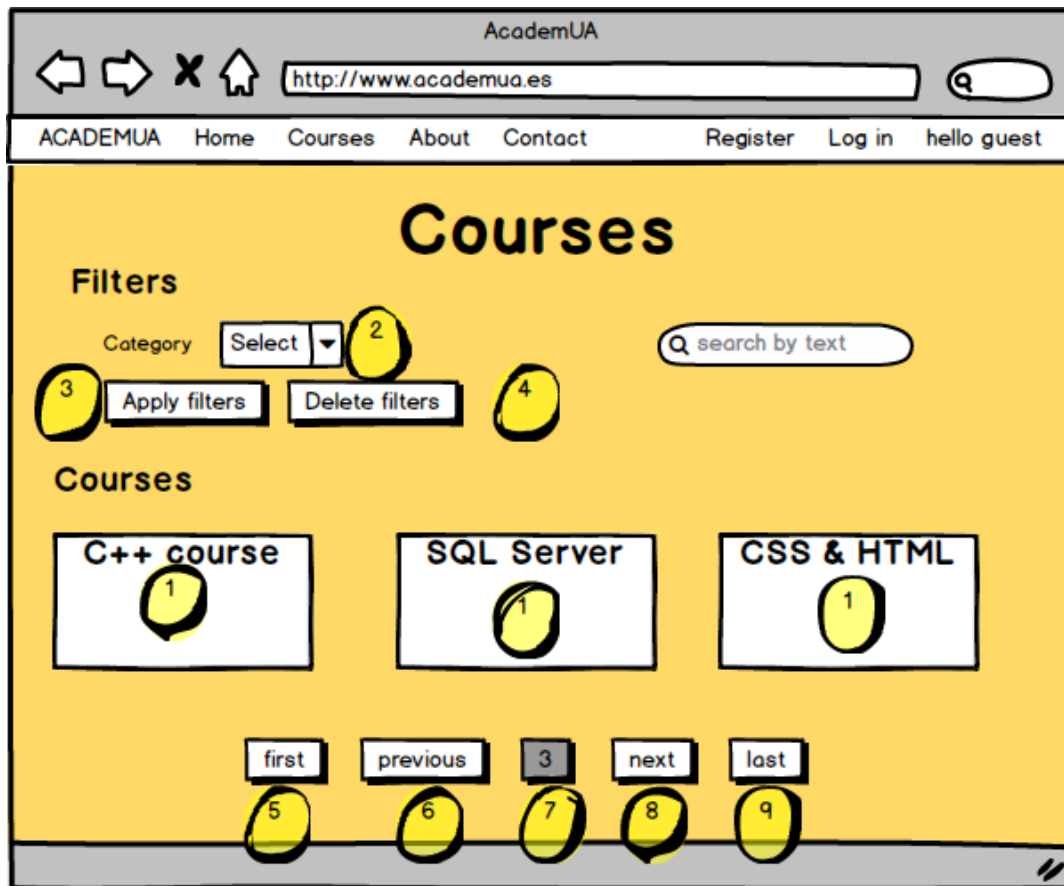
1

1 ▼

2

1 This button lets the user input the data needed for the registration

1 This button lets the user to register the account, and redirects the user to the "Home logged in" web page



1 This button redirect us to the "course details" mockup

2 This combo box deploys and shows all the course categories

3 This button apply the category filter

4 This combo box deploys and shows all the course categories

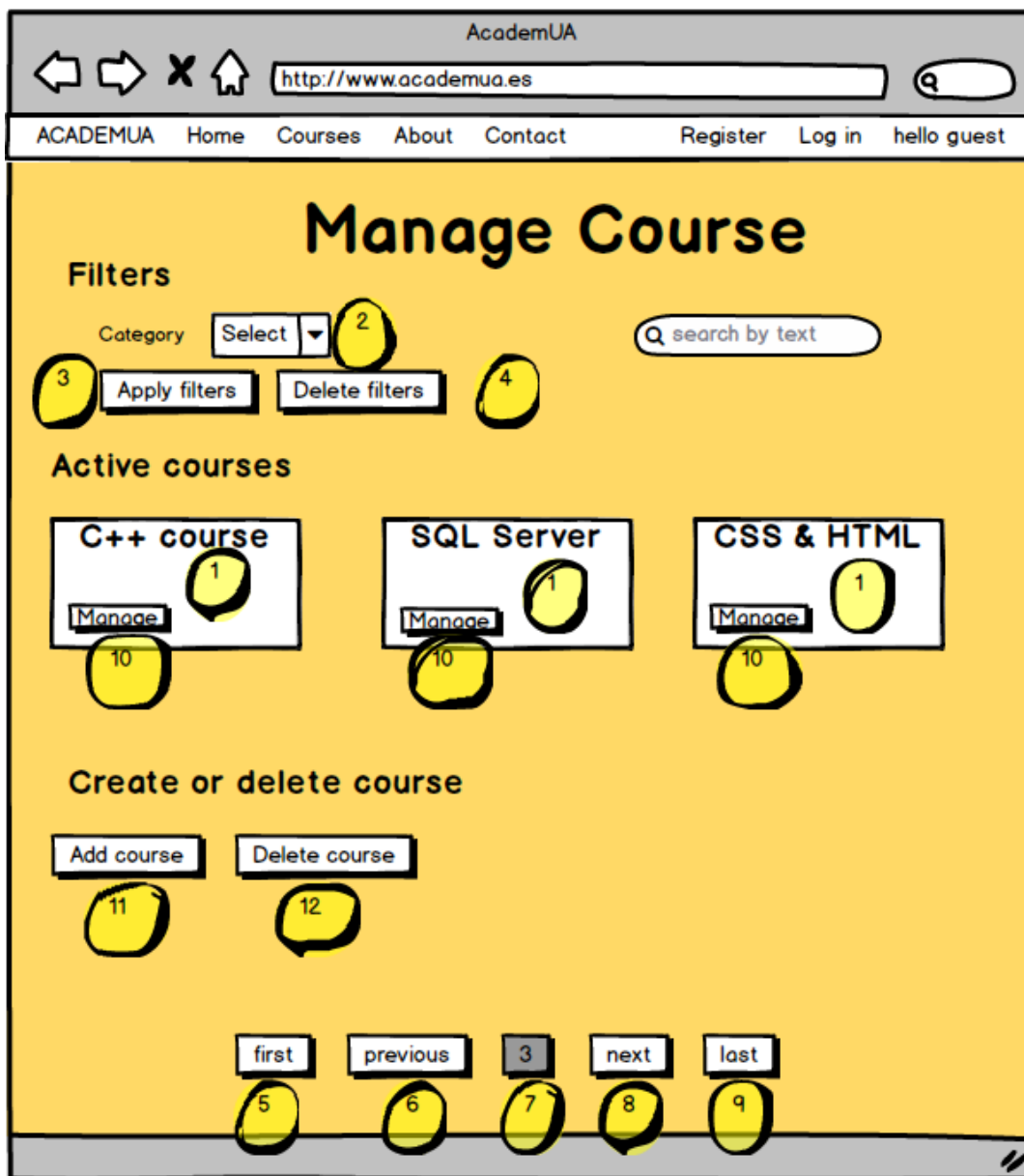
5 This button go to the first course's page

6 This button go to the previous course's page

7 This box shows the current course's page

8 This button go to the next course's page

9 This button go to the last course's page



1 This button redirect us to the "course details" mockup

2 This combo box deploys and shows all the course categories

3 This button apply the category filter

4 This combo box deploys and shows all the course categories

5 This button go to the first course's page

6 This button go to the previous course's page

7 This box shows the current course's page

8 This button go to the next course's page

9 This button go to the last course's page

10 This button go to the create course

11 This button redirects the user to the Add course page.

12 This button redirects the user to the Delete course page

AcademUA

ACADEMUA
Home
Courses
About
Contact
Register
Log in
hello guest

Delete courses

Filters

Category
Select

Active courses

C++ course
1

SQL Server
1

CSS & HTML
1

Delete course

Select the course to delete
C++ course

first
previous
3
next
last

5
6
7
8
9

1 This button redirect us to the "course details" mockup

2 This combo box deploys and shows all the course categories

3 This button apply the category filter

4 This combo box deploys and shows all the course categories

5 This button go to the first course's page

6 This button go to the previous course's page

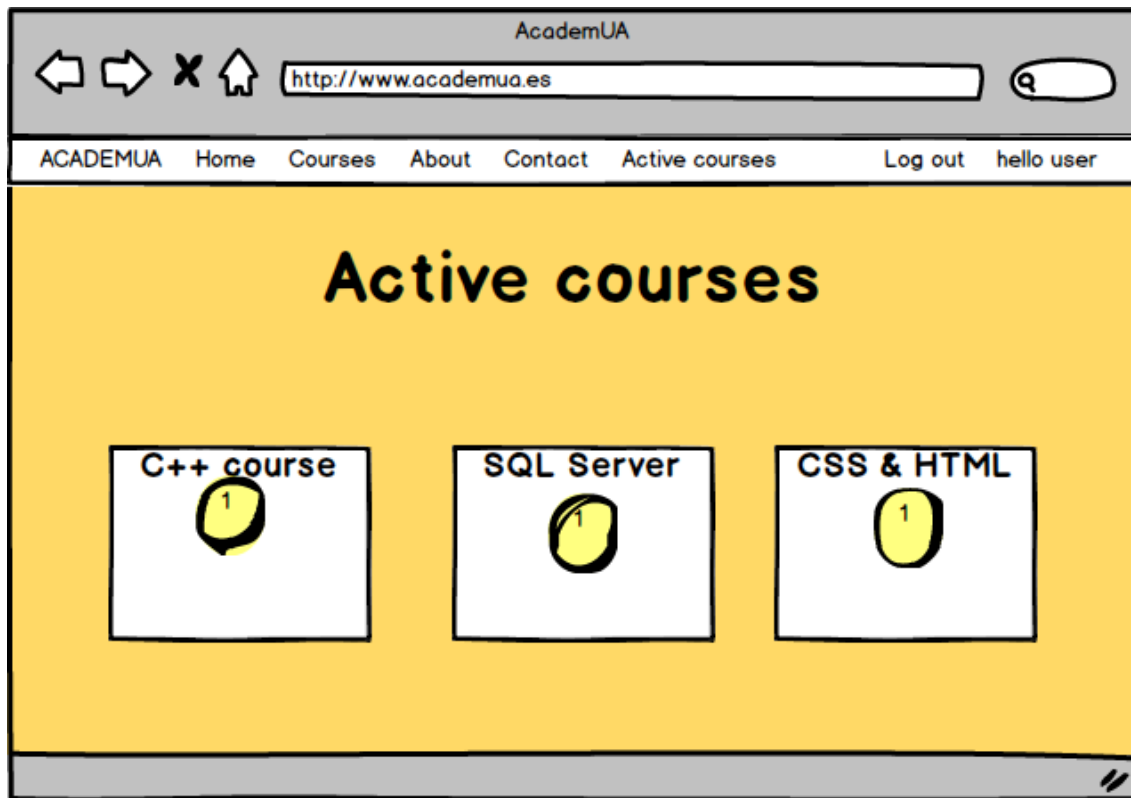
7 This box shows the current course's page

8 This button go to the next course's page

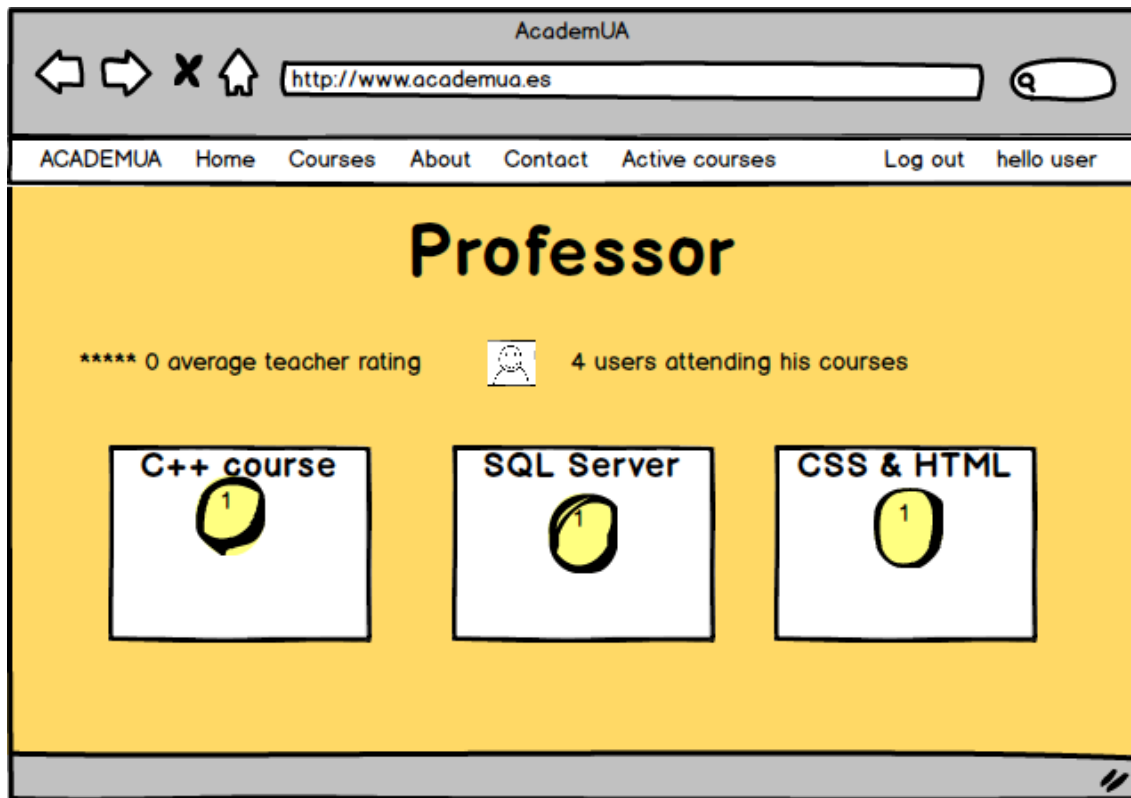
9 This button go to the last course's page

10 This ComboBox lets the user select the course to delete.

11 This button erase the course selected in the ComboBox



1 This button redirect us to the "course details" mockup



AcademUA

http://www.academua.es

Q

ACADEMUA Home Courses About Contact Register Log in hello guest

Contact

Email

Support: Support@google.com
Marketing: Marketing@google.com
Phone: 612633167

Address

1600 Amphiteatre Pkwy
Mountain View
CA 94043, EE.UU

Message

Email

1

Name

1

Subject

1

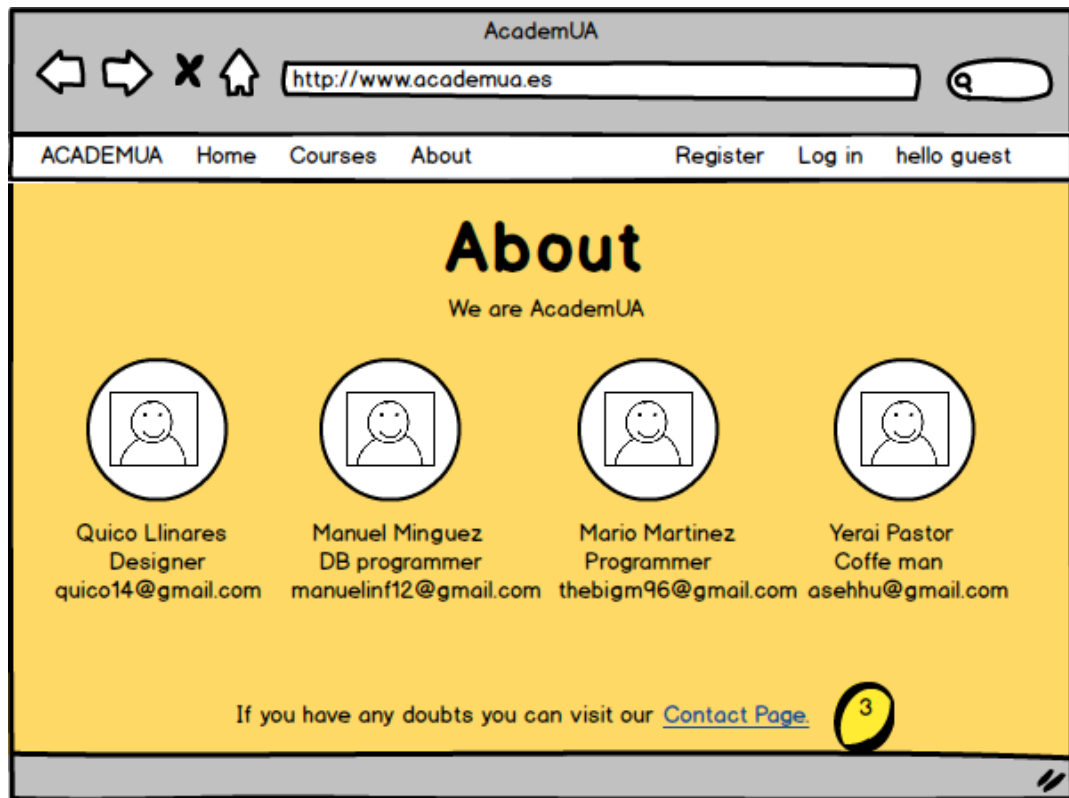
1

Send

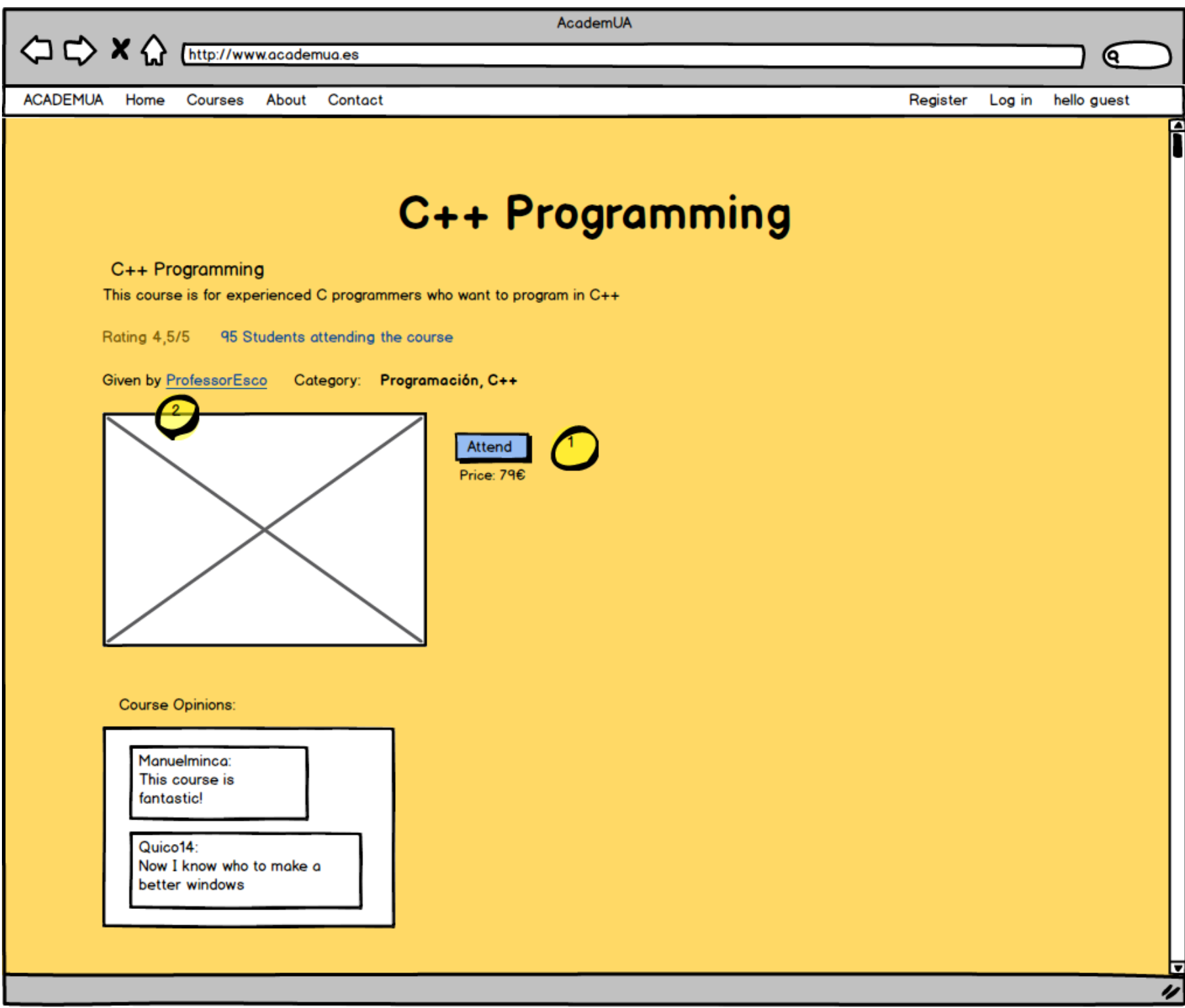
2

1 This are just input fields, to complete the info about the message.

2 This button will send an email with all the data in the input fields, then erasing.



3 This button redirect us to the "contact" mockup



- 1 This button redirect us to the "attending course" mockup
- 2 This link redirect us to the "teacher courses" mockup

AcademUA

http://www.academua.es

ACADEMUAHomeCoursesAboutContactActive coursesLog outhello user

C++ Programming

C++ Programming

This course is for experienced C programmers who want to program in C++

Rating 4,5/5 95 Students attending the course

Given by ProfessorEsco Category [Programacion, C++](#)

Stop attending this course

1

Sessions:

Hide sessions

2

Session 1 > Buckys C++ Programming Tutorials 1 - Installing CodeBlocks

Select

Session 2 > Buckys C++ Programming Tutorials 2 - Understanding a Simple C++ Program

Select

Session 3 > Buckys C++ Programming Tutorials 3 - More on Printing Text

Select

Session 4 > Buckys C++ Programming Tutorials 4 - Variables

Select

Course Opinions:

Manuelminca:
This course is fantastic!

Quico14:
Now I know who to make a better windows

Write your opinion:

Leave a comment

Description:

Publish

3

1 This button redirect us to the "course details" mockup

2 This button hide the available sessions in the course, and change the text of the button by

3 This button add a comment to the course opinions.