


HRIS Dashboard



Active Employee Demographics

Active
6K

Designation

16

Divisions

95

Division	ABM	APM	Assistant GM	Assistant Manager	Assistant VP	Deputy Manager	DGM	Ex.	Ex. VP	FO	GM	Manager	Senior GM	Senior VP
⊕ Magfam	196	2	5	2	1		4			1154				
⊕ Magna Star	177	2	2	4	1			3		866	4			1
⊕ Maxima	120	2	5				1			693	3	1	2	2
⊕ Evanext	134		6	3	1	2	2			635	3			1
⊕ Magna Wave	97	1	3	1			1	2		543	2			
⊕ Volta	107	2	7	2			1	1		428	3		1	1
⊕ Estomag	72		3		1			1		406	2		1	
⊕ Quality			18	86	1	27	5	164	1		8	26	5	
⊕ Derma	33		3	4	1					182	1			
⊕ HR CC & Admin			35	44	12	34	15	18			12	27	11	4
⊕ Magprime	22			2			1			179	1			
⊕ Finance & Accounts			21	32	4	27	12	28			15	35	7	3
⊕ DS Office			9	13	2	11	5	29			5	63	4	
Total	1206	11	241	495	65	241	113	593	10	5406	116	329	56	42



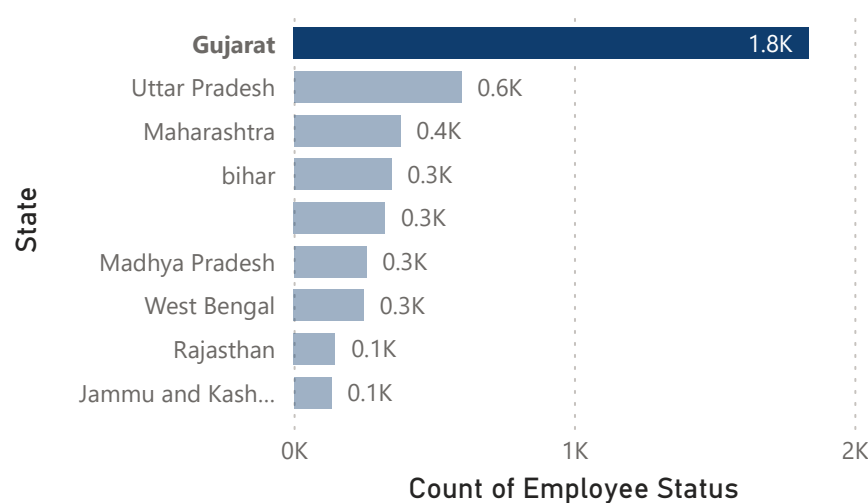
Gender Wise - Employee Bifurcation

Headcount
6.052K

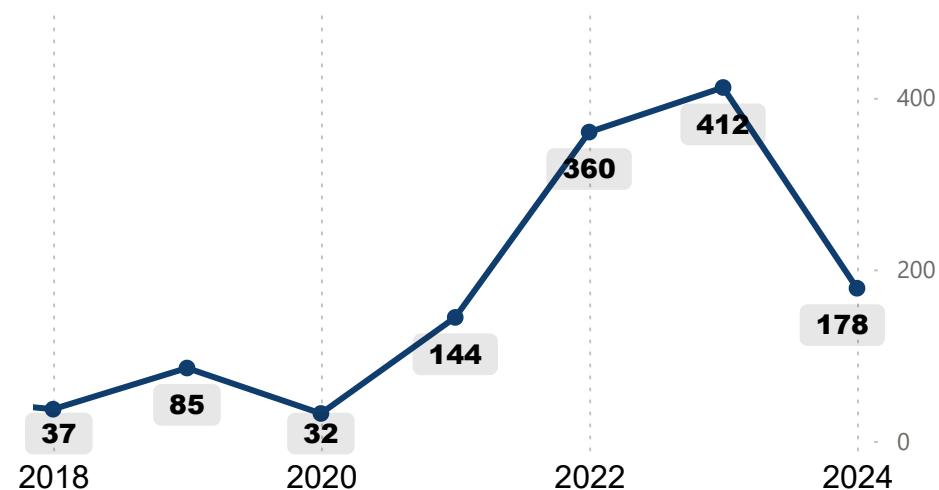
Count of Male
1.679K

Count of Female
73

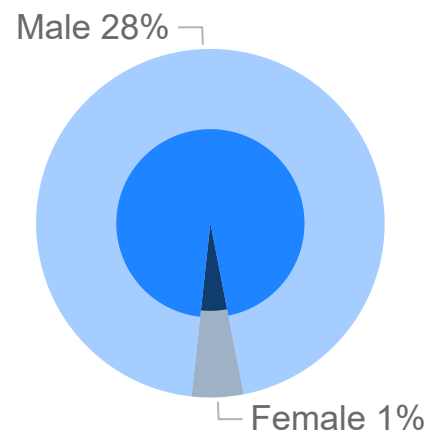
Where are the Employees from?



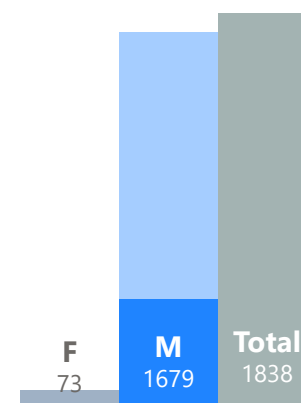
700+ people joined in 2024



5% of our staff are female



Count by Gender



Designation Wise - Tenure Bifurcation

Years in The Company

Years in the Company	<=1	(>1 & <=3)	(>3 & <=5)	(>5 & <=10)	(>10 & <=15)	(>15 & <=20)	(>20 & <=25)	(>25 & <=30)
Admin (Bhat)	1	1		5	7	2		
AGM								
AGM	19	30	8	23	11	8	5	6
Ank I								
Ank II	26	6	1	1	7	2		
Apprentice								
Apprentice	110	14						
Asst. Manager								
Asst. Manager	6	7	1	4	2	1		
AVP								
AVP	7	2		4	1	3		
Below Executive/Technician								
Below Executive/Technician/Junior Officer	45	45	8	9	5	11		1
Biotech Mfg.								
BSBU (HO)	50	33	4	14	8	6	2	7
BSBU-field								
CC	1	2						

Year Wise - Tenure Bifurcation

Tenure Dates

All

Formal Name	Date Of Joining	Resignation Date	No of years
Devang Brahmbhatt	06 August 2018	13 November 2019	1
Mayank Vashishtha	02 July 2018	25 November 2019	1
Prasun Chakraborty .	20 March 2013	05 December 2019	6
Rahul Bhausheb Varpe	13 May 2019	07 December 2019	0
Ankur Panchal	01 March 2018	13 December 2019	1
Rupesh M Sheladiya .	02 May 2016	16 December 2019	3
Pradip Sheth .	16 January 2016	17 December 2019	3
Umanadh Yapuri .	06 April 2017	23 December 2019	2
Jaydeep R Patel .	19 June 2017	23 December 2019	2



HQ Count

Select a Location

All

Employee Count was highest for Dholka at 3,280, followed by Bhat and Ankleshwar.

Dholka accounted for 22.42% of Employee Count.

Across all 510 Locations, Employee Count ranged from 1 to 3,280.

Count of (HQ)

