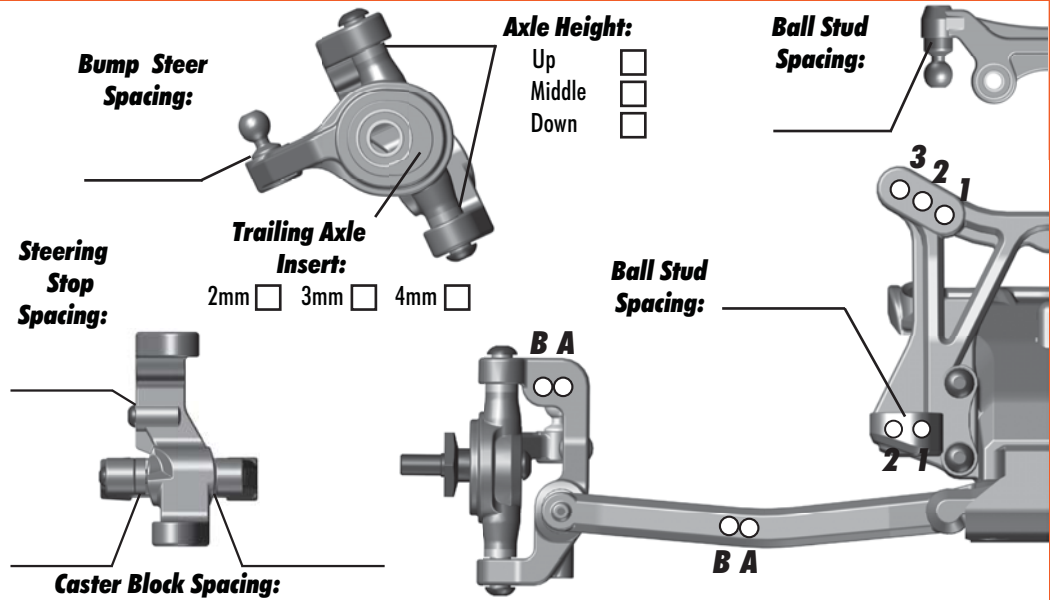


### FRONT SUSPENSION:

Camber: \_\_\_\_\_  
Total Toe: \_\_\_\_\_  
Ride Height: \_\_\_\_\_  
Arm Type: \_\_\_\_\_  
Tower Type: \_\_\_\_\_  
Caster Block Insert: \_\_\_\_\_  
Kick-Up Angle: \_\_\_\_\_  
Wheel Hex: \_\_\_\_\_

Notes: \_\_\_\_\_

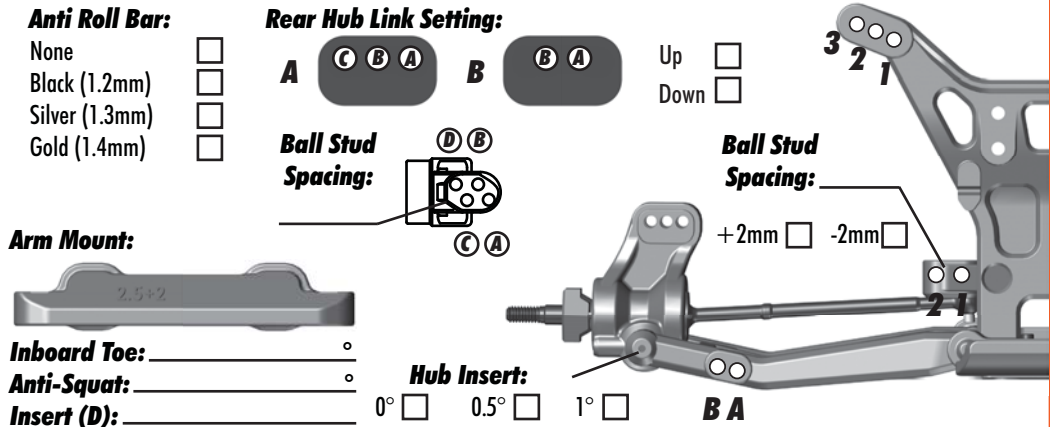


### REAR SUSPENSION:

Camber: \_\_\_\_\_  
Ride Height: \_\_\_\_\_  
Wheel Hex: \_\_\_\_\_  
Hub Spacing: \_\_\_\_\_

Forward ☐ Middle ☐ Back ☐

Notes: \_\_\_\_\_



### ELECTRONICS:

Radio: \_\_\_\_\_ Servo: \_\_\_\_\_  
EPA: Throttle: \_\_\_\_\_ % Brake: \_\_\_\_\_ %  
ESC: \_\_\_\_\_  
ESC Settings: \_\_\_\_\_  
Motor: \_\_\_\_\_  
Wind: \_\_\_\_\_ Timing: \_\_\_\_\_  
Pinion: \_\_\_\_\_ Spur: \_\_\_\_\_  
Battery: \_\_\_\_\_  
Battery Position: \_\_\_\_\_

### DRIVETRAIN:

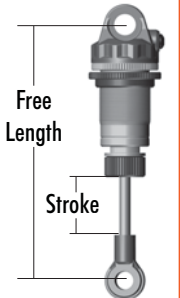
**Differential:** Ball ☐ Gear ☐  
**Gearbox:** 3 Gears ☐ 4 Gears ☐  
Notes: \_\_\_\_\_

### SLIPPER CLUTCH:

Type: \_\_\_\_\_  
# of Pads: \_\_\_\_\_  
Notes: \_\_\_\_\_

### SHOCKS:

	Front	Rear
Piston:		
Oil:		
Spring:		
Limiters:		
Cup Offset:		
Stroke:		
Free Length:		
Notes:		



### TRACK INFO:

**Size:** Small ☐ Medium ☐ Large ☐ Extra Large ☐  
**Surfaces:** Dirt ☐ Carpet ☐ AstroTurf ☐ Multi Surface ☐  
**Traction:** Low ☐ Medium ☐ High ☐ Very High ☐  
**Moisture:** Dry ☐ Damp ☐ Wet ☐  
**Condition:** Indoor ☐ Outdoor ☐ Dusty ☐ Hard Packed ☐  
Bumpy ☐ Grooved ☐ Smooth ☐ Loamy ☐

Temperature: Ambient: \_\_\_\_\_ Track: \_\_\_\_\_

Notes: \_\_\_\_\_

### TIRES:

:F - Tires - R: \_\_\_\_\_  
:F - Compound - R: \_\_\_\_\_  
:F - Insert - R: \_\_\_\_\_  
:F - Wheel - R: \_\_\_\_\_  
:F - Notes - R: \_\_\_\_\_

### BODY & WING:

Body: \_\_\_\_\_  
Wing: \_\_\_\_\_  
Wing Angle: 0° ☐ 3° ☐ 6° ☐  
Notes: \_\_\_\_\_

### RACE RESULTS:

Quality: \_\_\_\_\_ Main: \_\_\_\_\_  
Finish: \_\_\_\_\_ TQ: ☐  
Best Lap Time: \_\_\_\_\_

### VEHICLE COMMENTS:

Total Vehicle Weight: \_\_\_\_\_