

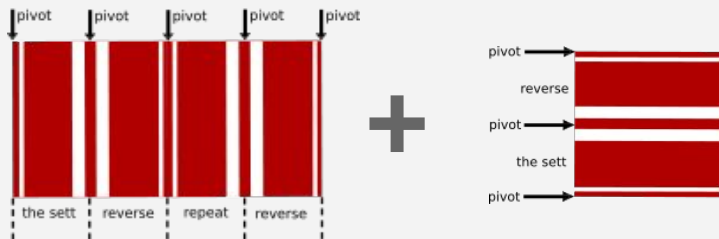
Milano, 13/10/'20

# Generative Tartan

Milano Live Coding  
Matteo Testa, Alka Cappellazzo



# Il pattern



# L'algoritmo

Griglia



Colori



Warp: Trama orizzontale



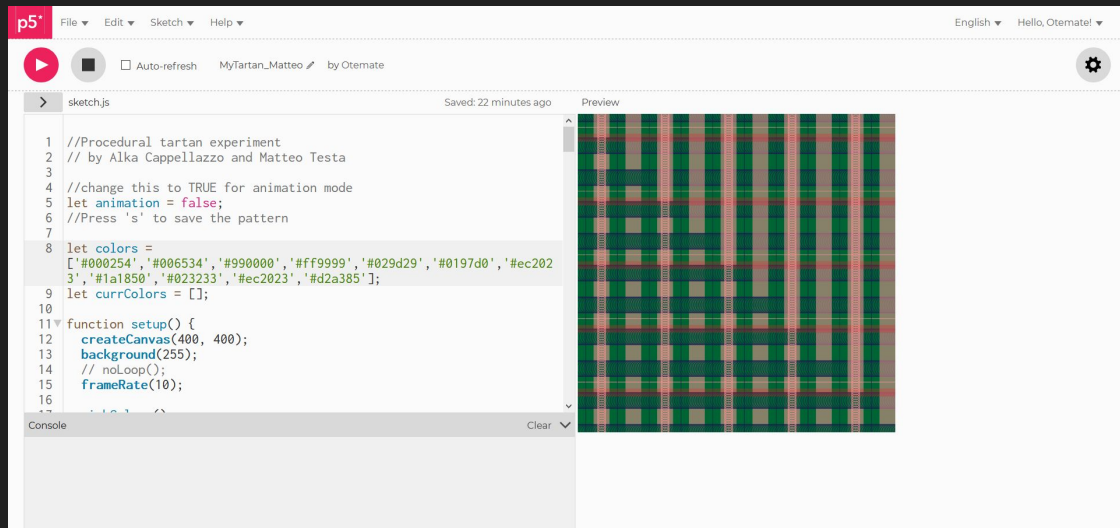
Weft: Trama verticale



Pattern

Mi, 13/10/'20  
Milano Live Coding

# Demo










- Scegliere pattern o animazione
  - Cliccare Play
  - Premere “s” per salvare
- *Inserire nuovi colori (hex) nell'array Colors*

<https://editor.p5js.org/Otemate/sketches/61SuxxEAz>

Mi, 13/10/'20  
Milano Live Coding

# Variazioni



[https://docs.google.com/presentation/d/1iMlziGPwKEs2HoVLduwsBw\\_Xsh4-lFUF4eQTO3GZgn8/edit?usp=sharing](https://docs.google.com/presentation/d/1iMlziGPwKEs2HoVLduwsBw_Xsh4-lFUF4eQTO3GZgn8/edit?usp=sharing)

<https://youtu.be/dsCdIyQ8JW4>

*Mi, 13/10/'20*  
*Milano Live Coding*