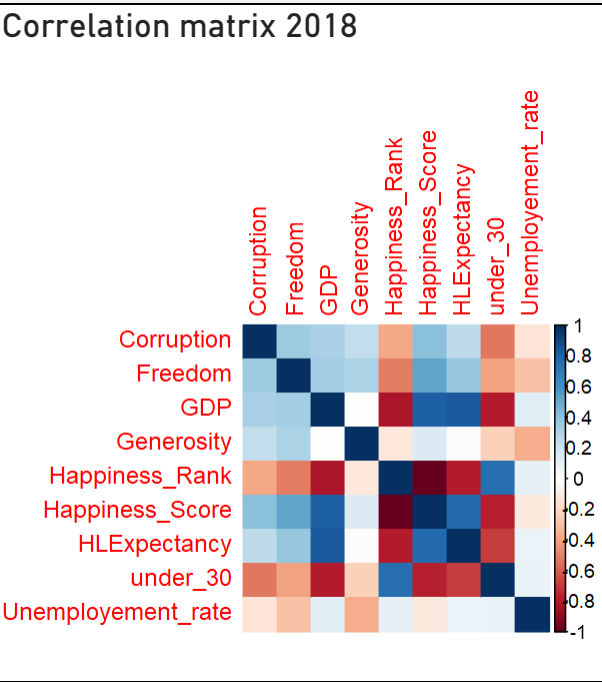
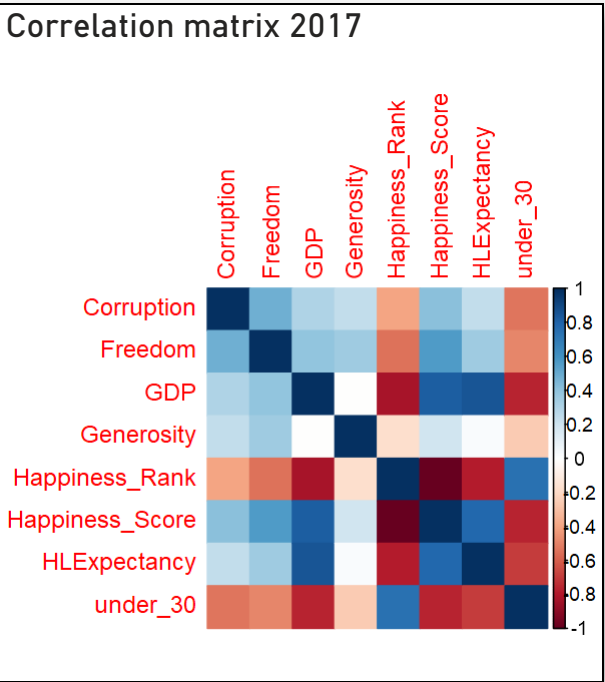
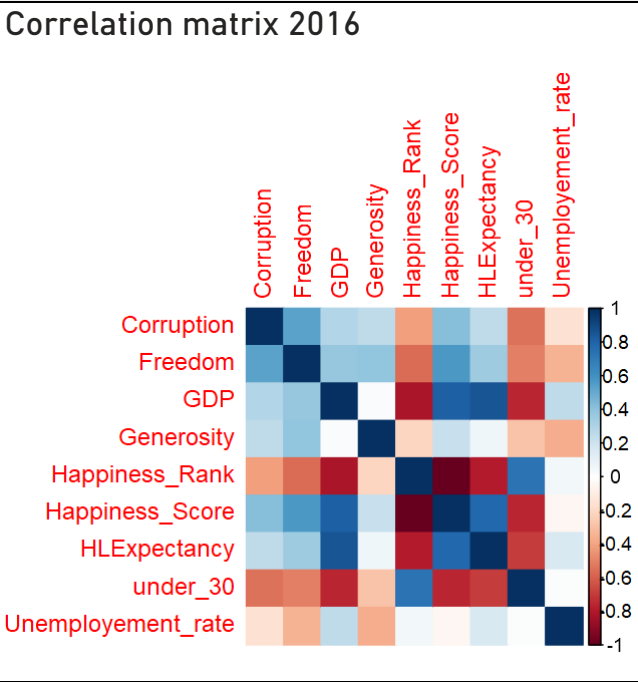
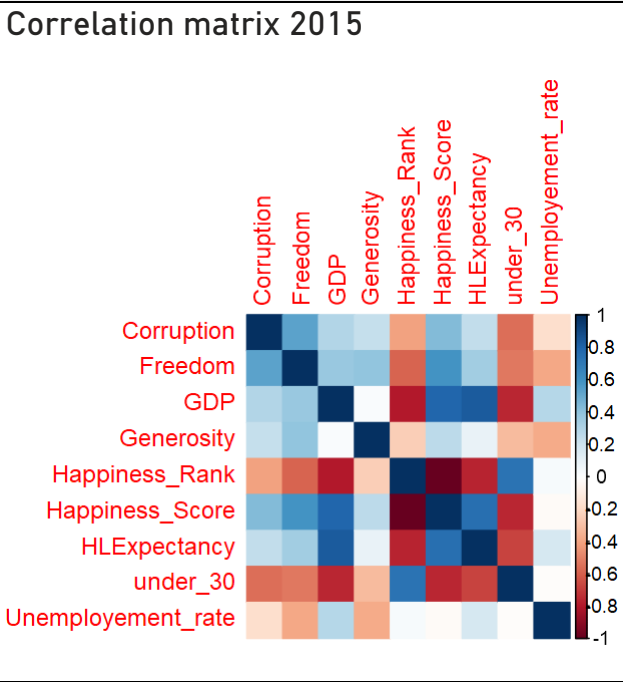
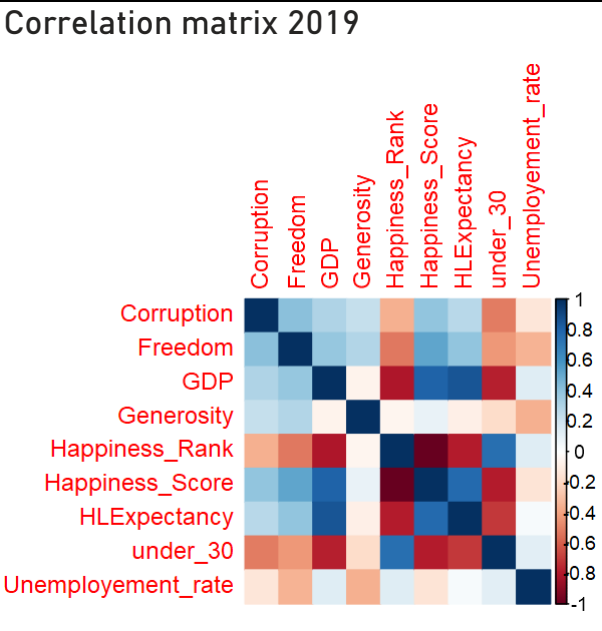
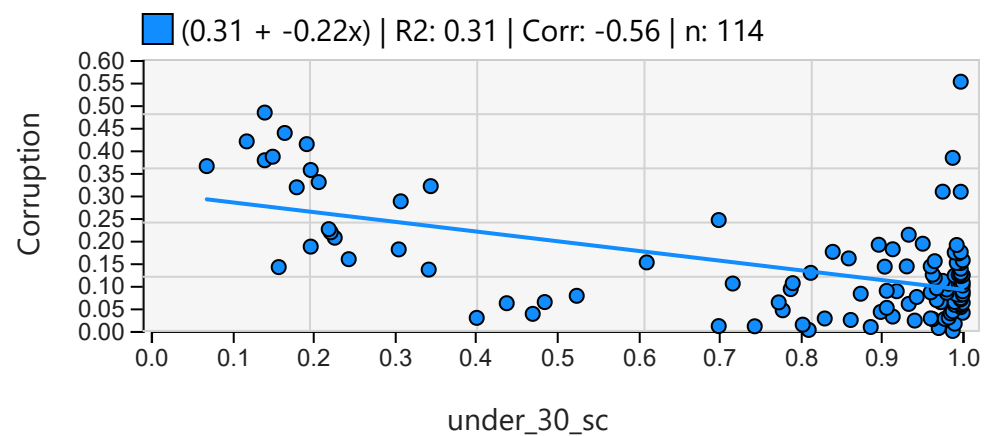


Visualizations and analysis

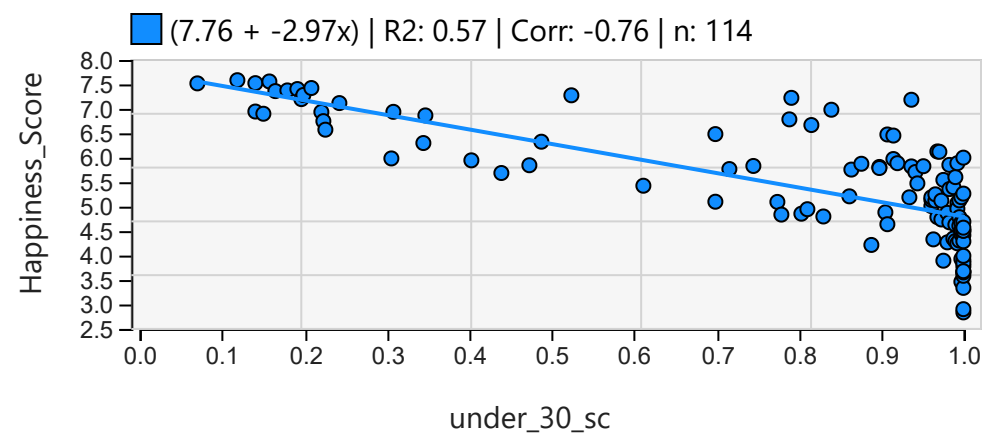
Jahr	Corruption	Country	Country_code	Freedom	Generosity	GDP	Happiness_Rank	Happiness_Score	HLExpectancy	under_30	Unem
2015	0,00	Indonesia	IDN	0,47	0,52	0,83	74	5,40	0,64	98,82	
2015	0,00	Bosnia and Herzegovina	BIH	0,09	0,25	0,83	96	4,95	0,79	81,08	
2015	0,01	Romania	ROU	0,35	0,14	1,04	86	5,12	0,77	97,18	
2015	0,01	Bulgaria	BGR	0,31	0,12	1,01	134	4,22	0,77	88,78	
2015	0,01	Lithuania	LTU	0,21	0,03	1,15	56	5,83	0,73	74,42	
2015	0,01	Portugal	PRT	0,51	0,14	1,16	88	5,10	0,88	69,89	
2015	0,01	Greece	GRC	0,08	0,00	1,15	102	4,86	0,88	80,34	
2015	0,02	Moldova	MDA	0,33	0,21	0,59	52	5,89	0,62	99,08	
2015	0,02	Jamaica	JAM	0,50	0,21	0,81	65	5,71	0,69	94,09	
2015	0,02	Croatia	HRV	0,26	0,05	1,08	62	5,76	0,79	86,29	
2015	0,03	Serbia	SRB	0,20	0,19	0,92	87	5,12	0,75	96,43	
2015	0,03	Mongolia	MNG	0,44	0,33	0,83	100	4,87	0,60	97,91	
2015	0,03	Hungary	HUN	0,32	0,13	1,12	104	4,80	0,76	83,05	
2015	0,03	China	CHN	0,52	0,08	0,88	84	5,14	0,82	86,12	



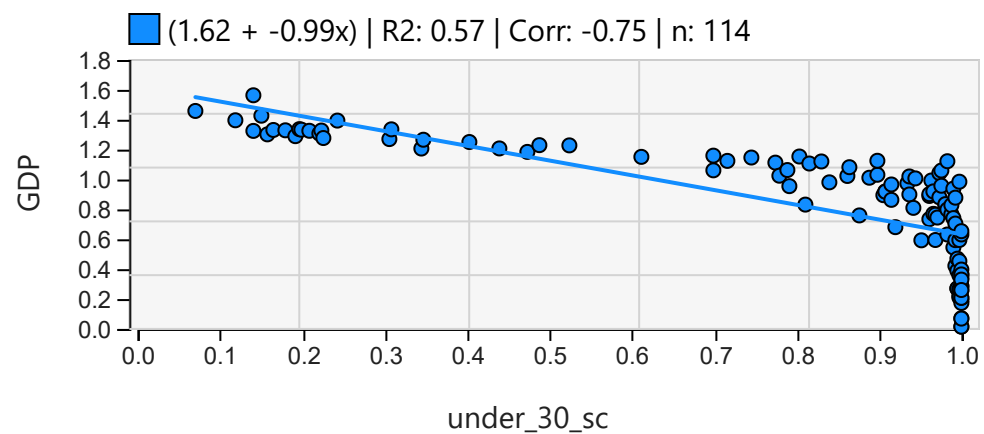
Corruption and under_30_sc



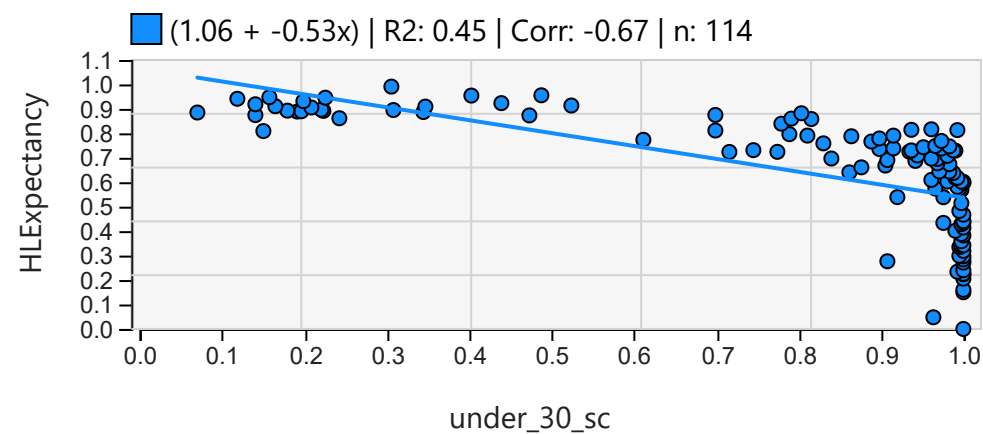
Happiness_Score and under_30_sc



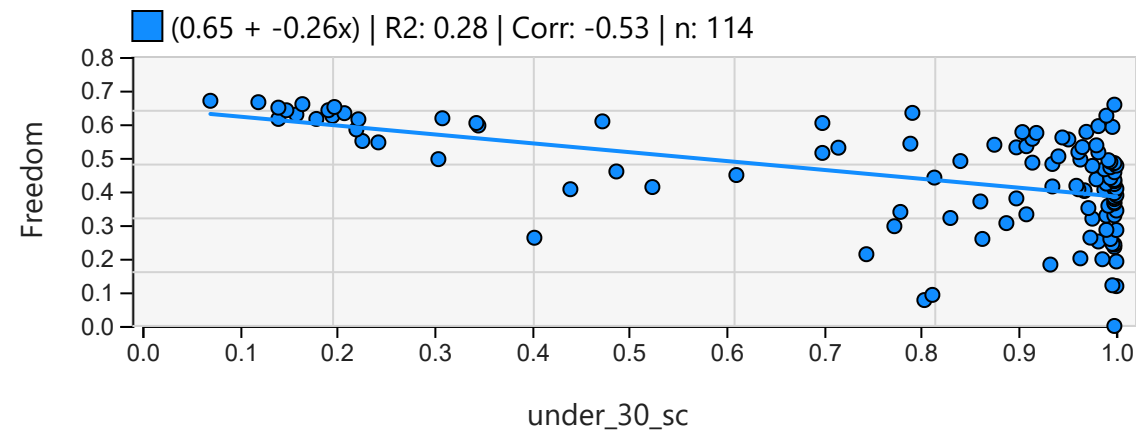
GDP and under_30_sc



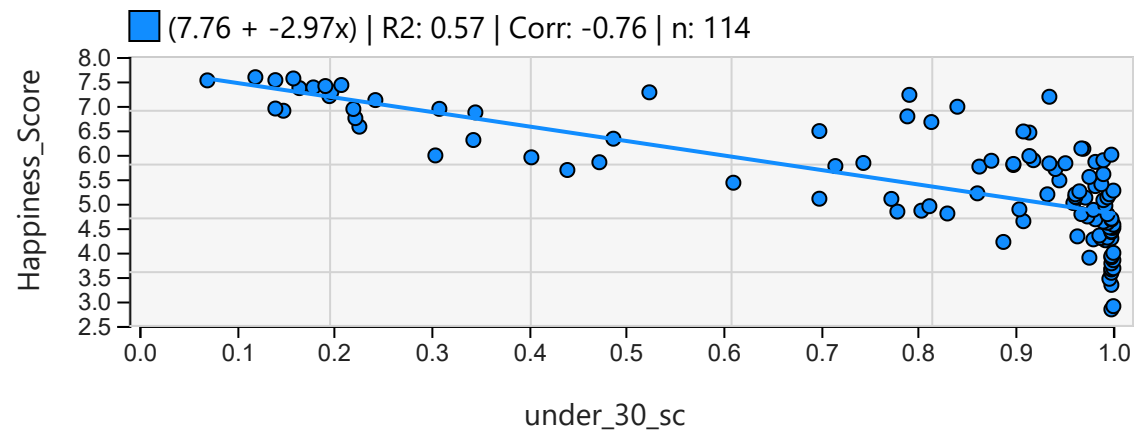
HLExpectancy and under_30_sc



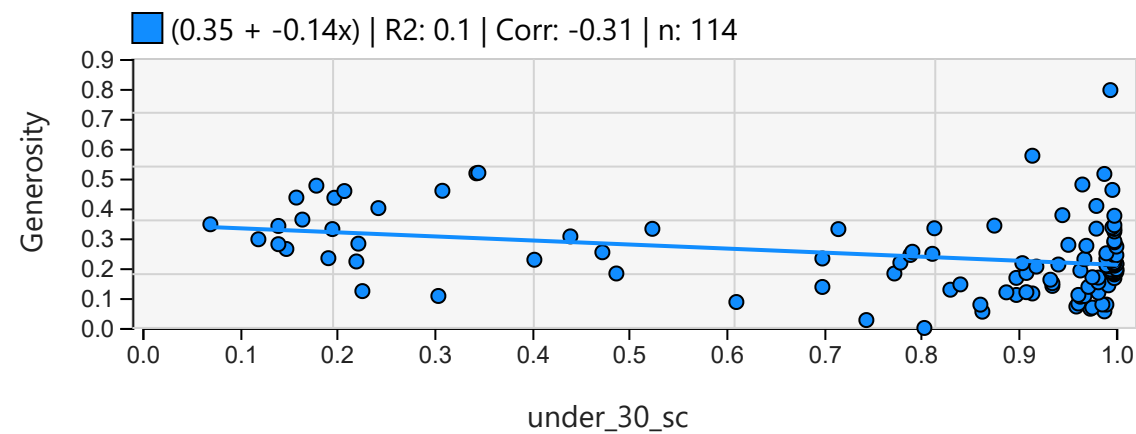
Freedom and under_30_sc



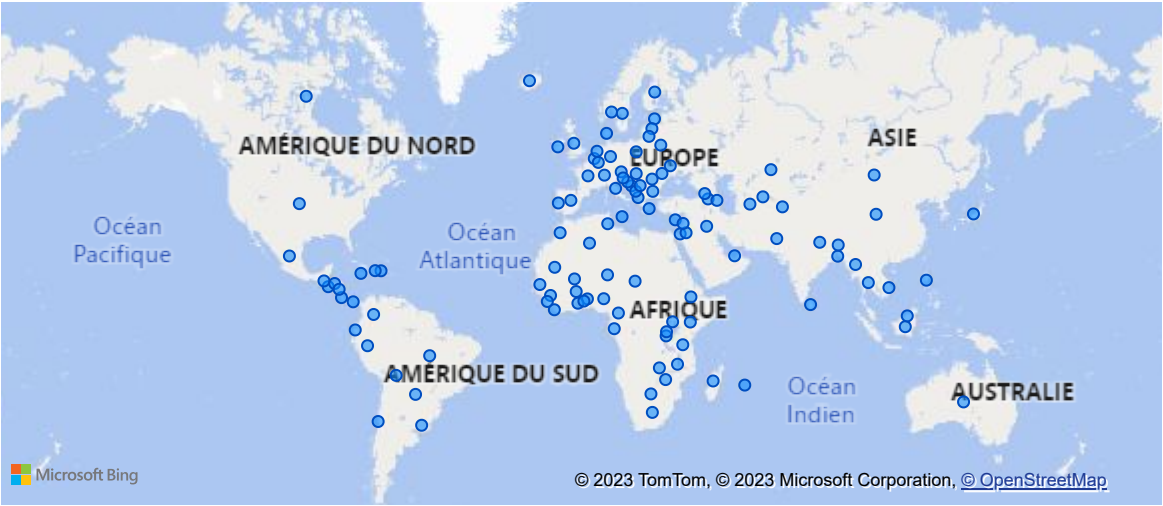
Happiness_Score and under_30_sc



Generosity and under_30_sc

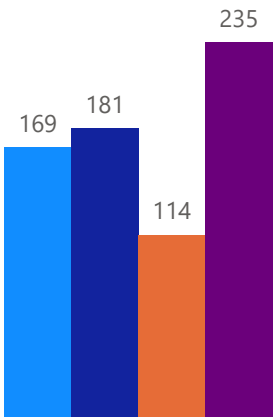


Country



Countries in datasets

● Happiness ● Poverty ● final data ● Unemployment



Country	Country_code	Corruption	Freedom	Happiness_Score	HLExp
Kosovo	NA	0,01	0,49	6,10	
Kosovo	NA	0,02	0,45	5,66	
Kosovo	NA	0,05	0,25	5,59	
Kosovo	NA	0,06	0,26	5,28	
Kosovo	NA	0,07	0,14	5,40	
Somaliland region	NA	0,37	0,39	5,06	
Somaliland region	NA	0,40	0,47	5,06	

Country	Country_code
AFRICA EASTERN AND SOUTHERN	NA
AFRICA WESTERN AND CENTRAL	NA
ARAB WORLD	NA
CARIBBEAN SMALL STATES	NA
CENTRAL EUROPE AND THE BALTICS	NA
CHANNEL ISLANDS	NA
EARLY-DEMOGRAPHIC DIVIDEND	NA
EAST ASIA & PACIFIC	NA
EAST ASIA & PACIFIC (EXCLUDING HIGH INCOME)	NA
EAST ASIA & PACIFIC (IDA & IBRD COUNTRIES)	NA
EAST ASIA AND PACIFIC	NA
EURO AREA	NA
EUROPE & CENTRAL ASIA	NA
EUROPE & CENTRAL ASIA (EXCLUDING HIGH INCOME)	NA
EUROPE & CENTRAL ASIA (IDA & IBRD COUNTRIES)	NA
EUROPE AND CENTRAL ASIA	NA
EUROPEAN UNION	NA
FRAGILE AND CONFLICT AFFECTED SITUATIONS	NA
HEAVILY INDEBTED POOR COUNTRIES (HIPC)	NA
HIGH INCOME	NA
IBRD ONLY	NA
IDA & IBRD TOTAL	NA
IDA BLEND	NA
IDA ONLY	NA
IDA TOTAL	NA
KOSOVO	NA

Conclusion :

- .Unemployment is suprisingly having no correlation with other indicators which was not expected. We refer the reasons to the Tax systems and working conditions used in the analysed countries.
- .Poverty indicator relates so much with the happiness indicators and has in many ways a linear dependency with them .