

PROFCODE_100 → I SOLDADO

101 →

102 → I SOLDADO ASSIMETRICO

FABRICATION - 1 S L. 2, 3 (DOB)

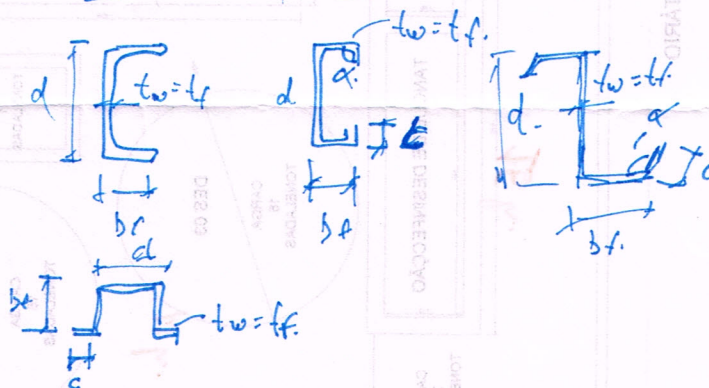
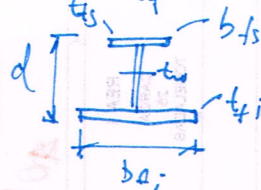
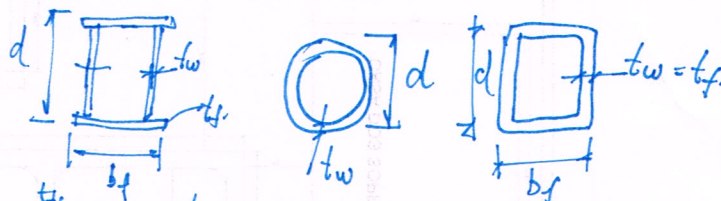
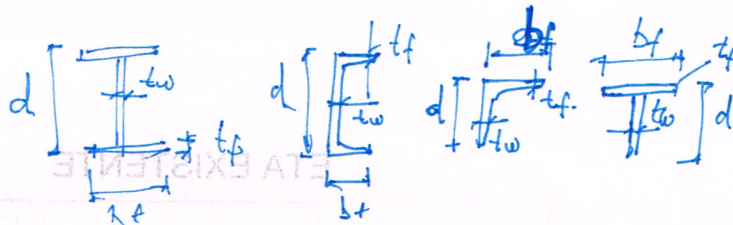
ChCs section

ID - PROF CODE

- NAME - TABLE.
- FABRICATION.

A	d
I_x	b_{f5} - b_{f1}
I _y	t_{f5} - t_{f1}
w _{x5} - w _{x1}	tw
w _{y5} - w _{y1}	c -
r _x	ex.
r _y	

2x
 2y
 YCG
 XCG
 Lt.
 CW
 Pso



PROF CODD

I-LAM- 101

I-SOLD. 100

I - SOLD. ASSIM. 102

U - 46am. - 103

U- U SOLD. - 004
T- T LAM - ~~104~~ 103

T- T sold. - ~~105106~~

L - CANT-SIMPLE - ~~106~~ 107

$$JL - \text{CANT} = 108 + 22.2 + 300 + 22.2$$

II - Cx SOLDADO - ~~108~~ 109

□ - TURBO-Quad. - ~~Log~~ 110

○ - TURBO RED. ~~100~~ 111

6th - 3rd

EW-1993-1-5