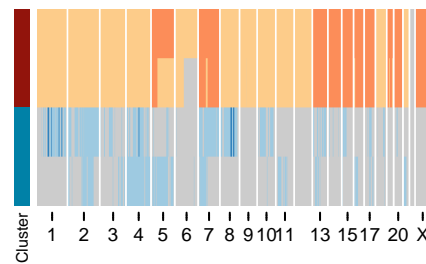
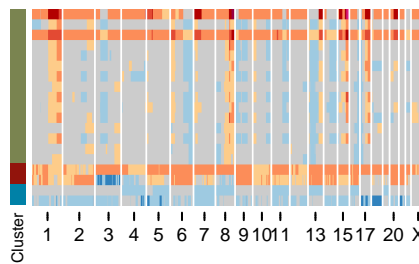


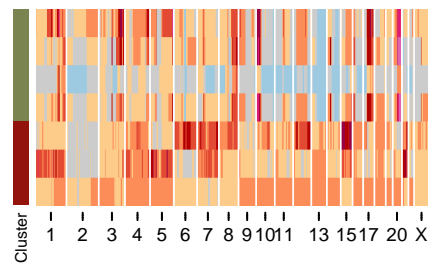
Patient 6550, BRCA1+/-, 4/1722 cells



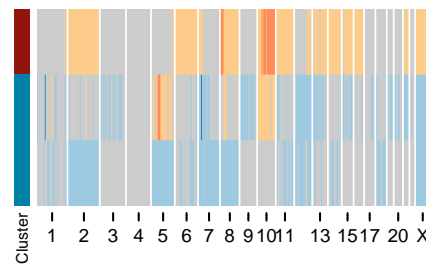
Patient 16, BRCA2+/-, 19/3195 cells



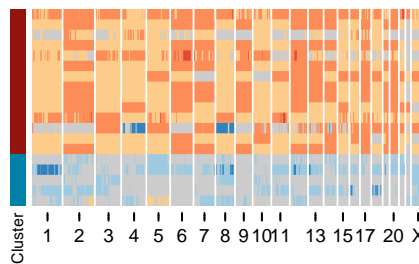
Patient 18, BRCA2+/-, 7/2675 cells



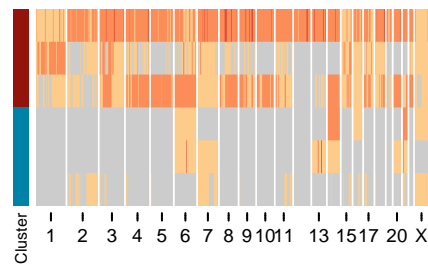
Patient 21, BRCA2+/-, 3/3395 cells



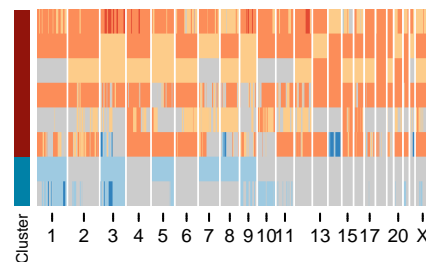
Patient 23, BRCA2+/-, 19/5879 cells



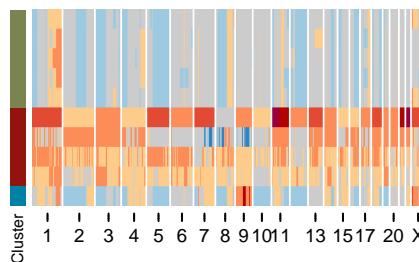
Patient 25, BRCA2+/-, 6/2731 cells



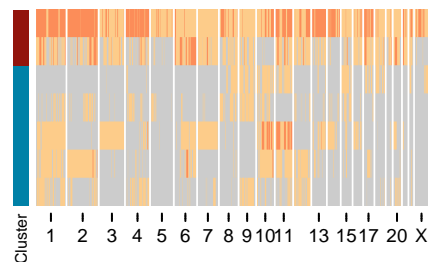
Patient 43, BRCA1+/-, 8/4694 cells



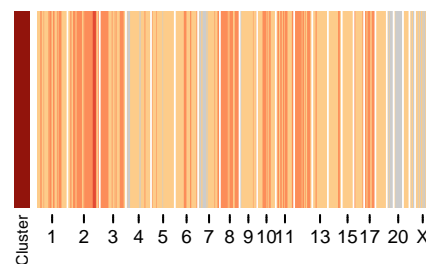
Patient 49, BRCA1+/-, 10/4195 cells



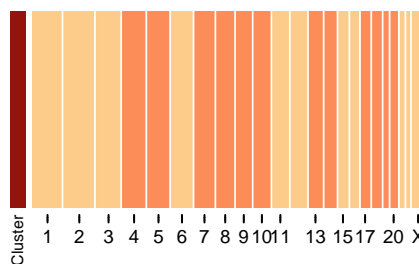
Patient 6, WT+/-, 7/3037 cells



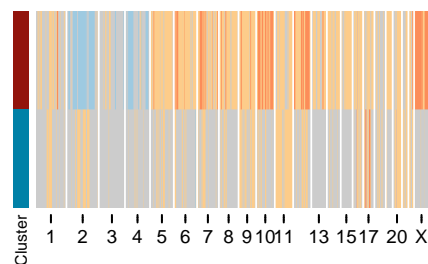
Patient 7, WT+/-, 1/1005 cells



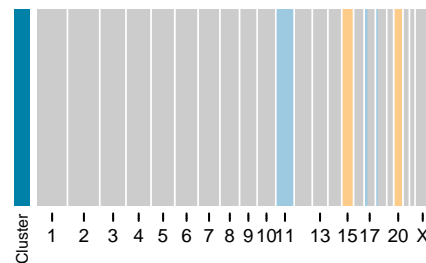
Patient 6537, BRCA1+/-, 1/1686 cells



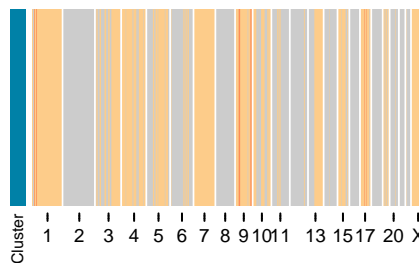
Patient 62, WT+/-, 2/1972 cells



Patient 6548, BRCA1+/-, 1/1070 cells



Patient 7287, WT+/-, 1/666 cells



Patient 7218, BRCA1+/-, 1/478 cells

