



**Feature Cadastro**







**Cenário: Cadastro full**

**Data: 04/01/2019**

**Horário: 19:00:44 hs**

**Sistema operacional: Windows 10**

Dado que eu esteja na pagina de cadastro da Pi



Sem problemas.

Como gostaria de ser chamado?

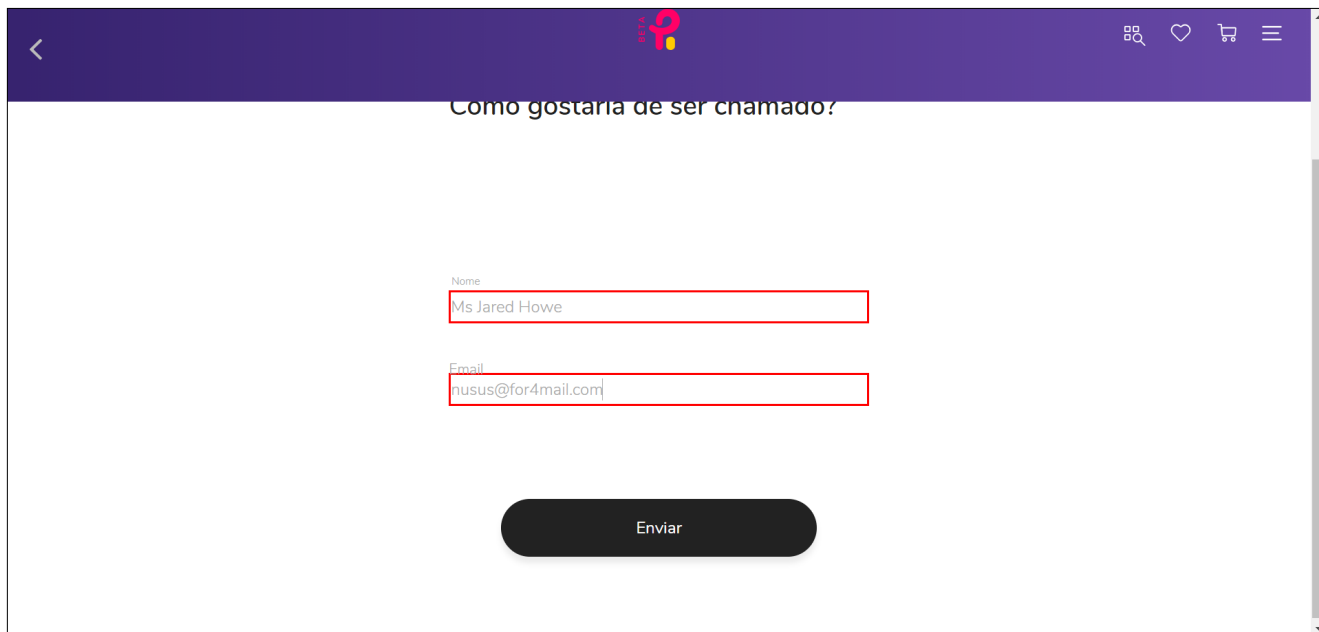
Nome

---

Email

---

Quando eu envio dados validos de e-mail com senha



The screenshot shows a mobile application interface for user registration. At the top, there is a dark purple header bar containing a back arrow on the left, a logo in the center, and icons for search, heart, shopping cart, and a menu on the right. Below the header, the title 'Como gostaria de ser chamado?' is centered. The main content area is white and contains two text input fields. The first field is labeled 'Nome' and contains the text 'Ms Jared Howe'. The second field is labeled 'Email' and contains the text 'nusus@for4mail.com'. Below these fields is a dark grey button with the text 'Enviar'.

Como gostaria de ser chamado?

Nome  
Ms Jared Howe

Email  
nusus@for4mail.com

Enviar

Status: passed