

Sales Performance Analytics Dashboard

Year 2020-2023

Pilih rentang tanggal ▾

City ▾

Product Name ▾

Province ▾

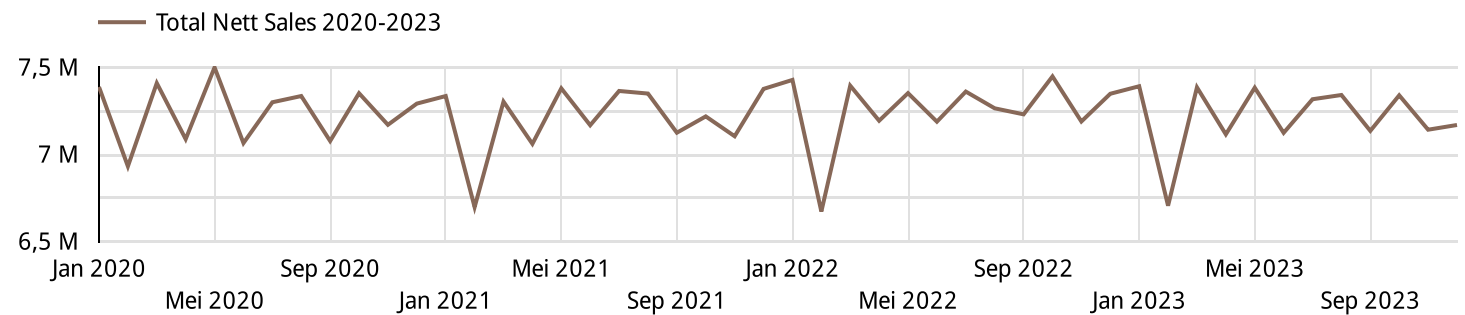
Total Nett Profit
98.539.911.167,72

Total Transaction
672.458

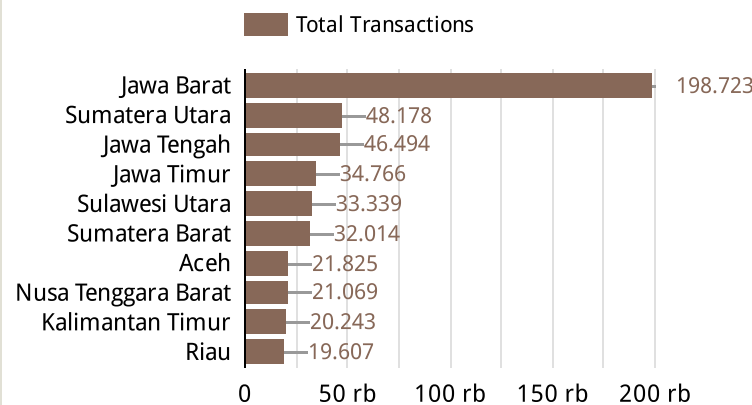
Total Customers
264.601

Branch Average Rating
4,45

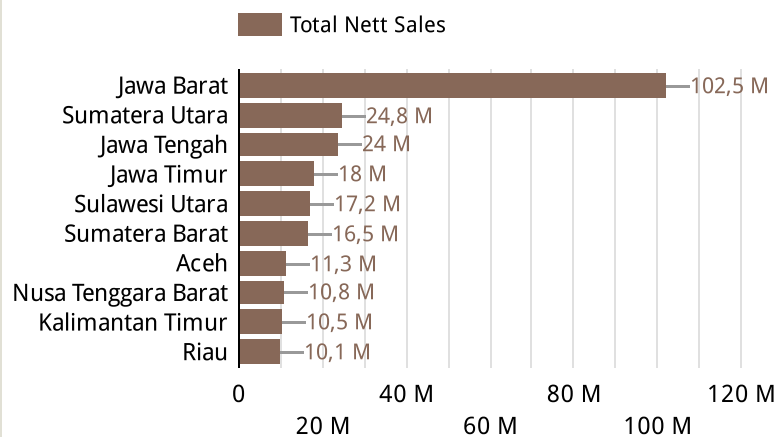
Total Nett Sales From 2020-2023



Top 10 Total Transactions by Provinces



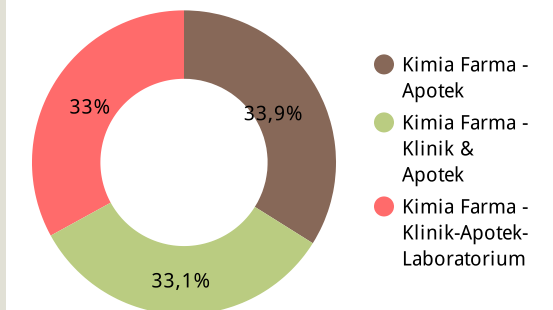
Top 10 Total Nett Sales by Provinces



Top 5 Branches with Average High Ratings but Average Low Transaction Ratings

	provinsi	rating_cabang ▾	rating_transaksi
1.	Papua Barat	4,64	4
2.	Nusa Tenggara Timur	4,6	4
3.	Gorontalo	4,54	4
4.	Bangka Belitung	4,53	4
5.	Maluku	4,52	4,01

Nett Profit Distribution by Branches



Indonesia's Geomap for Nett Profit

