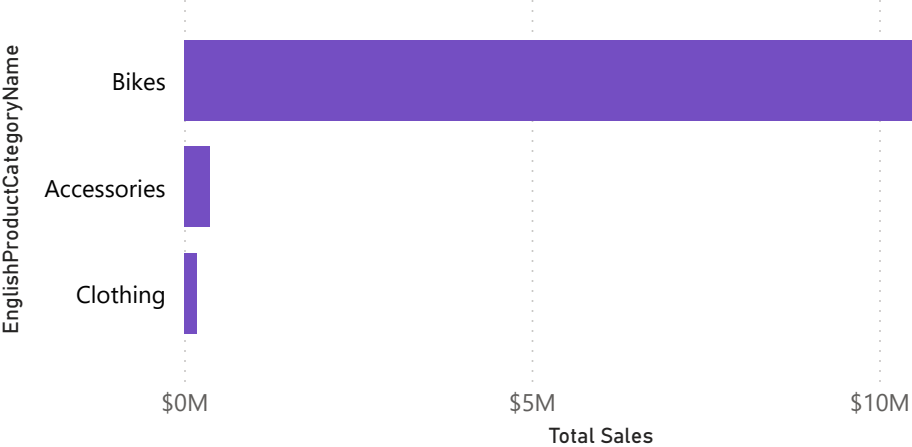
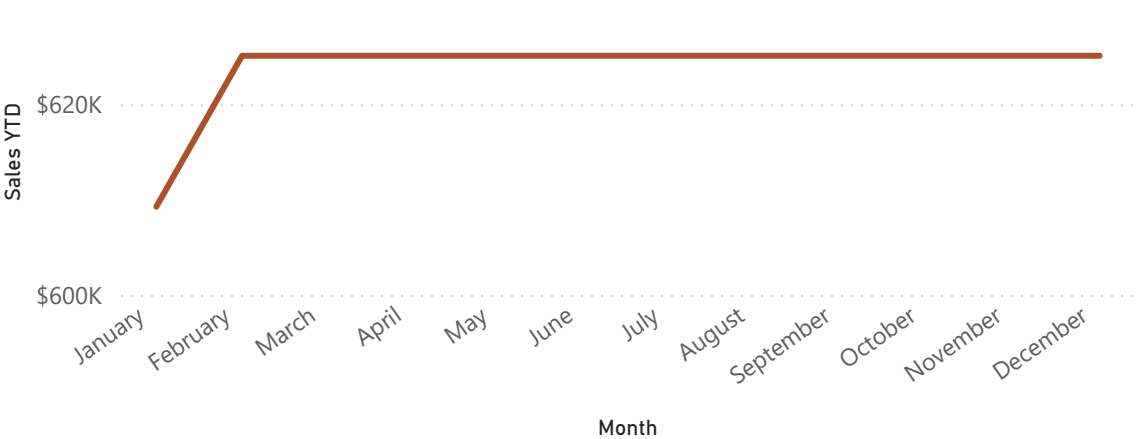


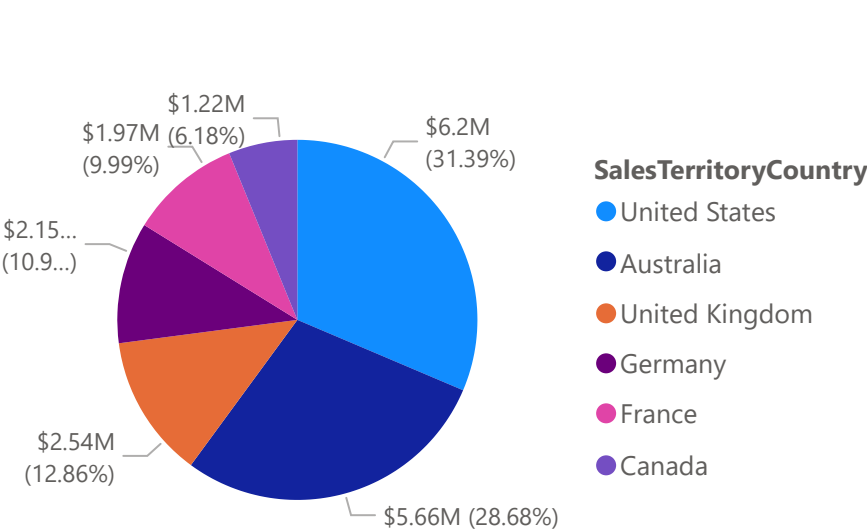
Total Sales by EnglishProductCategoryName



Sales YTD by Month



Total Sales by SalesTerritoryCountry



Year

- ☐ 2005
- ☐ 2006
- ☐ 2007
- ☐ 2008
- ☐ 2009
- ☐ 2010
- ☐ 2011
- ☐ 2012
- ☐ 2013
- ☐ 2014



EnglishProductCategoryName

- ☐ (Blank)
- ☐ Accessories
- ☐ Bikes
- ☐ Clothing
- ☐ Components



Month

- ☐ January
- ☐ February
- ☐ March
- ☐ April
- ☐ May
- ☐ June
- ☐ July
- ☐ August
- ☐ September
- ☐ October
- ☐ November
- ☐ December



Total Sales and Sales Last Year by CalendarYear

\$625.09472K✓

Goal: (Blank) (+Infinity%)

Total Profit and Total Profit Last Year by CalendarYear

\$266.0783806K✓

Goal: (Blank) (+Infinity%)

Sales Growth and Sales Growth Last Year by CalendarYear

\$625.09472K✓

Goal: (Blank) (+Infinity%)

Year

- ☐ 2005
- ☐ 2006
- ☐ 2007
- ☐ 2008
- ☐ 2009
- ☐ 2010
- ☐ 2011
- ☐ 2012
- ☐ 2013
- ☐ 2014

∨

EnglishProductCategoryName

- ☐ (Blank)
- ☐ Accessories
- ☐ Bikes
- ☐ Clothing
- ☐ Components

∨

Month

- ☐ January
- ☐ February
- ☐ March
- ☐ April
- ☐ May
- ☐ June
- ☐ July
- ☐ August
- ☐ September
- ☐ October
- ☐ November
- ☐ December

∨

