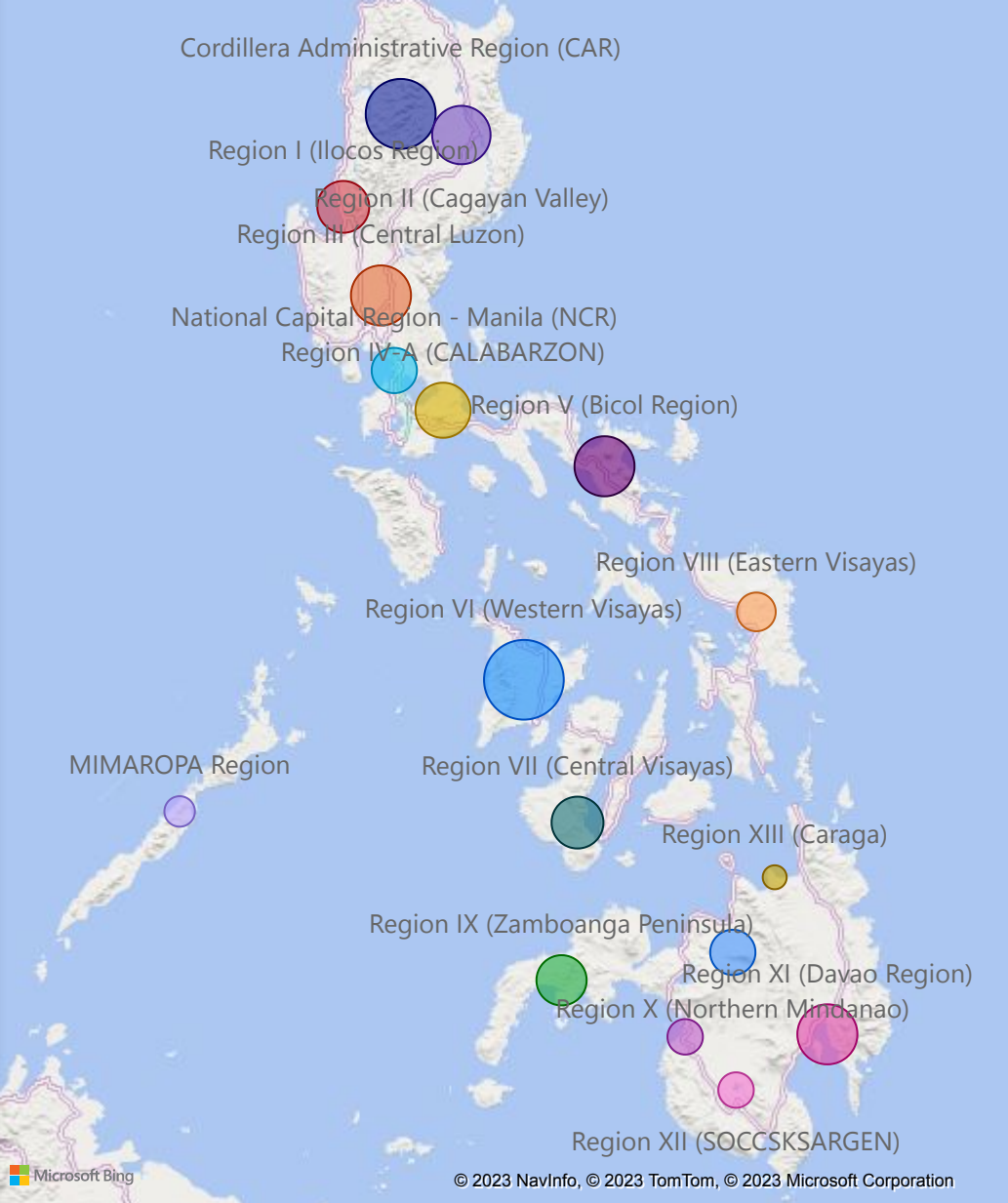


Philippine Gross Domestic Product Report

Year

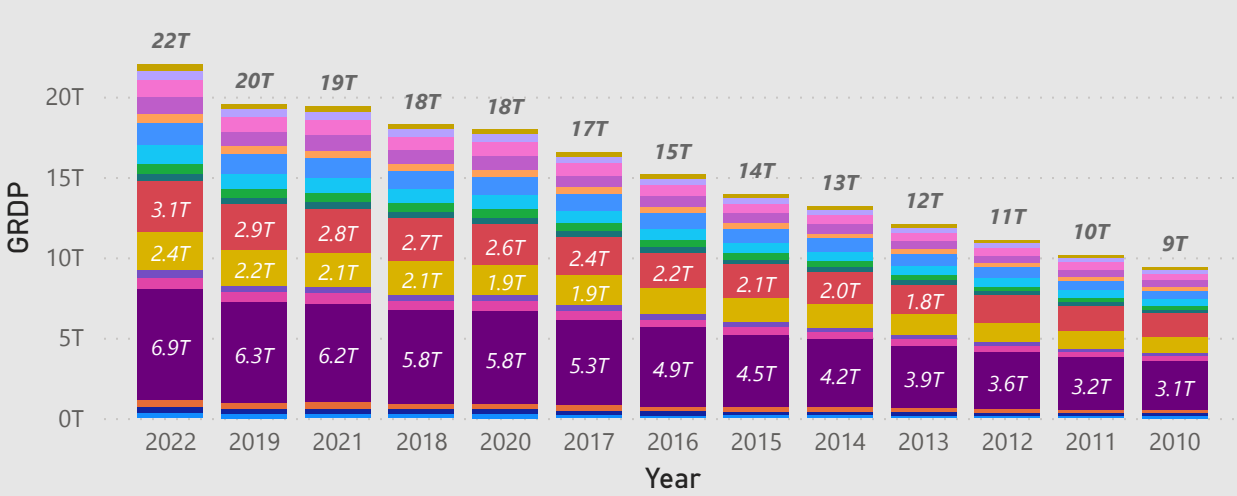
- 2010
- 2011
- 2012
- 2013
- 2014
- 2015
- 2016
- 2017
- 2018
- 2019
- 2020
- 2021
- 2022

GRDP Growth Rate by Region



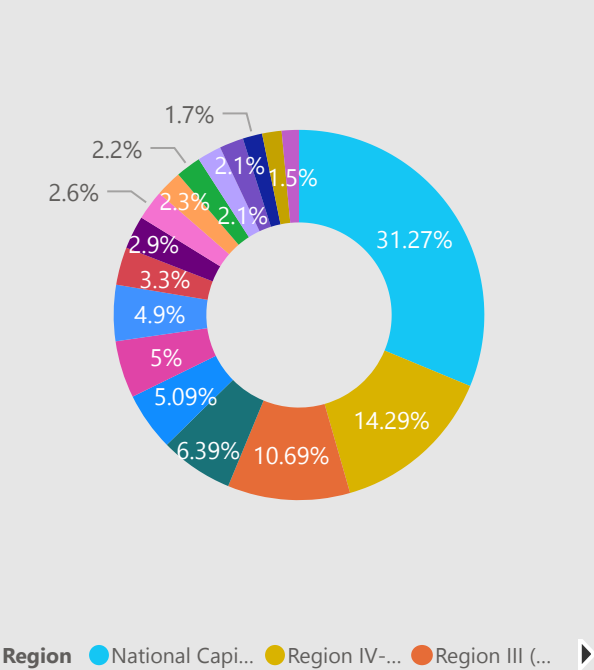
Region: Region VI..., Cordillera..., Region III..., Region V..., Region XI..., Region II...

GRDP 2010 - 2022



Region: Bangsamor..., Cordillera..., MIMAROP..., National C..., Region I (I..., Region II (...), Region III (...)

Share by Region



Region: National Capi..., Region IV-..., Region III (...)

TOP 5 GRDP

Region	Sum of GRDP
National Capital Region - Manila (NCR)	6889bn
Region IV-A (CALABARZON)	3141bn
Region III (Central Luzon)	2367bn
Region VII (Central Visayas)	1406bn
Region VI (Western Visayas)	1134bn

TOP 5 Growth Rate

Region	Sum of Growth Rate
Region VI (Western Visayas)	9.30 %
Region III (Central Luzon)	8.10 %
Region IV-A (CALABARZON)	7.80 %
Region VII (Central Visayas)	7.60 %
National Capital Region - Manila (NCR)	7.20 %