

HR DASHBOARD

Education Field

All

Employee Count

1470

Attrition Count

237

Active Employees

1233


Attrition Rate

16.12%

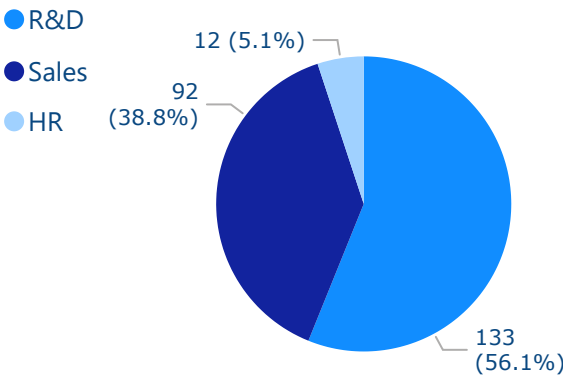
Avg Age

37

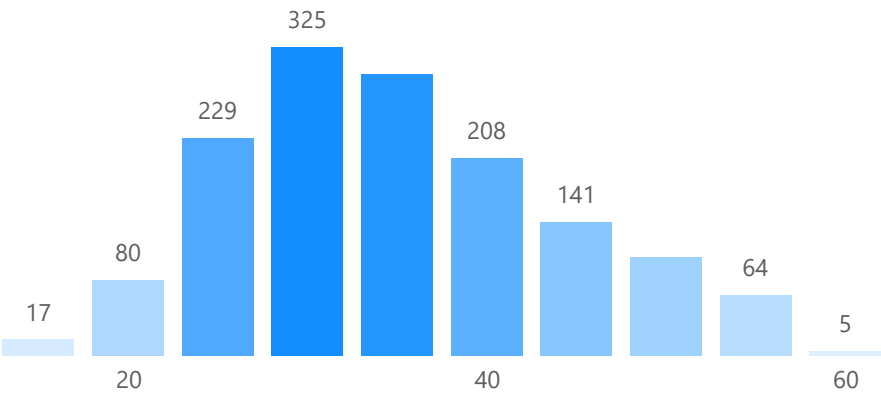
Attrition by Gender



Sum of Attrition Count by Department

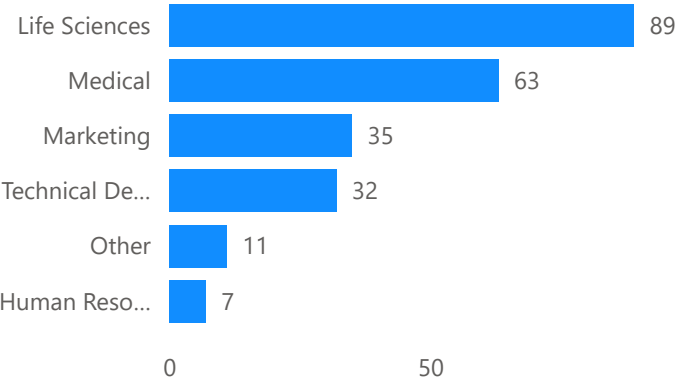


Sum of Employee Count by Age (bins)

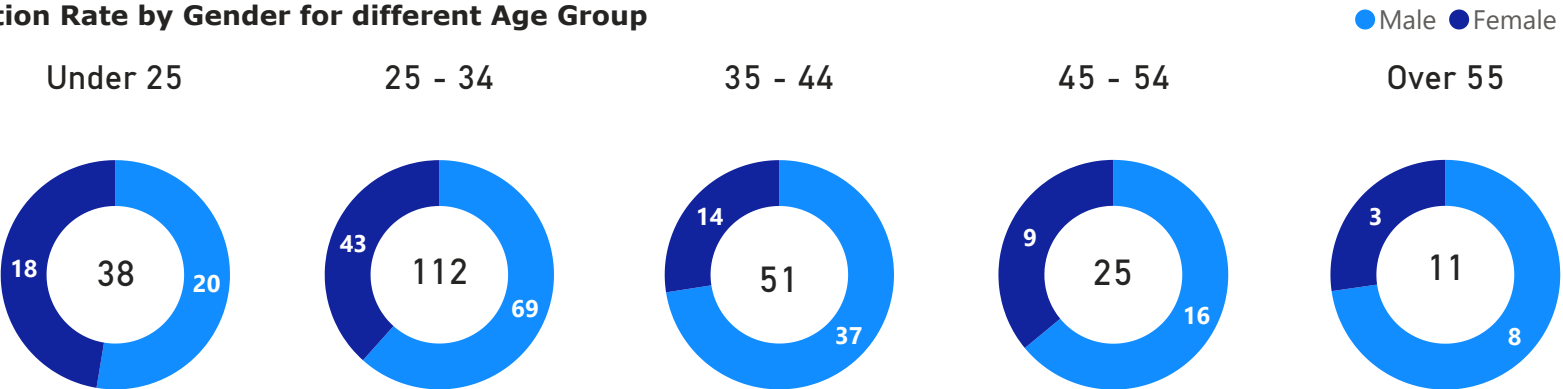


Job Role	1	2	3	4	Total
Sales Representative	12	21	27	23	83
Sales Executive	69	54	91	112	326
Research Scientist	54	53	90	95	292
Research Director	15	16	27	22	80
Manufacturing Director	26	32	49	38	145
Manager	21	21	27	33	102
Laboratory Technician	56	48	75	80	259
Human Resources	10	16	13	13	52
Healthcare Representative	26	19	43	43	131
Total	289	280	442	459	1470

Education Field wise Attrition



Attrition Rate by Gender for different Age Group



● Sum of Employee Co... ● Active Employees ● Sum of Attrition Count

