

Cucumber Report

Sep 9, 2023, 10:39:23 AM

Start : Sep 09, 10:38:07.181 AM

End : Sep 09, 10:39:22.830 AM

Duration : 1 m 15.649 s

Features

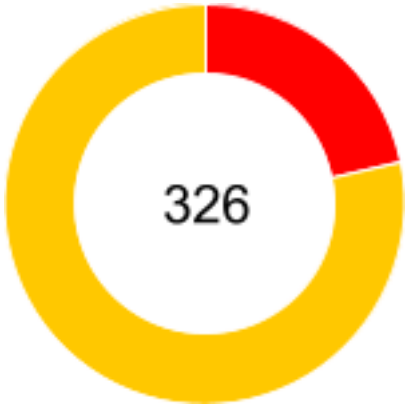
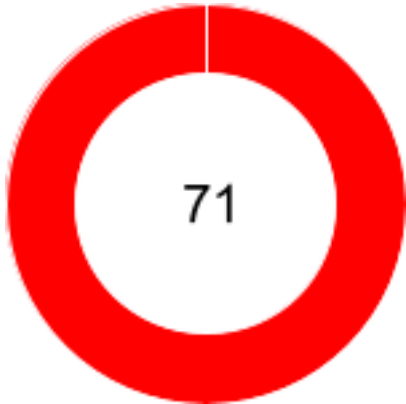
Scenarios

Steps

PASSED - 0
FAILED - 2
SKIPPED - 0

PASSED - 0
FAILED - 71
SKIPPED - 0

PASSED - 0
FAILED - 71
SKIPPED - 255



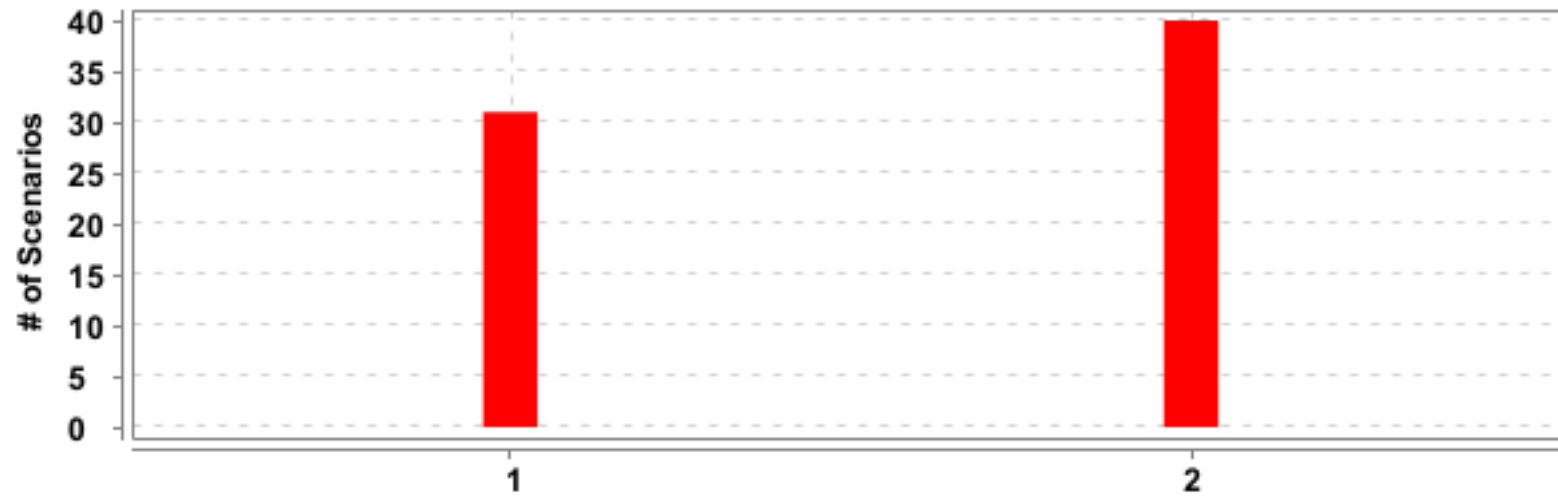
Feature		Scenario				Step			
Name	Duration	T	P	F	S	T	P	F	S
<u>Student</u>	34.340 s	31	0	31	0	124	0	31	93
<u>User</u>	41.280 s	40	0	40	0	202	0	40	162

Tag	Scenario				Feature			
Name	T	P	F	S	T	P	F	S
@TestStudent1	1	0	1	0	1	0	1	0
@Student	31	0	31	0	1	0	1	0
@TestStudent2	1	0	1	0	1	0	1	0
@TestStudent3	1	0	1	0	1	0	1	0
@TestStudent4	1	0	1	0	1	0	1	0
@TestStudent5	1	0	1	0	1	0	1	0
@TestStudent6	1	0	1	0	1	0	1	0
@TestStudent7	1	0	1	0	1	0	1	0
@TestStudent8	1	0	1	0	1	0	1	0
@TestStudent9	1	0	1	0	1	0	1	0
@TestStudent10	1	0	1	0	1	0	1	0
@TestStudent11	1	0	1	0	1	0	1	0
@TestStudent12	1	0	1	0	1	0	1	0
@TestStudent13	1	0	1	0	1	0	1	0
@TestStudent14	1	0	1	0	1	0	1	0
@TestStudent15	1	0	1	0	1	0	1	0
@TestStudent16	1	0	1	0	1	0	1	0

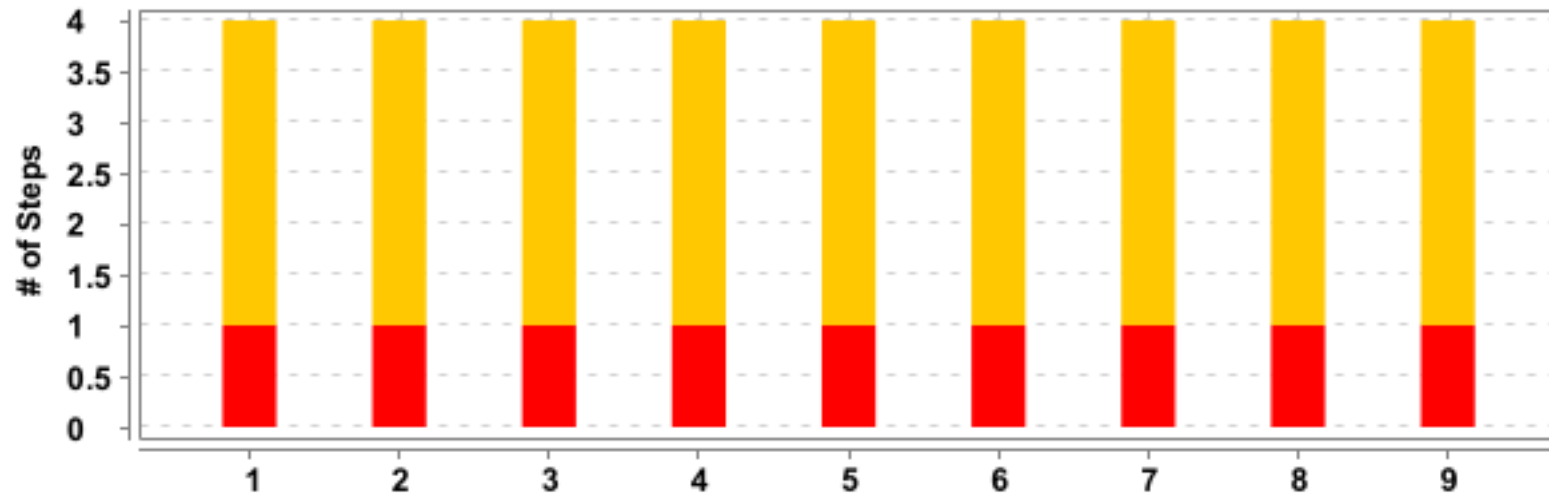
Tag	Scenario				Feature			
Name	T	P	F	S	T	P	F	S
@TestStudent17	1	0	1	0	1	0	1	0
@TestStudent18	1	0	1	0	1	0	1	0
@TestStudent19	1	0	1	0	1	0	1	0
@TestStudent20	1	0	1	0	1	0	1	0
@TestStudent21	1	0	1	0	1	0	1	0
@TestStudent22	1	0	1	0	1	0	1	0
@TestStudent23	1	0	1	0	1	0	1	0
@TestStudent24	1	0	1	0	1	0	1	0
@TestStudent25	1	0	1	0	1	0	1	0
@TestStudent26	1	0	1	0	1	0	1	0
@TestStudent27	1	0	1	0	1	0	1	0
@TestStudent28	1	0	1	0	1	0	1	0
@TestStudent29	1	0	1	0	1	0	1	0
@TestStudent30	1	0	1	0	1	0	1	0
@TestStudent31	1	0	1	0	1	0	1	0
@TestUser1	2	0	2	0	1	0	1	0
@User	40	0	40	0	1	0	1	0

Tag	Scenario				Feature			
Name	T	P	F	S	T	P	F	S
@TestUser2	2	0	2	0	1	0	1	0
@TestUser3	2	0	2	0	1	0	1	0
@TestUser4	2	0	2	0	1	0	1	0
@TestUser5	2	0	2	0	1	0	1	0
@TestUser6	2	0	2	0	1	0	1	0
@TestUser7	2	0	2	0	1	0	1	0
@TestUser8	2	0	2	0	1	0	1	0
@TestUser9	2	0	2	0	1	0	1	0
@TestUser10	2	0	2	0	1	0	1	0
@TestUser11	2	0	2	0	1	0	1	0
@TestUser12	2	0	2	0	1	0	1	0
@TestUser13	1	0	1	0	1	0	1	0
@TestUser14	1	0	1	0	1	0	1	0
@TestUser15	1	0	1	0	1	0	1	0
@TestUser16	1	0	1	0	1	0	1	0
@TestUser17	1	0	1	0	1	0	1	0
@TestUser18	1	0	1	0	1	0	1	0

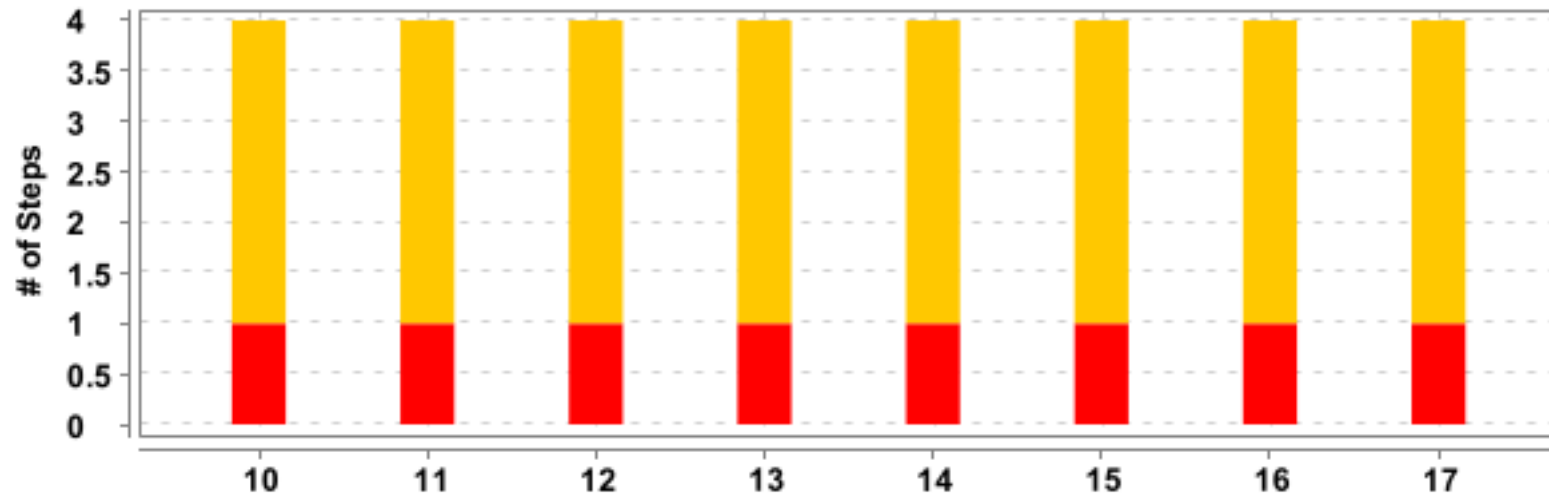
Tag	Scenario				Feature			
Name	T	P	F	S	T	P	F	S
@TestUser19	1	0	1	0	1	0	1	0
@TestUser20	1	0	1	0	1	0	1	0
@TestUser21	1	0	1	0	1	0	1	0
@TestUser22	1	0	1	0	1	0	1	0
@TestUser23	1	0	1	0	1	0	1	0
@TestUser24	1	0	1	0	1	0	1	0
@TestUser25	1	0	1	0	1	0	1	0
@TestUser26	1	0	1	0	1	0	1	0
@TestUser27	1	0	1	0	1	0	1	0
@TestUser28	1	0	1	0	1	0	1	0



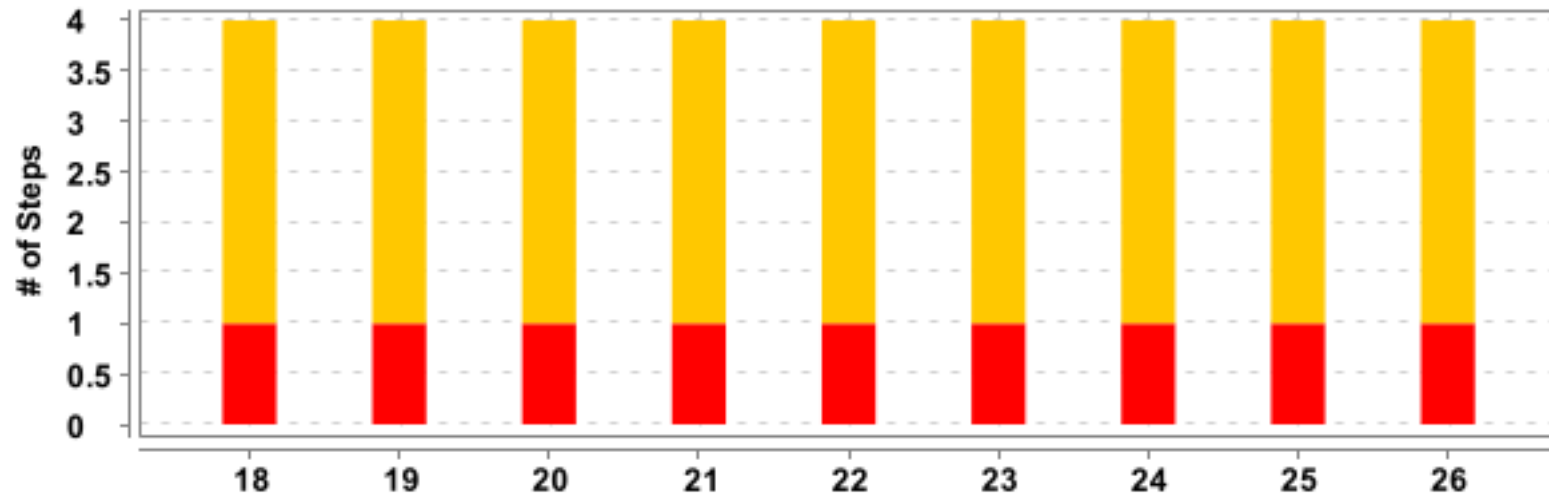
#	Feature Name	T	P	F	S	Duration
1	<u>Student</u>	31	0	31	0	34.340 s
2	<u>User</u>	40	0	40	0	41.280 s



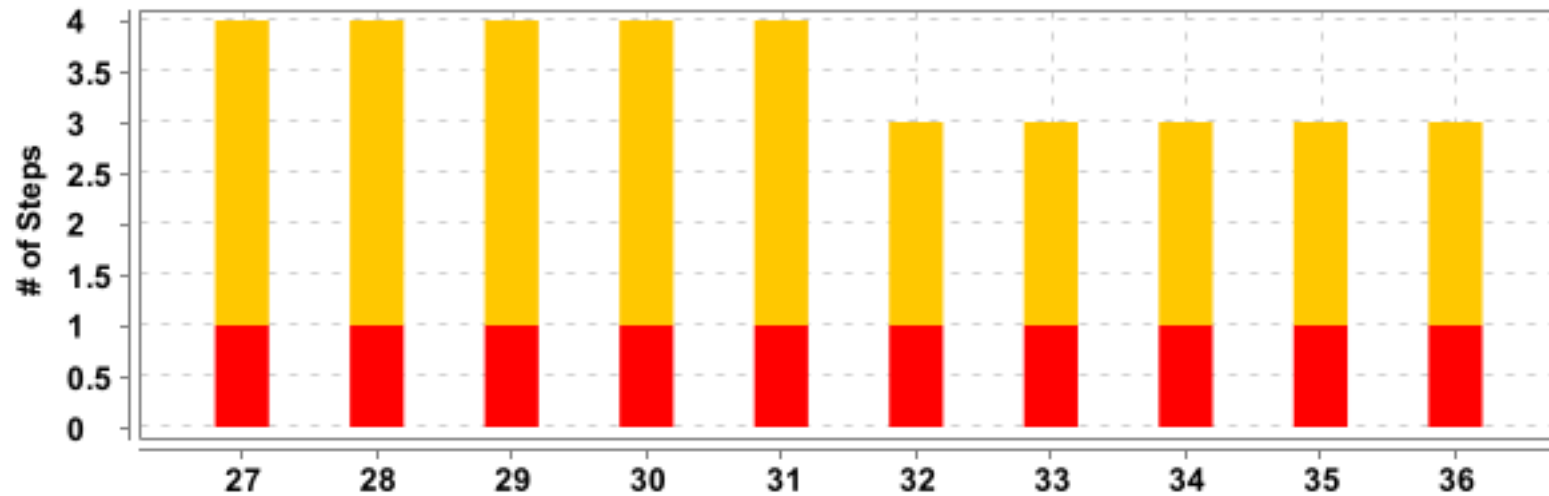
#	Feature Name	Scenario Name	T	P	F	S	Duration
1	<u>Student</u>	<u>Validate the title of the page</u>	4	0	1	3	2.172 s
2	<u>Student</u>	<u>Validate response time from dashboard page to student page</u>	4	0	1	3	0.933 s
3	<u>Student</u>	<u>Validate the broken link</u>	4	0	1	3	1.195 s
4	<u>Student</u>	<u>Verify LMS title</u>	4	0	1	3	1.120 s
5	<u>Student</u>	<u>Verify the alignment of the Student detail title</u>	4	0	1	3	0.976 s
6	<u>Student</u>	<u>Validate drop down is present in the page</u>	4	0	1	3	1.058 s
7	<u>Student</u>	<u>Validate search bar in select student name drop down</u>	4	0	1	3	1.038 s
8	<u>Student</u>	<u>Validate search bar in select batch id drop down</u>	4	0	1	3	0.942 s
9	<u>Student</u>	<u>Validate text spelling student name</u>	4	0	1	3	0.925 s



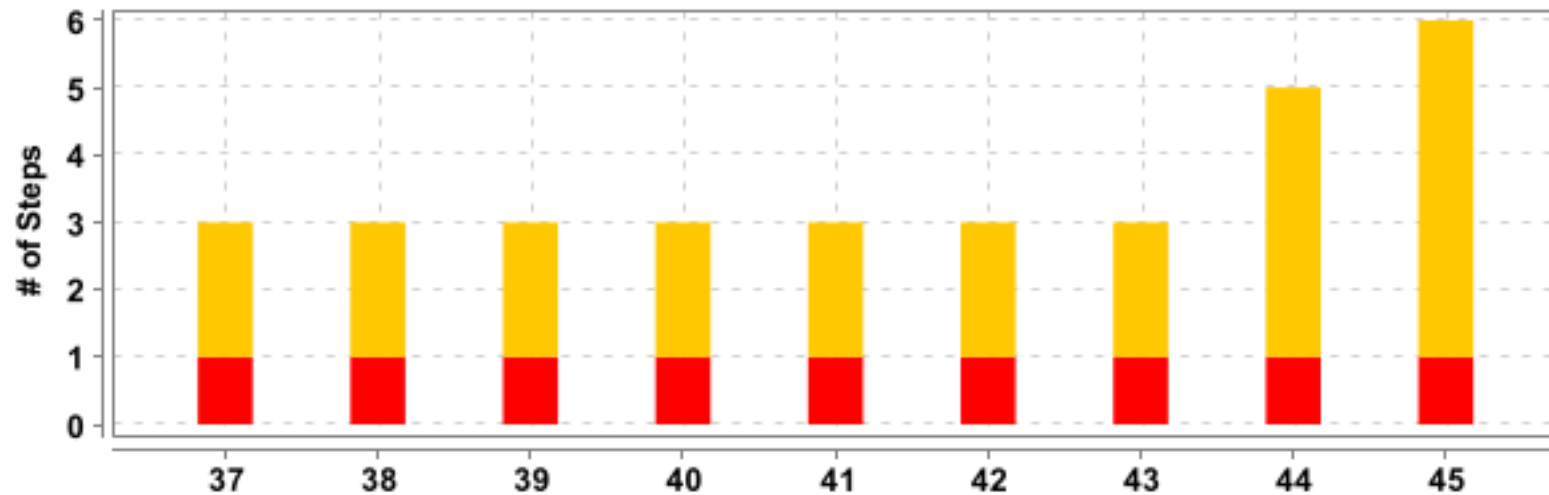
#	Feature Name	Scenario Name	T	P	F	S	Duration
10	<u>Student</u>	<u>Validate text spelling select batch id</u>	4	0	1	3	0.972 s
11	<u>Student</u>	<u>Validate only numbers inside select batch id</u>	4	0	1	3	0.956 s
12	<u>Student</u>	<u>Validate gray color in student name drop down</u>	4	0	1	3	1.028 s
13	<u>Student</u>	<u>Validate gray color in student name drop down</u>	4	0	1	3	1.080 s
14	<u>Student</u>	<u>Validate first drop down label is select student name</u>	4	0	1	3	1.089 s
15	<u>Student</u>	<u>Validate second drop down label is select batch id</u>	4	0	1	3	1.075 s
16	<u>Student</u>	<u>Validate scroll down inside student name dropdown</u>	4	0	1	3	1.065 s
17	<u>Student</u>	<u>Validate scroll down inside batch id dropdown</u>	4	0	1	3	0.970 s



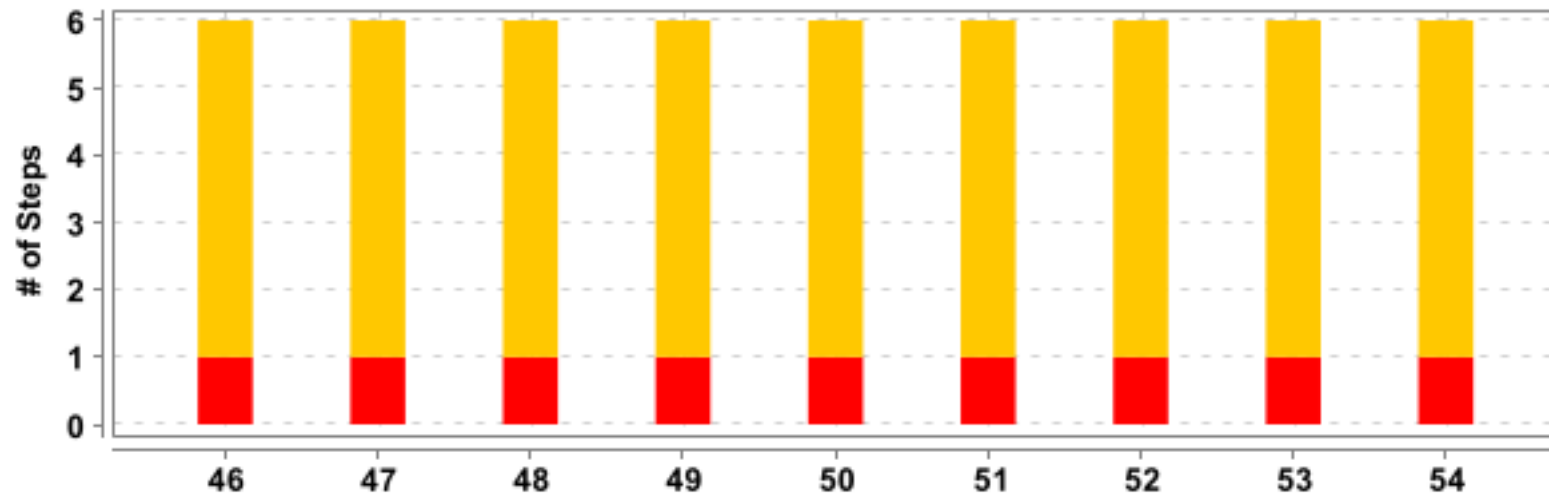
#	Feature Name	Scenario Name	T	P	F	S	Duration
18	<u>Student</u>	<u>Validate select student name is fading</u>	4	0	1	3	1.072 s
19	<u>Student</u>	<u>Validate select batch id is fading</u>	4	0	1	3	1.042 s
20	<u>Student</u>	<u>Validate select student name using search box</u>	4	0	1	3	1.076 s
21	<u>Student</u>	<u>Validate select batch id using search box</u>	4	0	1	3	1.005 s
22	<u>Student</u>	<u>Validate selecting only student name will not display any details</u>	4	0	1	3	1.096 s
23	<u>Student</u>	<u>Validate selecting only batch id will not display any details</u>	4	0	1	3	0.994 s
24	<u>Student</u>	<u>Validate selecting student name and batch id</u>	4	0	1	3	0.909 s
25	<u>Student</u>	<u>Program link on navigation bar</u>	4	0	1	3	1.910 s
26	<u>Student</u>	<u>Batch link on navigation bar</u>	4	0	1	3	0.951 s



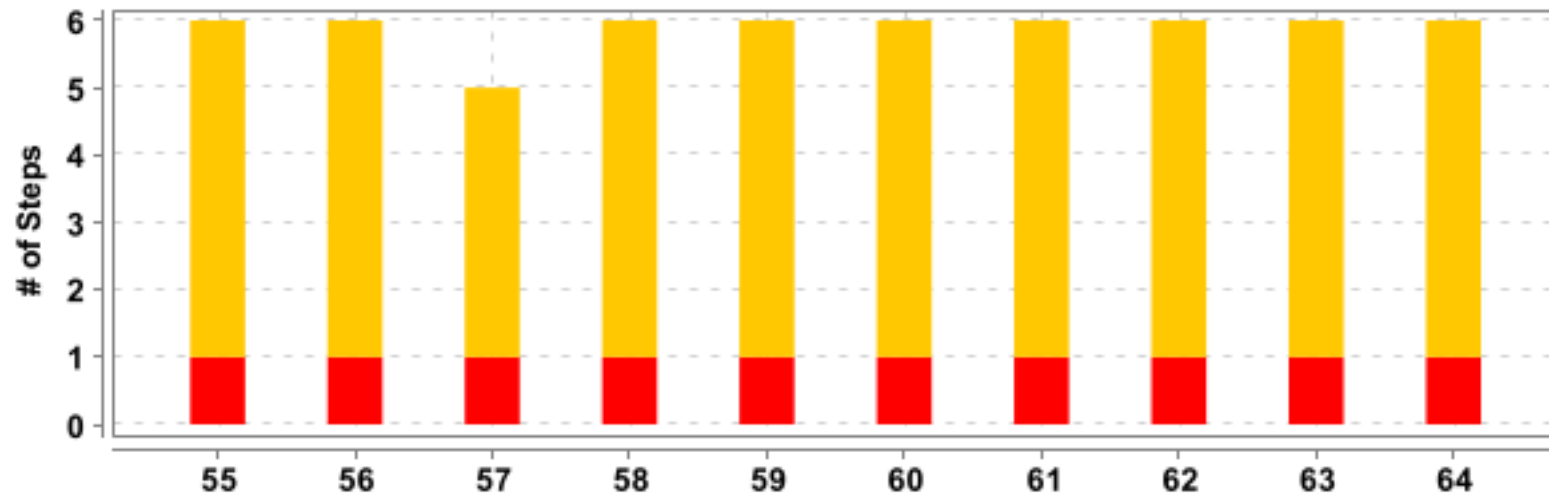
#	Feature Name	Scenario Name	T	P	F	S	Duration
27	<u>Student</u>	<u>Class link on navigation bar</u>	4	0	1	3	1.056 s
28	<u>Student</u>	<u>User link on navigation bar</u>	4	0	1	3	1.060 s
29	<u>Student</u>	<u>Assignment link on navigation bar</u>	4	0	1	3	1.115 s
30	<u>Student</u>	<u>Attendance link on navigation bar</u>	4	0	1	3	1.037 s
31	<u>Student</u>	<u>Logout link on navigation bar</u>	4	0	1	3	1.058 s
32	<u>User</u>	<u>Validate landing in User page</u>	3	0	1	2	1.084 s
33	<u>User</u>	<u>Validate header in the User Page</u>	3	0	1	2	1.061 s
34	<u>User</u>	<u>Validate pagination in the User Page</u>	3	0	1	2	1.070 s
35	<u>User</u>	<u>Validate data table headers in the User Page</u>	3	0	1	2	1.066 s
36	<u>User</u>	<u>Validate Delete button in User Page</u>	3	0	1	2	1.127 s



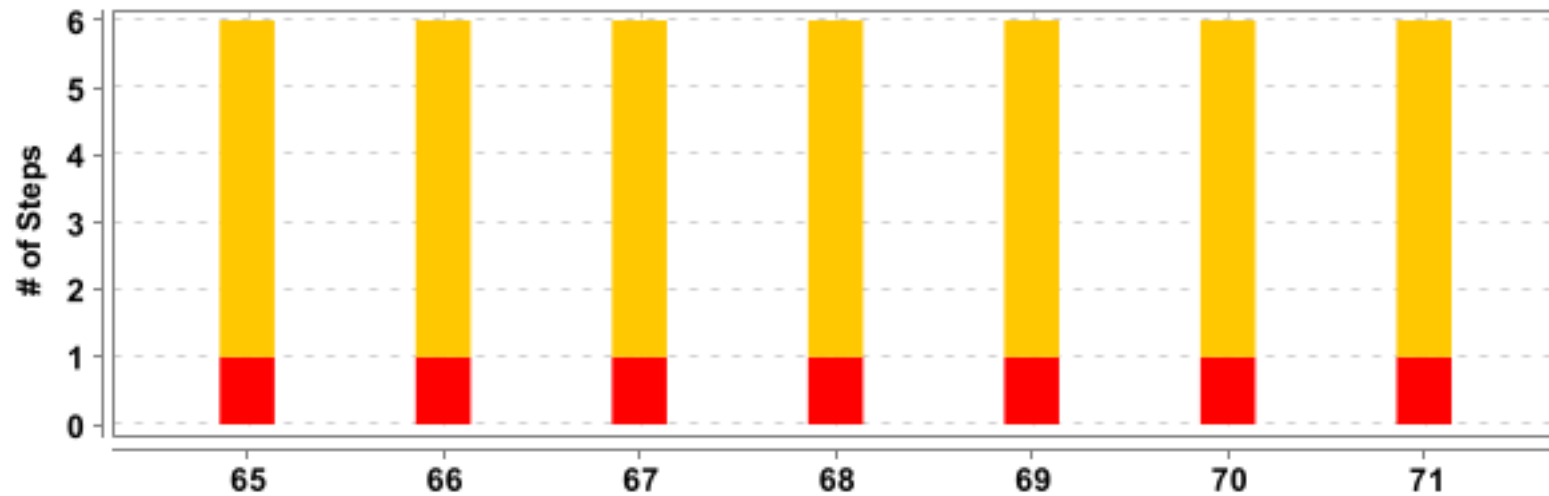
#	Feature Name	Scenario Name	T	P	F	S	Duration
37	<u>User</u>	<u>Validate "+ A New user" button in User Page</u>	3	0	1	2	1.037 s
38	<u>User</u>	<u>Validate "+ Assign staff" button in User page</u>	3	0	1	2	0.915 s
39	<u>User</u>	<u>Validate search box in User page</u>	3	0	1	2	1.037 s
40	<u>User</u>	<u>Validate data rows</u>	3	0	1	2	1.036 s
41	<u>User</u>	<u>Validate data rows</u>	3	0	1	2	0.997 s
42	<u>User</u>	<u>Validate data rows</u>	3	0	1	2	1.029 s
43	<u>User</u>	<u>Validate pop up for adding user</u>	3	0	1	2	1.022 s
44	<u>User</u>	<u>Check if the fields exist in pop</u>	5	0	1	4	1.058 s
45	<u>User</u>	<u>Check if Middle name, linkedIn url, email, user comments. under graduate,post graduate,time zone are optional</u>	6	0	1	5	0.974 s



#	Feature Name	Scenario Name	T	P	F	S	Duration
46	<u>User</u>	<u>Check if the program details are added in data table</u>	6	0	1	5	0.906 s
47	<u>User</u>	<u>Check for error messages for invalid fields</u>	6	0	1	5	0.970 s
48	<u>User</u>	<u>Check for error messages for mandatory fields</u>	6	0	1	5	0.997 s
49	<u>User</u>	<u>Validate row level edit icon</u>	6	0	1	5	0.984 s
50	<u>User</u>	<u>Check if the fields are updated</u>	6	0	1	5	1.040 s
51	<u>User</u>	<u>Check if the update throws error with invalid values</u>	6	0	1	5	1.062 s
52	<u>User</u>	<u>Check if you get error message when mandatory fields are erased</u>	6	0	1	5	1.063 s
53	<u>User</u>	<u>Check if description field is optional in update</u>	6	0	1	5	1.017 s
54	<u>User</u>	<u>Validate row level delete icon</u>	6	0	1	5	1.003 s


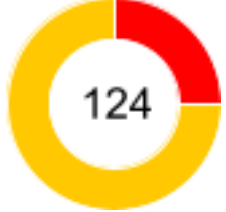


#	Feature Name	Scenario Name	T	P	F	S	Duration
55	<u>User</u>	<u>Validate accept alert</u>	6	0	1	5	1.053 s
56	<u>User</u>	<u>Validate reject alert</u>	6	0	1	5	0.968 s
57	<u>User</u>	<u>Validate the delete icon below the header</u>	5	0	1	4	1.003 s
58	<u>User</u>	<u>Check for single row delete</u>	6	0	1	5	0.957 s
59	<u>User</u>	<u>Check for multi row delete</u>	6	0	1	5	1.053 s
60	<u>User</u>	<u>Validate landing in User page</u>	6	0	1	5	0.999 s
61	<u>User</u>	<u>Validate header in the User Page</u>	6	0	1	5	1.014 s
62	<u>User</u>	<u>Validate pagination in the User Page</u>	6	0	1	5	1.034 s
63	<u>User</u>	<u>Validate data table headers in the User Page</u>	6	0	1	5	0.987 s
64	<u>User</u>	<u>Validate Delete button in User Page</u>	6	0	1	5	1.102 s

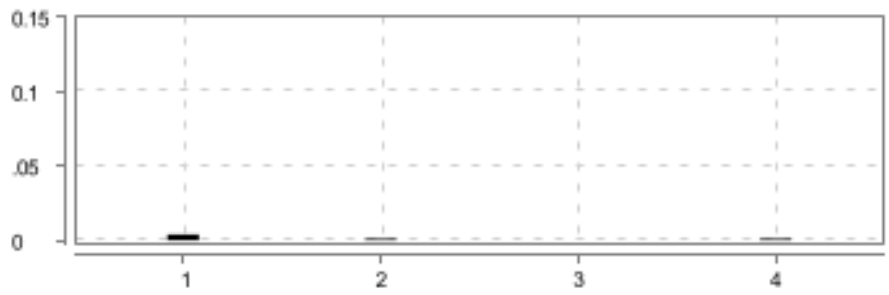



#	Feature Name	Scenario Name	T	P	F	S	Duration
65	<u>User</u>	<u>Validate "+ A New user" button in User Page</u>	6	0	1	5	1.048 s
66	<u>User</u>	<u>Validate "+ Assign staff" button in User page</u>	6	0	1	5	1.007 s
67	<u>User</u>	<u>Validate search box in User page</u>	6	0	1	5	1.063 s
68	<u>User</u>	<u>Validate data rows</u>	6	0	1	5	0.959 s
69	<u>User</u>	<u>Validate data rows</u>	6	0	1	5	1.000 s
70	<u>User</u>	<u>Validate data rows</u>	6	0	1	5	1.097 s
71	<u>User</u>	<u>Validate pop up for adding user</u>	6	0	1	5	0.997 s

Student

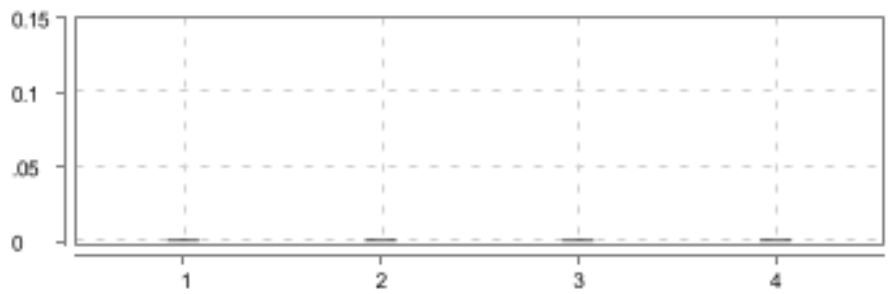

FAILED	DURATION - 34.340 s	Scenarios Total - 31 Pass - 0 Fail - 31 Skip - 0		Steps Total - 124 Pass - 0 Fail - 31 Skip - 93	
/ 10:38:07.181 AM // 10:38:41.521 AM /					

Validate the title of the page

FAILED	DURATION - 2.172 s		Steps Total - 4 Pass - 0 Fail - 1 Skip - 3	
/ 10:38:07.184 AM // 10:38:09.356 AM /				
Student				
@TestStudent1 @Student				

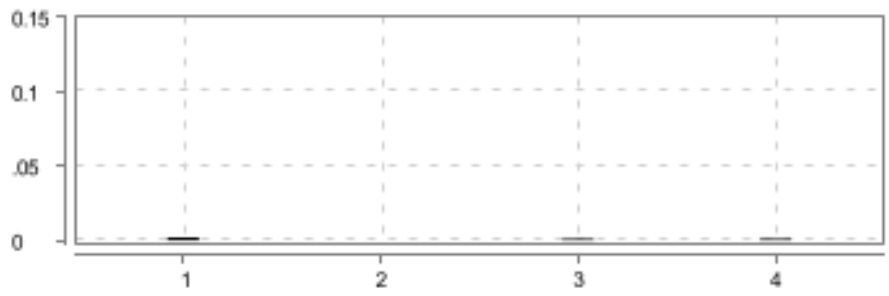
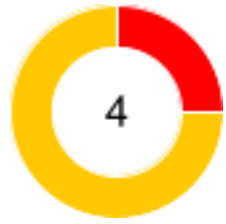
#	Step / Hook Details	Status	Duration
1	Given Logged on the LMS portal as Admin	FAILED	0.004 s
	Step undefined		
2	Given Admin is on dashboard page after Login	SKIPPED	0.001 s
3	When Admin clicks "Student" on the navigation bar	SKIPPED	0.000 s
4	Then Admin should see the Student details Page Title	SKIPPED	0.001 s

Validate response time from dashboard page to student page

FAILED	DURATION - 0.933 s		Steps Total - 4 Pass - 0 Fail - 1 Skip - 3	
/ 10:38:09.421 AM // 10:38:10.354 AM /				
Student				
@Student @TestStudent2				

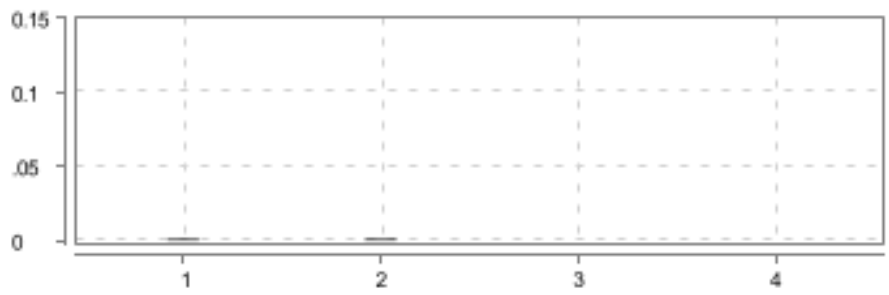
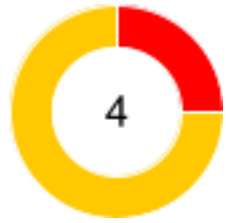
#	Step / Hook Details	Status	Duration
1	Given Logged on the LMS portal as Admin	FAILED	0.001 s
	Step undefined		
2	Given Admin is on dashboard page after Login	SKIPPED	0.001 s
3	When Admin clicks "Student" on the navigation bar	SKIPPED	0.001 s
4	Then Maximum navigation time in milliseconds, defaults to 30 seconds	SKIPPED	0.001 s

Validate the broken link

FAILED	DURATION - 1.195 s		Steps Total - 4 Pass - 0 Fail - 1 Skip - 3	
/ 10:38:10.370 AM // 10:38:11.565 AM /				
Student				
@Student @TestStudent3				

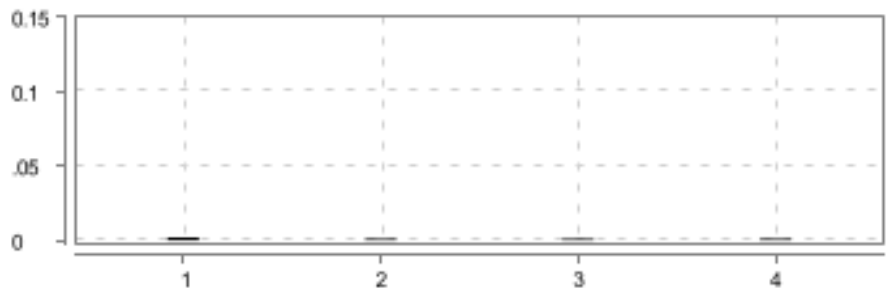
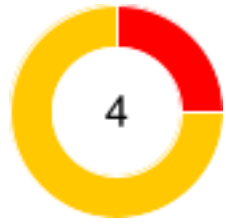
#	Step / Hook Details	Status	Duration
1	Given Logged on the LMS portal as Admin	FAILED	0.002 s
	Step undefined		
2	Given Admin is on dashboard page after Login	SKIPPED	0.000 s
3	When Admin clicks "Student" on the navigation bar	SKIPPED	0.001 s
4	Then HTTP response >= 400. Then the link is broken	SKIPPED	0.001 s

Verify LMS title

FAILED	DURATION - 1.120 s		Steps Total - 4 Pass - 0 Fail - 1 Skip - 3	
/ 10:38:11.583 AM // 10:38:12.703 AM /				
Student				
@Student @TestStudent4				

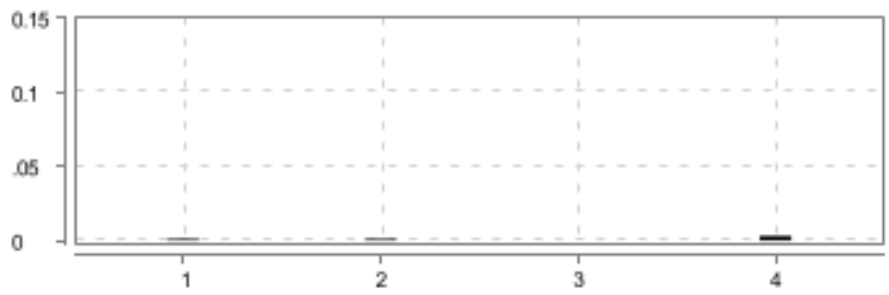
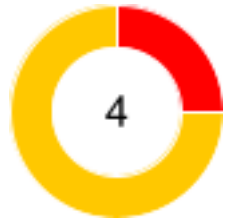
#	Step / Hook Details	Status	Duration
1	Given Logged on the LMS portal as Admin	FAILED	0.001 s
	Step undefined		
2	Given Admin is on dashboard page after Login	SKIPPED	0.001 s
3	When Admin clicks "Student" on the navigation bar	SKIPPED	0.000 s
4	Then Admin should see LMS -Learning management system as title	SKIPPED	0.000 s

Verify the alignment of the Student detail title

FAILED	DURATION - 0.976 s		Steps Total - 4 Pass - 0 Fail - 1 Skip - 3	
/ 10:38:12.713 AM // 10:38:13.689 AM /				
Student				
@Student @TestStudent5				

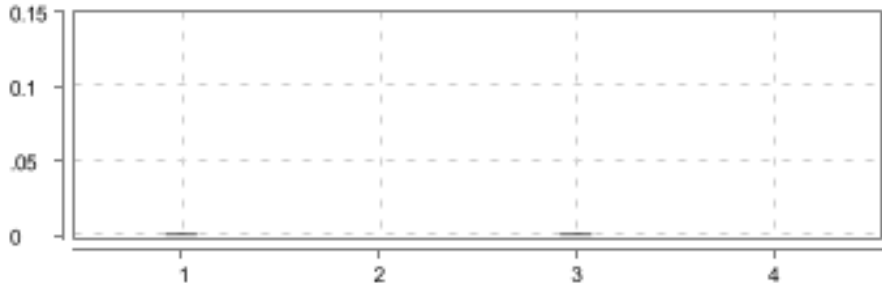

#	Step / Hook Details	Status	Duration
1	Given Logged on the LMS portal as Admin	FAILED	0.002 s
	Step undefined		
2	Given Admin is on dashboard page after Login	SKIPPED	0.001 s
3	When Admin clicks "Student" on the navigation bar	SKIPPED	0.001 s
4	Then Student Detail title should be in centre of the page	SKIPPED	0.001 s

Validate drop down is present in the page

FAILED	DURATION - 1.058 s		Steps Total - 4 Pass - 0 Fail - 1 Skip - 3	
/ 10:38:13.700 AM // 10:38:14.758 AM /				
Student				
@Student @TestStudent6				

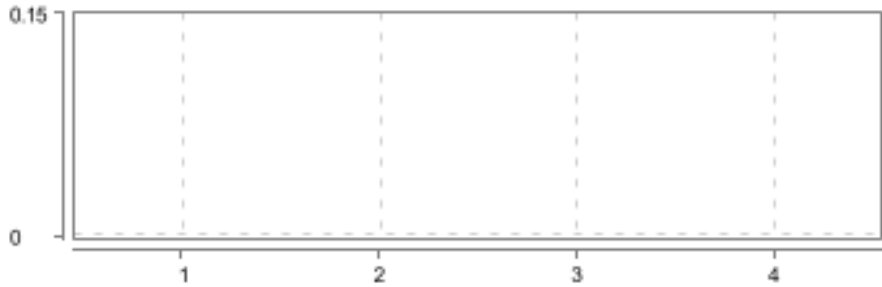
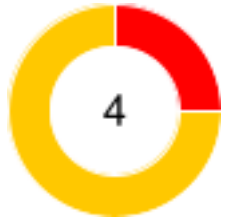
#	Step / Hook Details	Status	Duration
1	Given Logged on the LMS portal as Admin Step undefined	FAILED	0.001 s
2	Given Admin is on dashboard page after Login	SKIPPED	0.001 s
3	When Admin clicks "Student" on the navigation bar	SKIPPED	0.000 s
4	Then 2 dropdowns should be present in the page	SKIPPED	0.003 s

Validate search bar in select student name drop down

FAILED	DURATION - 1.038 s		Steps Total - 4 Pass - 0 Fail - 1 Skip - 3	
/ 10:38:14.769 AM // 10:38:15.807 AM /				
Student				
@Student @TestStudent7				

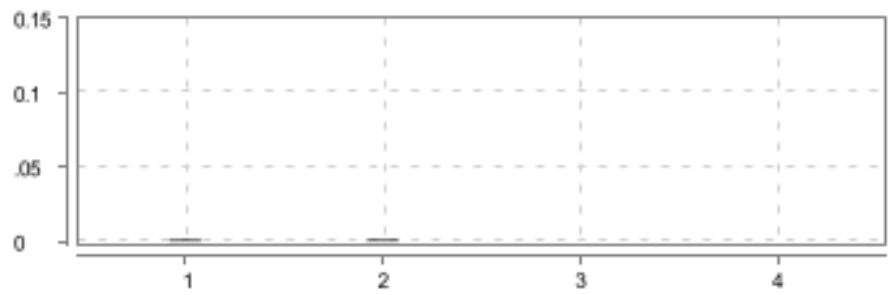
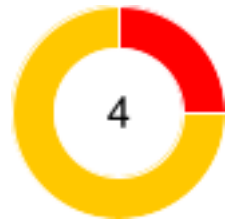
#	Step / Hook Details	Status	Duration
1	Given Logged on the LMS portal as Admin Step undefined	FAILED	0.001 s
2	Given Admin is on dashboard page after Login	SKIPPED	0.000 s
3	When Admin clicks "Student" on the navigation bar	SKIPPED	0.001 s
4	Then Admin should see search box inside the drop down	SKIPPED	0.000 s

Validate search bar in select batch id drop down

FAILED	DURATION - 0.942 s		Steps Total - 4 Pass - 0 Fail - 1 Skip - 3	
/ 10:38:15.817 AM // 10:38:16.759 AM /				
Student				
@Student @TestStudent8				

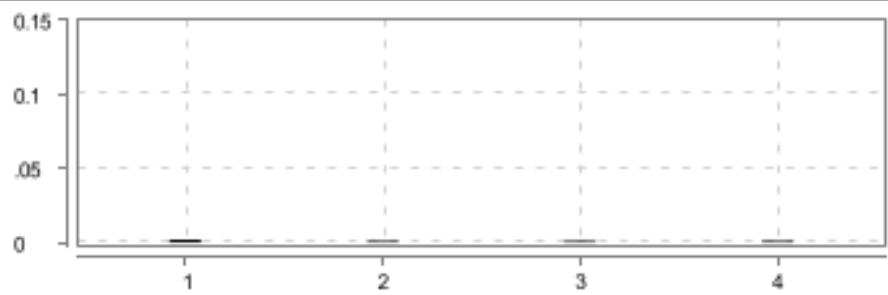
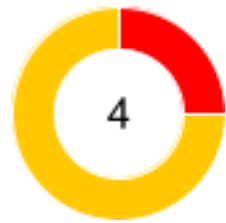
#	Step / Hook Details	Status	Duration
1	Given Logged on the LMS portal as Admin Step undefined	FAILED	0.000 s
2	Given Admin is on dashboard page after Login	SKIPPED	0.000 s
3	When Admin clicks "Student" on the navigation bar	SKIPPED	0.000 s
4	Then Admin should see search box inside batch id drop down	SKIPPED	0.000 s

Validate text spelling student name

FAILED		DURATION - 0.925 s			Steps Total - 4 Pass - 0 Fail - 1 Skip - 3	
/ 10:38:16.766 AM // 10:38:17.691 AM /						
Student						
@Student @TestStudent9						

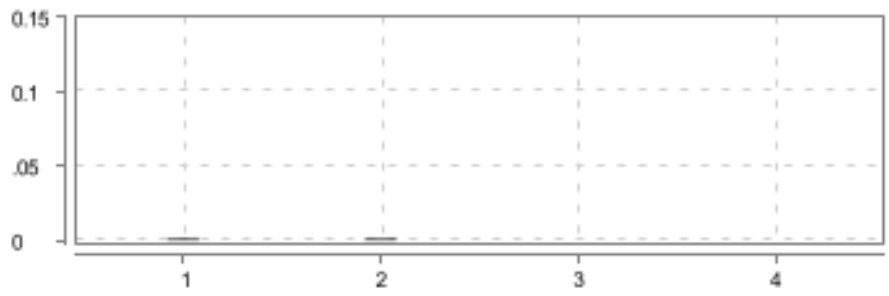
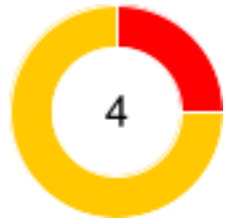
#	Step / Hook Details	Status	Duration
1	Given Logged on the LMS portal as Admin Step undefined	FAILED	0.001 s
2	Given Admin is on dashboard page after Login	SKIPPED	0.001 s
3	When Admin clicks "Student" on the navigation bar	SKIPPED	0.000 s
4	Then Admin should see correct spelling select student name	SKIPPED	0.000 s

Validate text spelling select batch id

FAILED		DURATION - 0.972 s			Steps Total - 4 Pass - 0 Fail - 1 Skip - 3			
/ 10:38:17.701 AM // 10:38:18.673 AM /								
Student								
@TestStudent10 @Student								

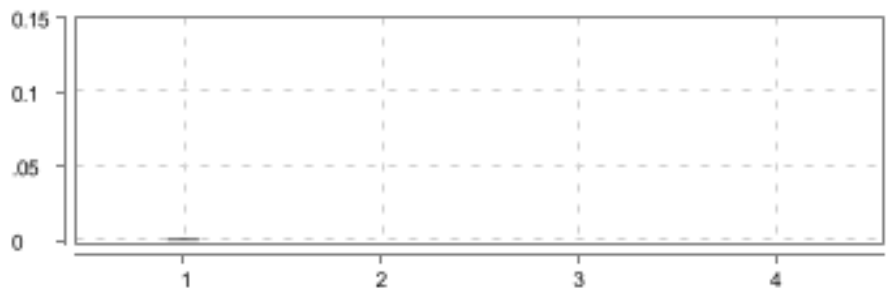
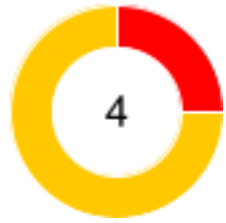
#	Step / Hook Details	Status	Duration
1	Given Logged on the LMS portal as Admin	FAILED	0.002 s
	Step undefined		
2	Given Admin is on dashboard page after Login	SKIPPED	0.001 s
3	When Admin clicks "Student" on the navigation bar	SKIPPED	0.001 s
4	Then Admin should see correct spelling select batch id text	SKIPPED	0.001 s

Validate only numbers inside select batch id

FAILED	DURATION - 0.956 s		Steps Total - 4 Pass - 0 Fail - 1 Skip - 3	
/ 10:38:18.688 AM // 10:38:19.644 AM /				
Student				
@Student @TestStudent11				

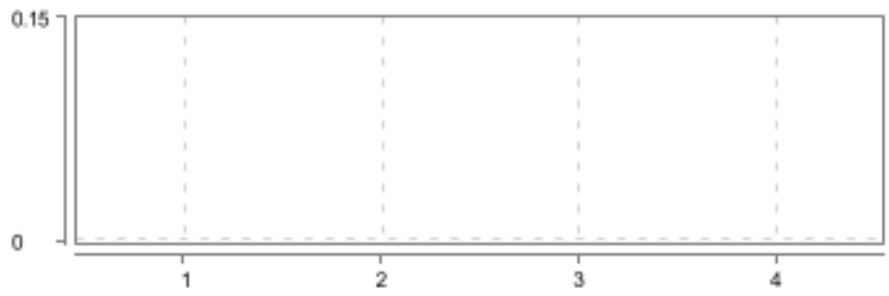
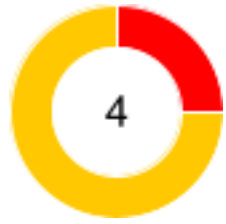
#	Step / Hook Details	Status	Duration
1	Given Logged on the LMS portal as Admin	FAILED	0.001 s
	Step undefined		
2	Given Admin is on dashboard page after Login	SKIPPED	0.001 s
3	When Admin clicks "Student" on the navigation bar	SKIPPED	0.000 s
4	Then Admin should see only numbers inside batch id drop down	SKIPPED	0.000 s

Validate gray color in student name drop down

FAILED	DURATION - 1.028 s		Steps Total - 4 Pass - 0 Fail - 1 Skip - 3	
/ 10:38:19.657 AM // 10:38:20.685 AM /				
Student				
@Student @TestStudent12				

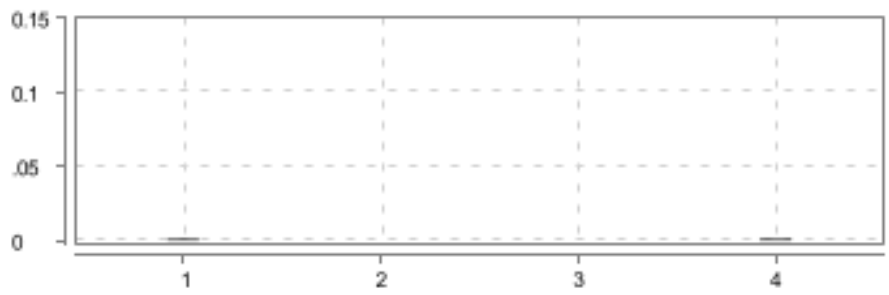
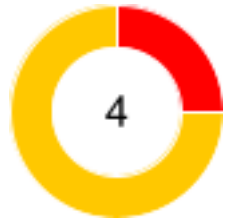
#	Step / Hook Details	Status	Duration
1	Given Logged on the LMS portal as Admin Step undefined	FAILED	0.001 s
2	Given Admin is on dashboard page after Login	SKIPPED	0.000 s
3	When Admin clicks "Student" on the navigation bar	SKIPPED	0.000 s
4	Then Admin should see select student name in gray color	SKIPPED	0.000 s

Validate gray color in student name drop down

FAILED	DURATION - 1.080 s		Steps Total - 4 Pass - 0 Fail - 1 Skip - 3	
/ 10:38:20.691 AM // 10:38:21.771 AM /				
Student				
@Student @TestStudent13				

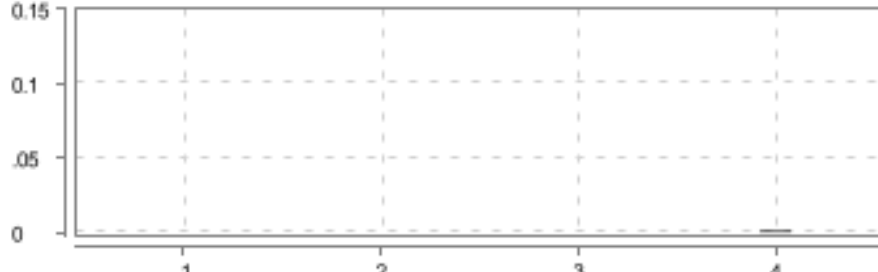

#	Step / Hook Details	Status	Duration
1	Given Logged on the LMS portal as Admin Step undefined	FAILED	0.000 s
2	Given Admin is on dashboard page after Login	SKIPPED	0.000 s
3	When Admin clicks "Student" on the navigation bar	SKIPPED	0.000 s
4	Then Admin should see select batch ID in gray color	SKIPPED	0.000 s

Validate first drop down label is select student name

FAILED	DURATION - 1.089 s		Steps Total - 4 Pass - 0 Fail - 1 Skip - 3	
/ 10:38:21.776 AM // 10:38:22.865 AM /				
Student				
@Student @TestStudent14				



#	Step / Hook Details	Status	Duration
1	Given Logged on the LMS portal as Admin Step undefined	FAILED	0.001 s
2	Given Admin is on dashboard page after Login	SKIPPED	0.000 s
3	When Admin clicks "Student" on the navigation bar	SKIPPED	0.000 s
4	Then Admin should see select student name in first	SKIPPED	0.001 s

Validate second drop down label is select batch id

FAILED	DURATION - 1.075 s		Steps Total - 4 Pass - 0 Fail - 1 Skip - 3	
/ 10:38:22.875 AM // 10:38:23.950 AM /				
Student				
@Student @TestStudent15				

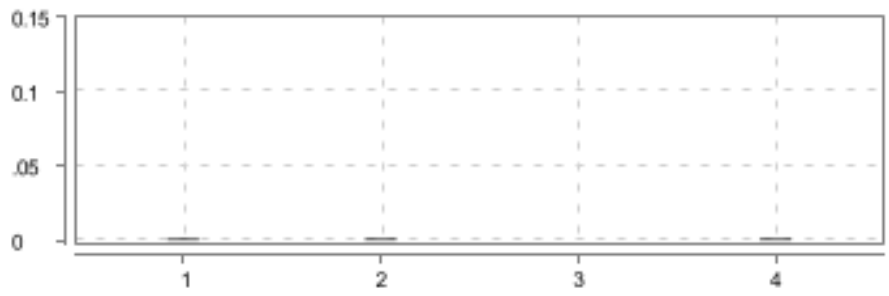
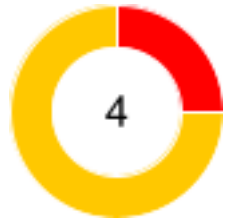
#	Step / Hook Details	Status	Duration
1	Given Logged on the LMS portal as Admin Step undefined	FAILED	0.000 s
2	Given Admin is on dashboard page after Login	SKIPPED	0.000 s
3	When Admin clicks "Student" on the navigation bar	SKIPPED	0.000 s
4	Then Admin should see select batch id in second	SKIPPED	0.001 s

Validate scroll down inside student name dropdown

FAILED	DURATION - 1.065 s		Steps Total - 4 Pass - 0 Fail - 1 Skip - 3	
/ 10:38:23.956 AM // 10:38:25.021 AM /				
Student				
@Student @TestStudent16				

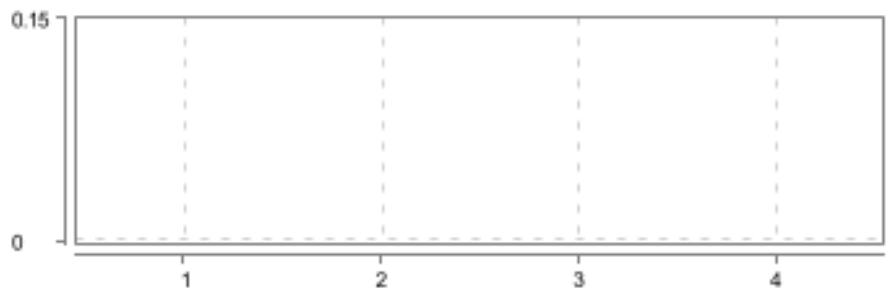
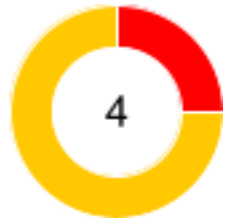
#	Step / Hook Details	Status	Duration
1	Given Logged on the LMS portal as Admin	FAILED	0.000 s
	Step undefined		
2	Given Admin is on dashboard page after Login	SKIPPED	0.000 s
3	When Admin clicks "Student" on the navigation bar	SKIPPED	0.001 s
4	Then Admin should able to scroll down to select the name	SKIPPED	0.001 s

Validate scroll down inside batch id dropdown

FAILED	DURATION - 0.970 s		Steps Total - 4 Pass - 0 Fail - 1 Skip - 3	
/ 10:38:25.033 AM // 10:38:26.003 AM /				
Student				
@Student @TestStudent17				

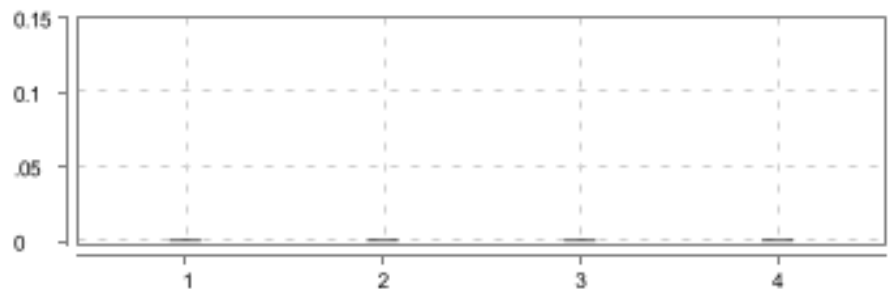
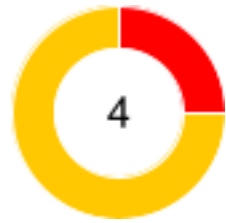
#	Step / Hook Details	Status	Duration
1	Given Logged on the LMS portal as Admin	FAILED	0.001 s
	Step undefined		
2	Given Admin is on dashboard page after Login	SKIPPED	0.001 s
3	When Admin clicks "Student" on the navigation bar	SKIPPED	0.000 s
4	Then Admin should able to scroll down to select the batch id	SKIPPED	0.001 s

Validate select student name is fading

FAILED	DURATION - 1.072 s		Steps Total - 4 Pass - 0 Fail - 1 Skip - 3	
/ 10:38:26.015 AM // 10:38:27.087 AM /				
Student				
@Student @TestStudent18				

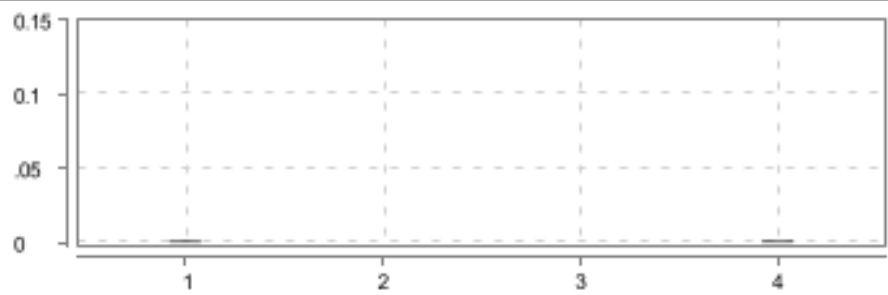
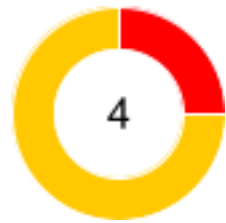
#	Step / Hook Details	Status	Duration
1	Given Admin is logged in and on the student Details page <i>Step undefined</i>	FAILED	0.000 s
2	Given Admin is on student details page	SKIPPED	0.000 s
3	When Admin select student name from the drop down	SKIPPED	0.000 s
4	Then Admin should not see select student name text	SKIPPED	0.000 s

Validate select batch id is fading

FAILED	DURATION - 1.042 s		Steps Total - 4 Pass - 0 Fail - 1 Skip - 3	
/ 10:38:27.091 AM // 10:38:28.133 AM /				
Student				
@Student @TestStudent19				

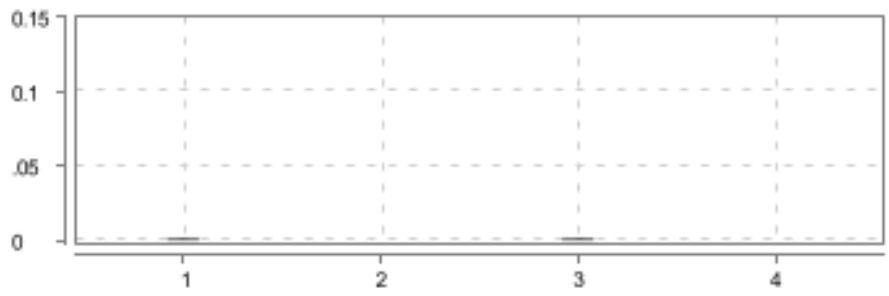
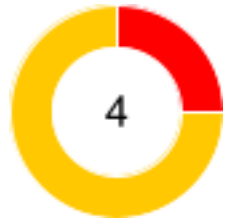
#	Step / Hook Details	Status	Duration
1	Given Admin is logged in and on the student Details page <i>Step undefined</i>	FAILED	0.001 s
2	Given Admin is on student details page	SKIPPED	0.001 s
3	When Admin select batch id from the drop down	SKIPPED	0.001 s
4	Then Admin should not see select batch id text	SKIPPED	0.001 s

Validate select student name using search box

FAILED		DURATION - 1.076 s			Steps Total - 4 Pass - 0 Fail - 1 Skip - 3			
/ 10:38:28.151 AM // 10:38:29.227 AM /								
Student								
@TestStudent20 @Student								

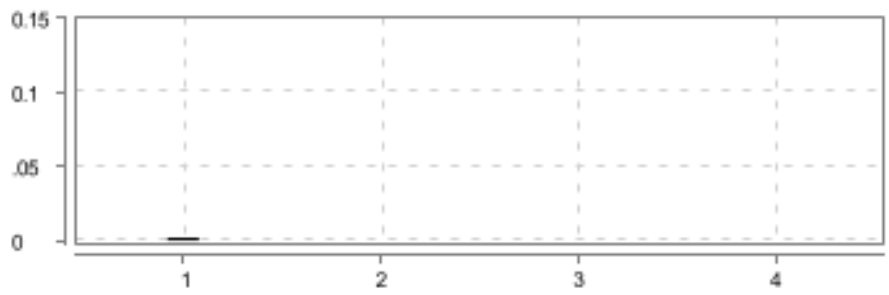
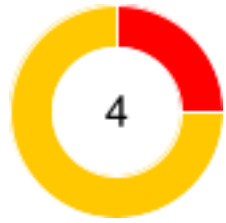
#	Step / Hook Details	Status	Duration
1	Given Admin is logged in and on the student Details page Step undefined	FAILED	0.001 s
2	Given Admin is on student details page	SKIPPED	0.000 s
3	When Admin clicks select student name and enters x alphabet in the search box	SKIPPED	0.000 s
4	Then Admin should see student name start with x is listed below	SKIPPED	0.001 s

Validate select batch id using search box

FAILED	DURATION - 1.005 s		Steps Total - 4 Pass - 0 Fail - 1 Skip - 3	
/ 10:38:29.235 AM // 10:38:30.240 AM /				
Student				
@TestStudent21 @Student				

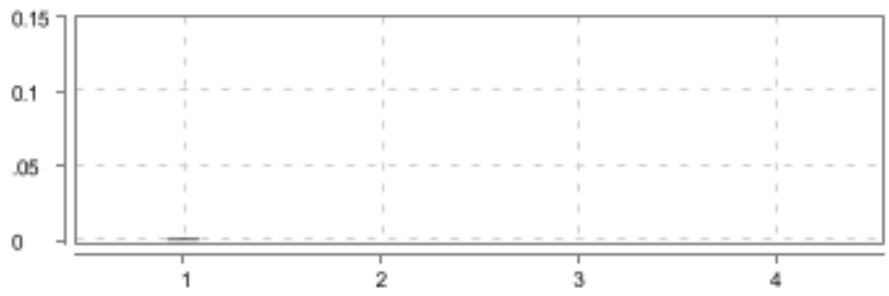
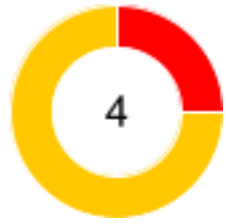
#	Step / Hook Details	Status	Duration
1	Given Admin is logged in and on the student Details page Step undefined	FAILED	0.001 s
2	Given Admin is on student details page	SKIPPED	0.000 s
3	When Admin clicks select batch id and enter x number in the search box	SKIPPED	0.001 s
4	Then Admin should see batch id start with x is listed below	SKIPPED	0.000 s

Validate selecting only student name will not display any details

FAILED	DURATION - 1.096 s		Steps Total - 4 Pass - 0 Fail - 1 Skip - 3	
/ 10:38:30.252 AM // 10:38:31.348 AM /				
Student				
@Student @TestStudent22				

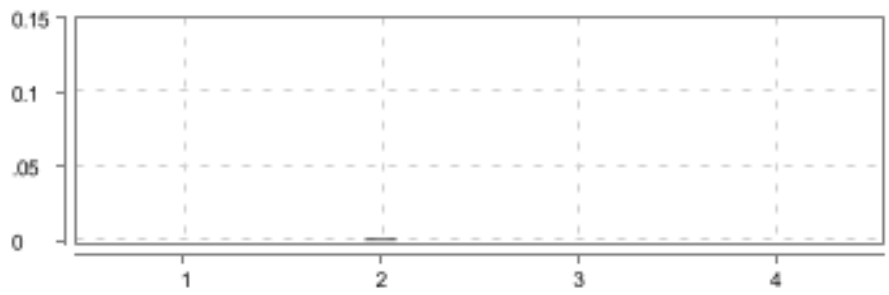
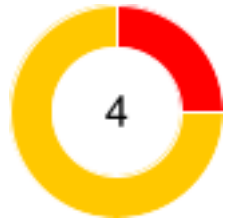
#	Step / Hook Details	Status	Duration
1	Given Admin is logged in and on the student Details page Step undefined	FAILED	0.002 s
2	Given Admin is on student details page	SKIPPED	0.000 s
3	When Admin selects only student name	SKIPPED	0.000 s
4	Then Student details shouldn't be displayed	SKIPPED	0.000 s

Validate selecting only batch id will not display any details

FAILED	DURATION - 0.994 s		Steps Total - 4 Pass - 0 Fail - 1 Skip - 3	
/ 10:38:31.358 AM // 10:38:32.352 AM /				
Student				
@Student @TestStudent23				

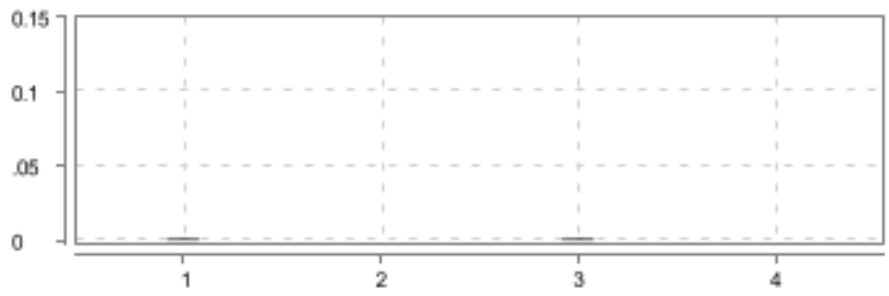
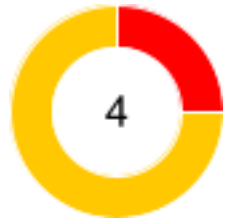
#	Step / Hook Details	Status	Duration
1	Given Admin is logged in and on the student Details page Step undefined	FAILED	0.001 s
2	Given Admin is on student details page	SKIPPED	0.000 s
3	When Admin selects only batch id	SKIPPED	0.000 s
4	Then Student details shouldn't be displayed	SKIPPED	0.000 s

Validate selecting student name and batch id

FAILED	DURATION - 0.909 s		Steps Total - 4 Pass - 0 Fail - 1 Skip - 3	
/ 10:38:32.357 AM // 10:38:33.266 AM /				
Student				
@Student @TestStudent24				

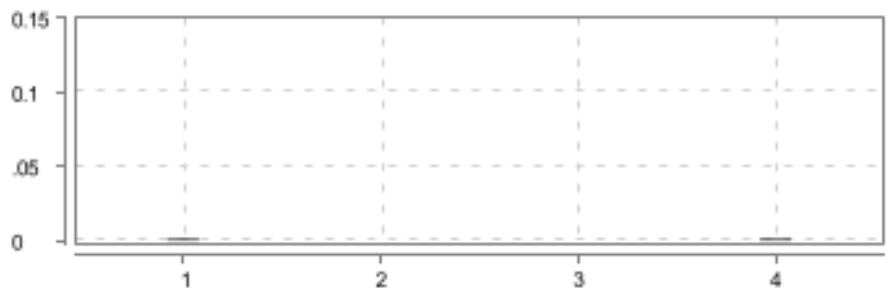
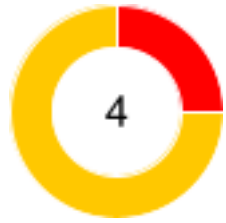
#	Step / Hook Details	Status	Duration
1	Given Admin is logged in and on the student Details page <i>Step undefined</i>	FAILED	0.000 s
2	Given Admin is on student details page	SKIPPED	0.001 s
3	When Admin selects student name and batch id	SKIPPED	0.000 s
4	Then Particular student informations should be display	SKIPPED	0.000 s

Program link on navigation bar

FAILED	DURATION - 1.910 s		Steps Total - 4 Pass - 0 Fail - 1 Skip - 3	
/ 10:38:33.275 AM // 10:38:35.185 AM /				
<i>Student</i>				
@Student @TestStudent25				

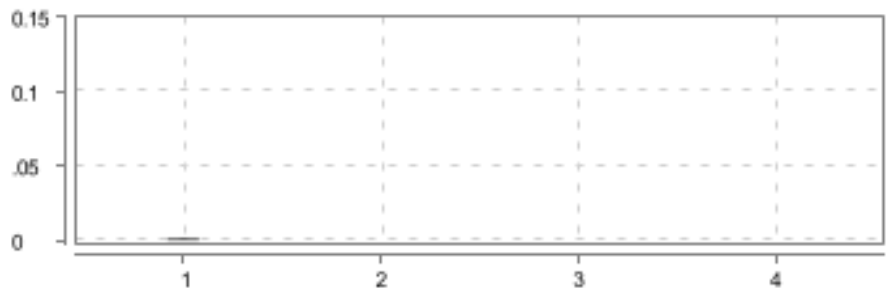
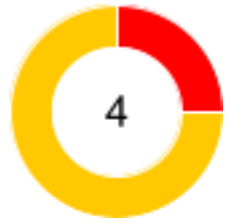
#	Step / Hook Details	Status	Duration
1	Given Admin is logged in and on the student Details page <i>Step undefined</i>	FAILED	0.001 s
2	Given Admin is on student details page	SKIPPED	0.000 s
3	When Admin clicks on program link on student page	SKIPPED	0.001 s
4	Then Admin is redirected to Program page	SKIPPED	0.000 s

Batch link on navigation bar

FAILED	DURATION - 0.951 s		Steps Total - 4 Pass - 0 Fail - 1 Skip - 3	
/ 10:38:35.192 AM // 10:38:36.143 AM /				
<i>Student</i>				
@Student @TestStudent26				

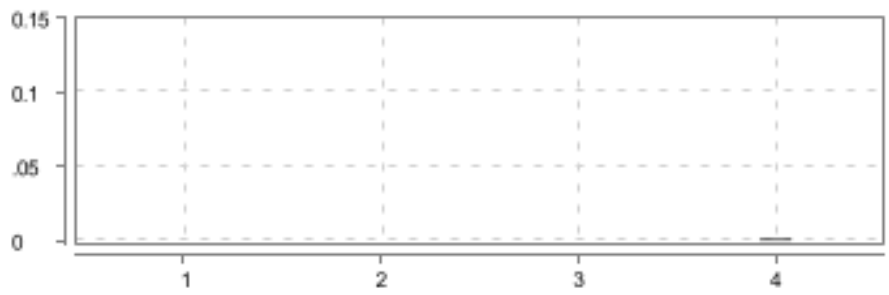
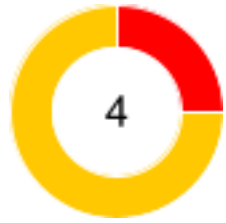
#	Step / Hook Details	Status	Duration
1	Given Admin is logged in and on the student Details page Step undefined	FAILED	0.001 s
2	Given Admin is on student details page	SKIPPED	0.000 s
3	When Admin clicks on Batch link on student page	SKIPPED	0.000 s
4	Then Admin is redirected to Batch page	SKIPPED	0.001 s

Class link on navigation bar

FAILED	DURATION - 1.056 s		Steps Total - 4 Pass - 0 Fail - 1 Skip - 3	
/ 10:38:36.155 AM // 10:38:37.211 AM /				
Student				
@Student @TestStudent27				

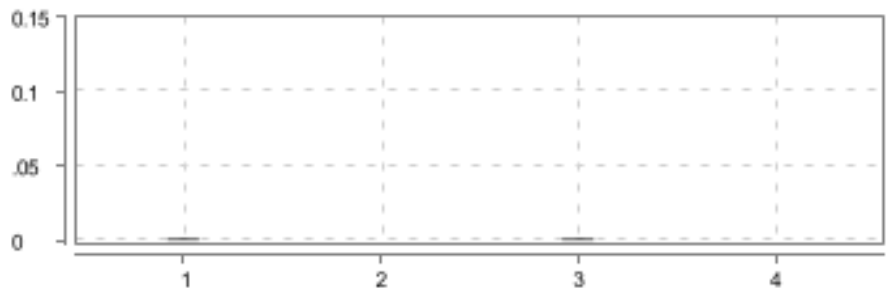
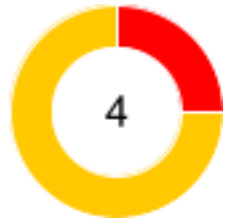
#	Step / Hook Details	Status	Duration
1	Given Admin is logged in and on the student Details page Step undefined	FAILED	0.001 s
2	Given Admin is on student details page	SKIPPED	0.000 s
3	When Admin clicks on Class link on student page	SKIPPED	0.000 s
4	Then Admin is redirected to Class page	SKIPPED	0.000 s

User link on navigation bar

FAILED	DURATION - 1.060 s		Steps Total - 4 Pass - 0 Fail - 1 Skip - 3	
/ 10:38:37.225 AM // 10:38:38.285 AM /				
Student				
@Student @TestStudent28				

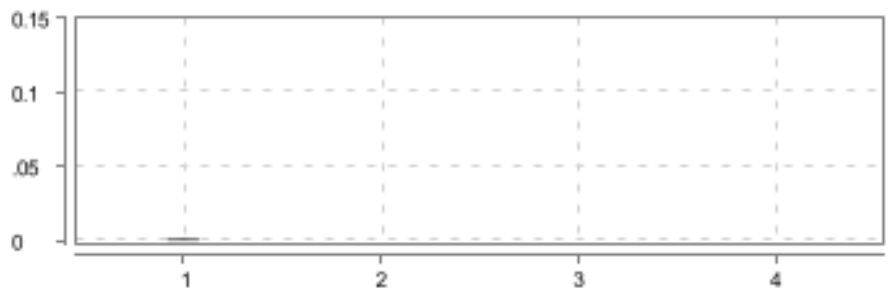
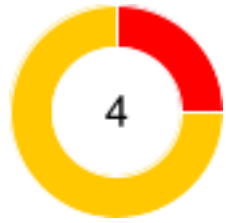
#	Step / Hook Details	Status	Duration
1	Given Admin is logged in and on the student Details page <i>Step undefined</i>	FAILED	0.000 s
2	Given Admin is on student details page	SKIPPED	0.000 s
3	When Admin clicks on User link on student page	SKIPPED	0.000 s
4	Then Admin is redirected to User page	SKIPPED	0.001 s

Assignment link on navigation bar

FAILED	DURATION - 1.115 s		Steps Total - 4 Pass - 0 Fail - 1 Skip - 3	
/ 10:38:38.293 AM // 10:38:39.408 AM /				
<i>Student</i>				
@Student @TestStudent29				

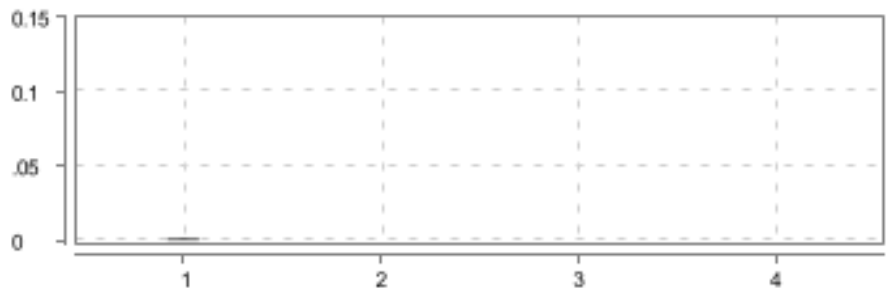
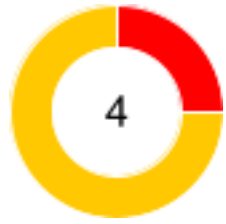
#	Step / Hook Details	Status	Duration
1	Given Admin is logged in and on the student Details page <i>Step undefined</i>	FAILED	0.001 s
2	Given Admin is on student details page	SKIPPED	0.000 s
3	When Admin clicks on Assignment link on student page	SKIPPED	0.001 s
4	Then Admin is redirected to Assignment page	SKIPPED	0.000 s

Attendance link on navigation bar

FAILED	DURATION - 1.037 s		Steps Total - 4 Pass - 0 Fail - 1 Skip - 3	
/ 10:38:39.419 AM // 10:38:40.456 AM /				
<i>Student</i>				
@TestStudent30 @Student				


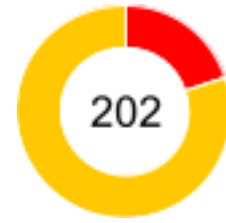
#	Step / Hook Details	Status	Duration
1	Given Admin is logged in and on the student Details page Step undefined	FAILED	0.001 s
2	Given Admin is on student details page	SKIPPED	0.000 s
3	When Admin clicks on Attendance link on student page	SKIPPED	0.000 s
4	Then Admin is redirected to Attendance page	SKIPPED	0.000 s

Logout link on navigation bar

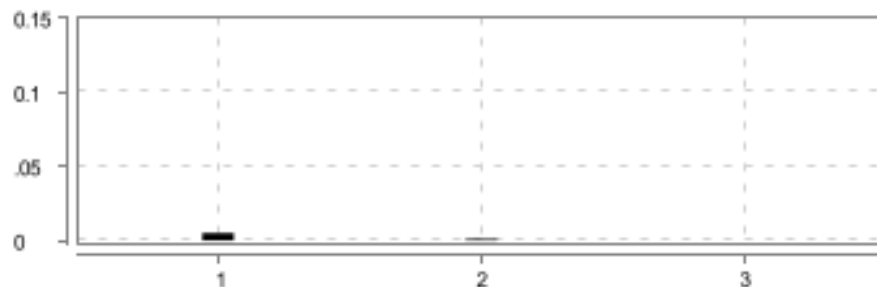

FAILED	DURATION - 1.058 s		Steps Total - 4 Pass - 0 Fail - 1 Skip - 3	
/ 10:38:40.463 AM // 10:38:41.521 AM /				
Student				
@TestStudent31 @Student				

#	Step / Hook Details	Status	Duration
1	Given Admin is logged in and on the student Details page Step undefined	FAILED	0.001 s
2	Given Admin is on student details page	SKIPPED	0.000 s
3	When Admin clicks on Logout link on student page	SKIPPED	0.000 s
4	Then Admin is redirected to Login page	SKIPPED	0.000 s

User

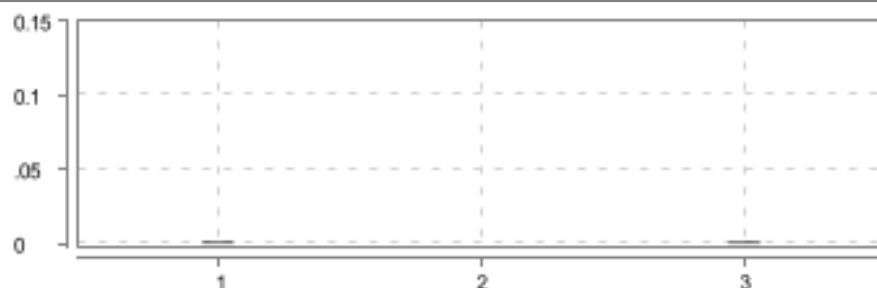
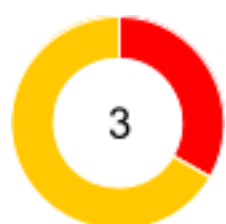
FAILED	DURATION - 41.280 s	Scenarios Total - 40 Pass - 0 Fail - 40 Skip - 0		Steps Total - 202 Pass - 0 Fail - 40 Skip - 162	
/ 10:38:41.550 AM // 10:39:22.830 AM /					

Validate landing in User page

<div>FAILED</div> <div>DURATION - 1.084 s</div>		<div></div>	<div>Steps</div> <div>Total - 3</div> <div>Pass - 0</div> <div>Fail - 1</div> <div>Skip - 2</div>	<div></div>
<div>/ 10:38:41.550 AM // 10:38:42.634 AM /</div>				
<div>User</div>				
<div>@TestUser1 @User</div>				

#	Step / Hook Details	Status	Duration
1	Given Admin is on dashboard page after Login io.cucumber.java.PendingException: TODO: implement me at step_definitions.Student1.admin_is_on_dashboard_page_after_login(Student1.java:9) at ?.Admin is on dashboard page after Login(file:///C:/Users/manas/Desktop/Numpy_Ninja/Team17_SeleniumHackathon_Sep2023/Frameworkstruture/Team17hackathon/src/test/resources/features/User1.feature:7) * Not displayable characters are replaced by '?'. 	FAILED	0.005 s
2	When Admin clicks "User" from navigation bar	SKIPPED	0.001 s
3	Then Admin should see the "Manage User" in the URL	SKIPPED	0.000 s

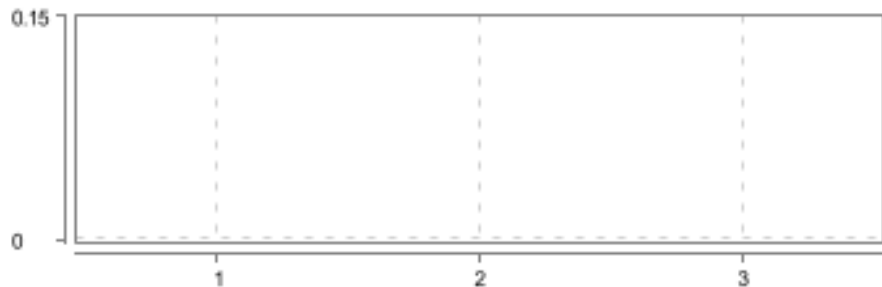

Validate header in the User Page

<div>FAILED</div> <div>DURATION - 1.061 s</div>		<div></div>	<div>Steps</div> <div>Total - 3</div> <div>Pass - 0</div> <div>Fail - 1</div> <div>Skip - 2</div>	<div></div>
<div>/ 10:38:42.644 AM // 10:38:43.705 AM /</div>				
<div>User</div>				
<div>@User @TestUser2</div>				

#	Step / Hook Details	Status	Duration
1	Given Admin is on dashboard page after Login io.cucumber.java.PendingException: TODO: implement me at step_definitions.Student1.admin_is_on_dashboard_page_after_login(Student1.java:9) at ?.Admin is on dashboard page after Login(file:///C:/Users/manas/Desktop/Numpy_Ninja/Team17_SeleniumHackathon_Sep2023/Frameworkstruture/Team17hackathon/src/test/resources/features/User1.feature:13) * Not displayable characters are replaced by '?'. 	FAILED	0.001 s
2	When Admin clicks "User" from navigation bar	SKIPPED	0.000 s



#	Step / Hook Details	Status	Duration
3	Then Admin should see the "Manage User" in the header	SKIPPED	0.001 s

Validate pagination in the User Page

<div>FAILED</div> <div>DURATION - 1.070 s</div>			<div>Steps</div> <div>Total - 3</div> <div>Pass - 0</div> <div>Fail - 1</div> <div>Skip - 2</div>	
/ 10:38:43.720 AM // 10:38:44.790 AM /				
User				
@User @TestUser3				

#	Step / Hook Details	Status	Duration
1	Given Admin is on dashboard page after Login io.cucumber.java.PendingException: TODO: implement me at step_definitions.Student1.admin_is_on_dashboard_page_after_login(Student1.java:9) at ?.Admin is on dashboard page after Login(file:///C:/Users/manas/Desktop/Numpy_Ninja/Team17_SeleniumHackathon_Sep2023/Frameworkstruture/Team17hackathon/src/test/resources/features/User1.feature:19) * Not displayable characters are replaced by '?'. 	FAILED	0.000 s
2	When Admin clicks "User" from navigation bar	SKIPPED	0.000 s
3	Then Admin should see the pagination controls under the data table	SKIPPED	0.000 s

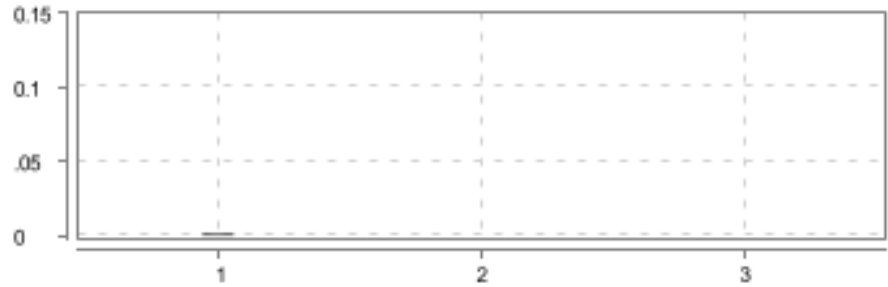

Validate data table headers in the User Page

<div>FAILED</div> <div>DURATION - 1.066 s</div>			<div>Steps</div> <div>Total - 3</div> <div>Pass - 0</div> <div>Fail - 1</div> <div>Skip - 2</div>	
<div>/ 10:38:44.801 AM // 10:38:45.867 AM /</div>				
<div>User</div>				
<div>@User @TestUser4</div>				

#	Step / Hook Details	Status	Duration
1	Given Admin is on dashboard page after Login io.cucumber.java.PendingException: TODO: implement me	FAILED	0.000 s

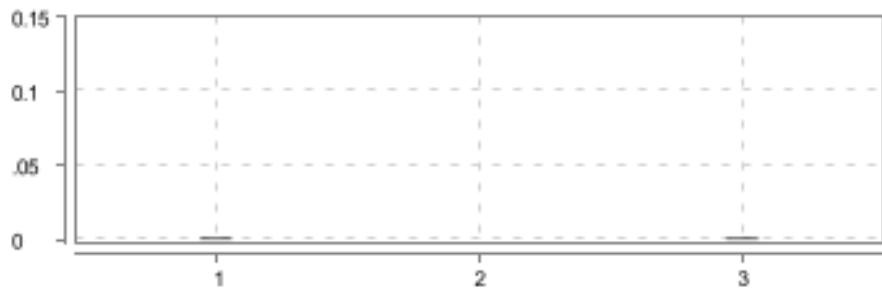

#	Step / Hook Details	Status	Duration
	at step_definitions.Student1.admin_is_on_dashboard_page_after_login(Student1.java:9) at ?.Admin is on dashboard page after Login(file:///C:/Users/manas/Desktop/Numpy_Ninja/Team17_SeleniumHackathon_Sep2023/Frameworkstruture/Team17hackathon/src/test/resources/features/User1.feature:25) * Not displayable characters are replaced by '?'.		
2	When Admin clicks "User" from navigation bar	SKIPPED	0.000 s
3	Then Admin Should see the data table with headers Id, Name, location, Phone Number, Edit/Delete	SKIPPED	0.000 s

Validate Delete button in User Page

<div>FAILED</div> <div>DURATION - 1.127 s</div>			<div>Steps</div> <div>Total - 3</div> <div>Pass - 0</div> <div>Fail - 1</div> <div>Skip - 2</div>	
<div>/ 10:38:45.877 AM // 10:38:47.004 AM /</div>				
<div>User</div>				
<div>@User @TestUser5</div>				

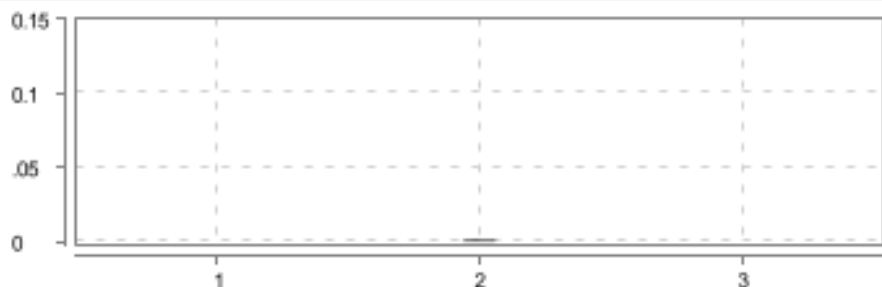

#	Step / Hook Details	Status	Duration
1	Given Admin is on dashboard page after Login io.cucumber.java.PendingException: TODO: implement me at step_definitions.Student1.admin_is_on_dashboard_page_after_login(Student1.java:9) at ?.Admin is on dashboard page after Login(file:///C:/Users/manas/Desktop/Numpy_Ninja/Team17_SeleniumHackathon_Sep2023/Frameworkstruture/Team17hackathon/src/test/resources/features/User1.feature:31) * Not displayable characters are replaced by '?'.	FAILED	0.001 s
2	When Admin clicks "User" from navigation bar	SKIPPED	0.000 s
3	Then Admin should be able to see the "Delete" icon button that is disabled	SKIPPED	0.000 s

Validate "+ A New user" button in User Page

<div>FAILED</div> <div>DURATION - 1.037 s</div>			<div>Steps</div> <div>Total - 3</div> <div>Pass - 0</div> <div>Fail - 1</div> <div>Skip - 2</div>	
/ 10:38:47.011 AM // 10:38:48.048 AM /				
User				
@User @TestUser6				

#	Step / Hook Details	Status	Duration
1	Given Admin is on dashboard page after Login io.cucumber.java.PendingException: TODO: implement me at step_definitions.Student1.admin_is_on_dashboard_page_after_login(Student1.java:9) at ?.Admin is on dashboard page after Login(file:///C:/Users/manas/Desktop/Numpy_Ninja/Team17_SeleniumHackathon_Sep2023/Frameworkstruture/Team17hackathon/src/test/resources/features/User1.feature:37) * Not displayable characters are replaced by '?'. 	FAILED	0.001 s
2	When Admin clicks "User" from navigation bar	SKIPPED	0.000 s
3	Then Admin should be able to see the "+ A New User" button	SKIPPED	0.001 s

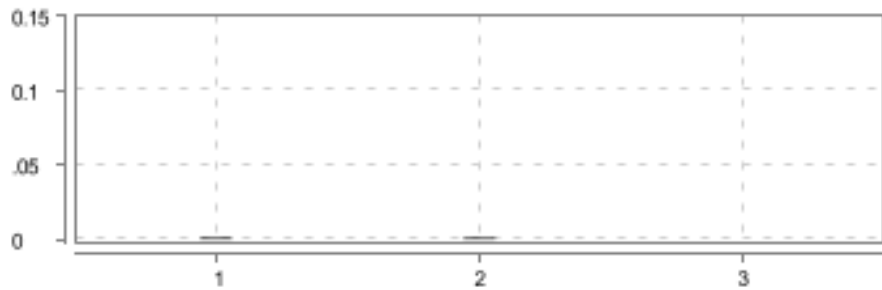

Validate "+ Assign staff" button in User page

<div>FAILED</div> <div>DURATION - 0.915 s</div>			<div>Steps</div> <div>Total - 3</div> <div>Pass - 0</div> <div>Fail - 1</div> <div>Skip - 2</div>	
/ 10:38:48.064 AM // 10:38:48.979 AM /				
User				
@User @TestUser7				

#	Step / Hook Details	Status	Duration
1	Given Admin is on dashboard page after Login io.cucumber.java.PendingException: TODO: implement me at step_definitions.Student1.admin_is_on_dashboard_page_after_login(Student1.java:9) at ?.Admin is on dashboard page after Login(file:///C:/Users/manas/Desktop/Numpy_Ninja/Team17_SeleniumHackathon_Sep2023/Frameworkstruture/Team17hackathon/src/test/resources/features/User1.feature:43) * Not displayable characters are replaced by '?'. 	FAILED	0.000 s
2	When Admin clicks "User" from navigation bar	SKIPPED	0.001 s

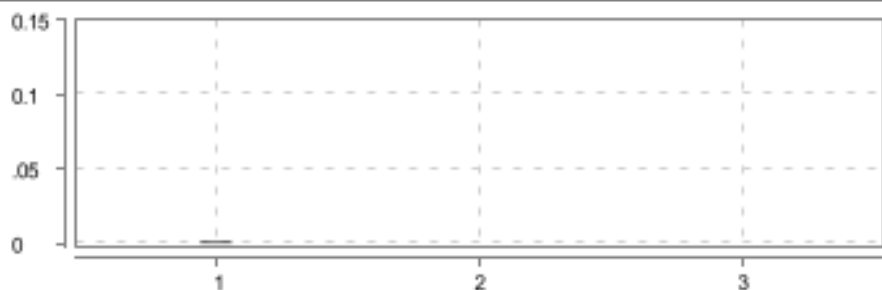

#	Step / Hook Details	Status	Duration
3	Then Admin should be able to see the "+ Assign staff" button	SKIPPED	0.000 s

Validate search box in User page

<div>FAILED</div> <div>DURATION - 1.037 s</div>			<div>Steps</div> <div>Total - 3</div> <div>Pass - 0</div> <div>Fail - 1</div> <div>Skip - 2</div>	
/ 10:38:48.985 AM // 10:38:50.022 AM /				
User				
@User @TestUser8				

#	Step / Hook Details	Status	Duration
1	Given Admin is on dashboard page after Login io.cucumber.java.PendingException: TODO: implement me at step_definitions.Student1.admin_is_on_dashboard_page_after_login(Student1.java:9) at ?.Admin is on dashboard page after Login(file:///C:/Users/manas/Desktop/Numpy_Ninja/Team17_SeleniumHackathon_Sep2023/Frameworkstruture/Team17hackathon/src/test/resources/features/User1.feature:49) * Not displayable characters are replaced by '?'. 	FAILED	0.001 s
2	When Admin clicks "User" from navigation bar	SKIPPED	0.001 s
3	Then Admin should be able to see the search text box	SKIPPED	0.000 s

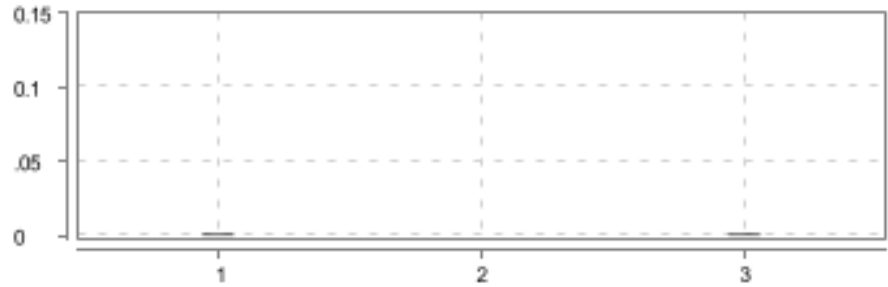

Validate data rows

<div>FAILED</div> <div>DURATION - 1.036 s</div>			<div>Steps</div> <div>Total - 3</div> <div>Pass - 0</div> <div>Fail - 1</div> <div>Skip - 2</div>	
<div>/ 10:38:50.034 AM // 10:38:51.070 AM /</div>				
<div>User</div>				
<div>@User @TestUser9</div>				

#	Step / Hook Details	Status	Duration
1	Given Admin is on dashboard page after Login io.cucumber.java.PendingException: TODO: implement me	FAILED	0.001 s

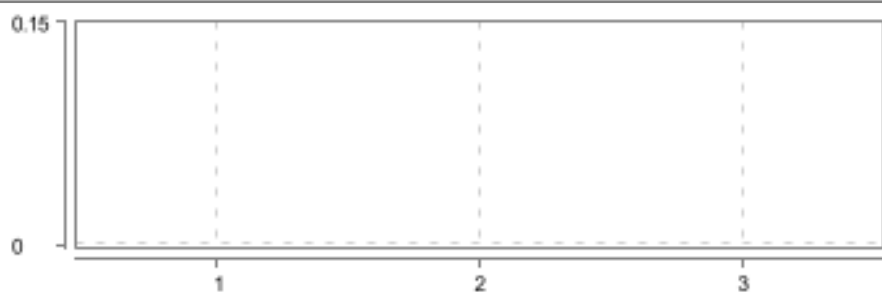

#	Step / Hook Details	Status	Duration
	at step_definitions.Student1.admin_is_on_dashboard_page_after_login(Student1.java:9) at ?.Admin is on dashboard page after Login(file:///C:/Users/manas/Desktop/Numpy_Ninja/Team17_SeleniumHackathon_Sep2023/Frameworkstruture/Team17hackathon/src/test/resources/features/User1.feature:55) * Not displayable characters are replaced by '?'.		
2	When Admin clicks "User" from navigation bar	SKIPPED	0.000 s
3	Then Each row in the data table should have a checkbox	SKIPPED	0.000 s

Validate data rows

<div>FAILED</div> <div>DURATION - 0.997 s</div>			<div>Steps</div> <div>Total - 3</div> <div>Pass - 0</div> <div>Fail - 1</div> <div>Skip - 2</div>	
<div>/ 10:38:51.083 AM // 10:38:52.080 AM /</div>				
<div>User</div>				
<div>@User @TestUser10</div>				

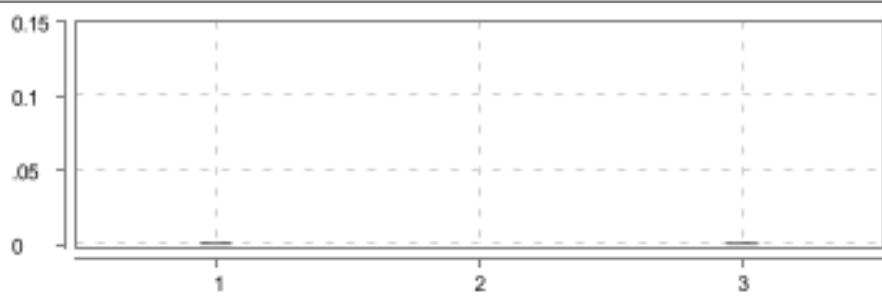

#	Step / Hook Details	Status	Duration
1	Given Admin is on dashboard page after Login io.cucumber.java.PendingException: TODO: implement me at step_definitions.Student1.admin_is_on_dashboard_page_after_login(Student1.java:9) at ?.Admin is on dashboard page after Login(file:///C:/Users/manas/Desktop/Numpy_Ninja/Team17_SeleniumHackathon_Sep2023/Frameworkstruture/Team17hackathon/src/test/resources/features/User1.feature:61) * Not displayable characters are replaced by '?'.	FAILED	0.001 s
2	When Admin clicks "User" from navigation bar	SKIPPED	0.000 s
3	Then Each row in the data table should have a edit icon that is enabled	SKIPPED	0.001 s

Validate data rows

<div>FAILED</div> <div>DURATION - 1.029 s</div>			<div>Steps</div> <div>Total - 3</div> <div>Pass - 0</div> <div>Fail - 1</div> <div>Skip - 2</div>	
/ 10:38:52.088 AM // 10:38:53.117 AM /				
User				
@TestUser11 @User				

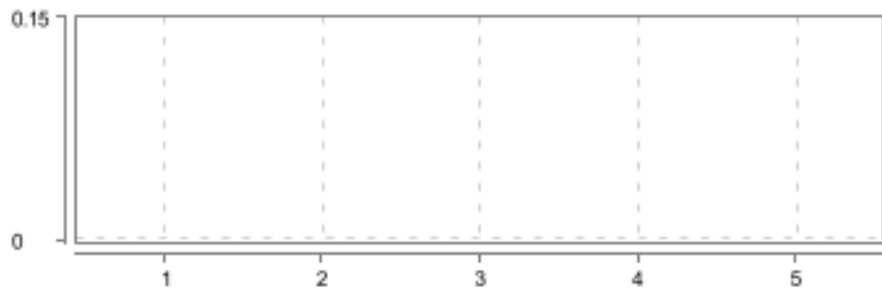
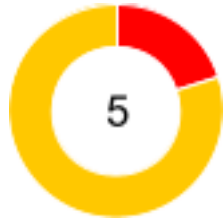
#	Step / Hook Details	Status	Duration
1	Given Admin is on dashboard page after Login io.cucumber.java.PendingException: TODO: implement me at step_definitions.Student1.admin_is_on_dashboard_page_after_login(Student1.java:9) at ?.Admin is on dashboard page after Login(file:///C:/Users/manas/Desktop/Numpy_Ninja/Team17_SeleniumHackathon_Sep2023/Frameworkstruture/Team17hackathon/src/test/resources/features/User1.feature:67) * Not displayable characters are replaced by '?'. 	FAILED	0.000 s
2	When Admin clicks "User" from navigation bar	SKIPPED	0.000 s
3	Then Each row in the data table should have a delete icon that is enabled	SKIPPED	0.000 s

Validate pop up for adding user

FAILED	DURATION - 1.022 s		<div>Steps</div> <div>Total - 3</div> <div>Pass - 0</div> <div>Fail - 1</div> <div>Skip - 2</div>	
/ 10:38:53.124 AM // 10:38:54.146 AM /				
User				
@TestUser12 @User				

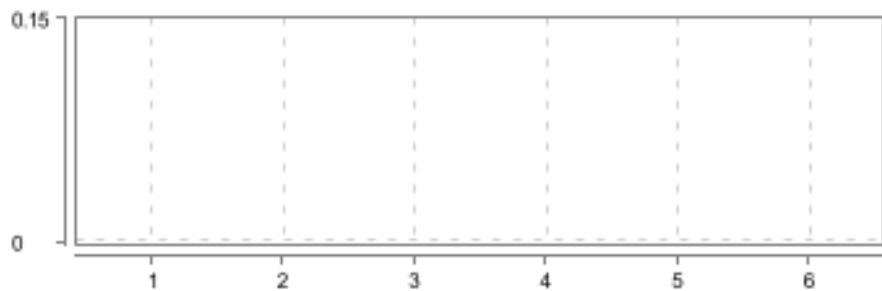

#	Step / Hook Details	Status	Duration
1	Given Admin is on dashboard page after Login and Admin clicks "User" from navigation bar Step undefined	FAILED	0.001 s
2	When Admin clicks "+ A New User" button	SKIPPED	0.000 s
3	Then A new pop up with User details appears	SKIPPED	0.001 s

Check if the fields exist in pop

<div>FAILED</div> <div>DURATION - 1.058 s</div>			<div>Steps</div> <div>Total - 5</div> <div>Pass - 0</div> <div>Fail - 1</div> <div>Skip - 4</div>	
/ 10:38:54.172 AM // 10:38:55.230 AM /				
User				
@TestUser13 @User				

#	Step / Hook Details	Status	Duration
1	Given Logged on the LMS portal	FAILED	0.000 s
	Step undefined		
2	When Admin is on dashboard page after Login	SKIPPED	0.000 s
3	Then Admin clicks "User" from navigation bar	SKIPPED	0.000 s
4	Given A new pop up with user details appears	SKIPPED	0.000 s
5	Then The pop up should include the fields First Name,Middle name, Last Name, Location phone, email,linkedin Url, Undergraduate,postgraduate,time zone and user comments as text box User Role, Role status, visa status as drop down	SKIPPED	0.000 s

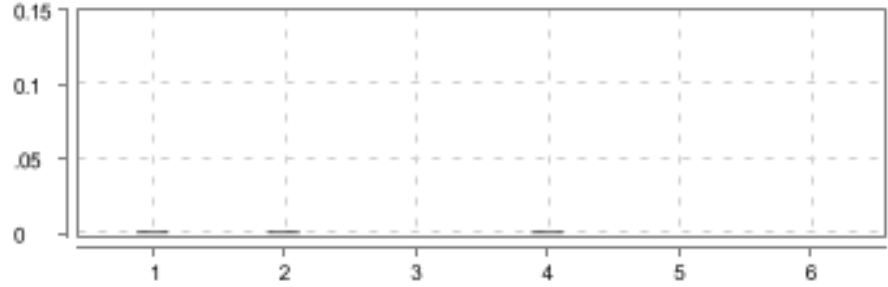
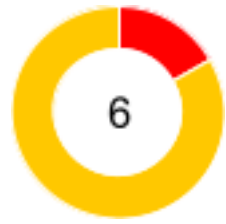
Check if Middle name, linkedIn url, email, user comments.under graduate,post graduate,time zone are optional

<div>FAILED</div> <div>DURATION - 0.974 s</div>			<div>Steps</div> <div>Total - 6</div> <div>Pass - 0</div> <div>Fail - 1</div> <div>Skip - 5</div>	
/ 10:38:55.238 AM // 10:38:56.212 AM /				
User				
@TestUser14 @User				

#	Step / Hook Details	Status	Duration
1	Given Logged on the LMS portal	FAILED	0.000 s
	Step undefined		
2	When Admin is on dashboard page after Login	SKIPPED	0.000 s
3	Then Admin clicks "User" from navigation bar	SKIPPED	0.000 s
4	Given A new pop up with user details appears	SKIPPED	0.000 s
5	When Fill in all the fields except optional fields with valid values and click submit	SKIPPED	0.000 s

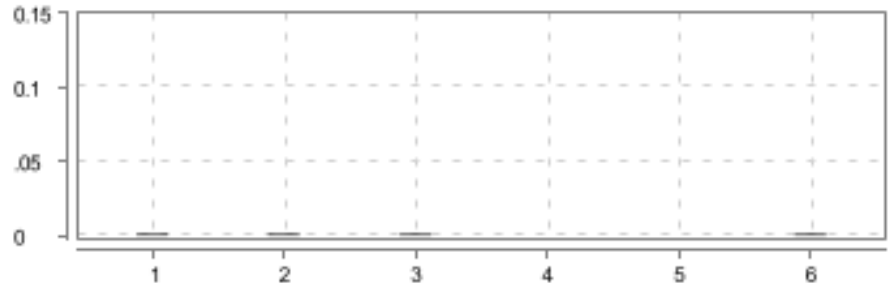

#	Step / Hook Details	Status	Duration
6	Then The newly added user should be present in the data table in Manage User page	SKIPPED	0.000 s

Check if the program details are added in data table

<div>FAILED</div> <div>DURATION - 0.906 s</div>		<div></div>	<div>Steps</div> <div>Total - 6</div> <div>Pass - 0</div> <div>Fail - 1</div> <div>Skip - 5</div>	<div></div>
/ 10:38:56.225 AM // 10:38:57.131 AM /				
User				
@TestUser15 @User				

#	Step / Hook Details	Status	Duration
1	Given Logged on the LMS portal	FAILED	0.001 s
	Step undefined		
2	When Admin is on dashboard page after Login	SKIPPED	0.001 s
3	Then Admin clicks "User" from navigation bar	SKIPPED	0.000 s
4	Given A new pop up with user details appears	SKIPPED	0.001 s
5	When Fill in all the fields with valid values and click submit	SKIPPED	0.000 s
6	Then The newly added user should be present in the data table in Manage User page	SKIPPED	0.000 s

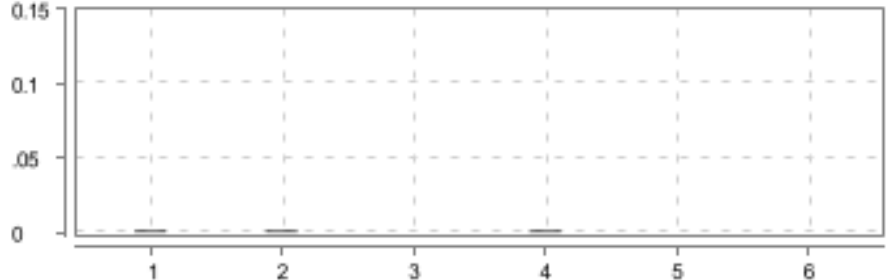

Check for error messages for invalid fields

<div>FAILED</div> <div>DURATION - 0.970 s</div>		<div></div>	<div>Steps</div> <div>Total - 6</div> <div>Pass - 0</div> <div>Fail - 1</div> <div>Skip - 5</div>	<div></div>
<div>/ 10:38:57.139 AM // 10:38:58.109 AM /</div>				
<div>User</div>				
<div>@TestUser16 @User</div>				

#	Step / Hook Details	Status	Duration
1	Given Logged on the LMS portal	FAILED	0.001 s
	Step undefined		

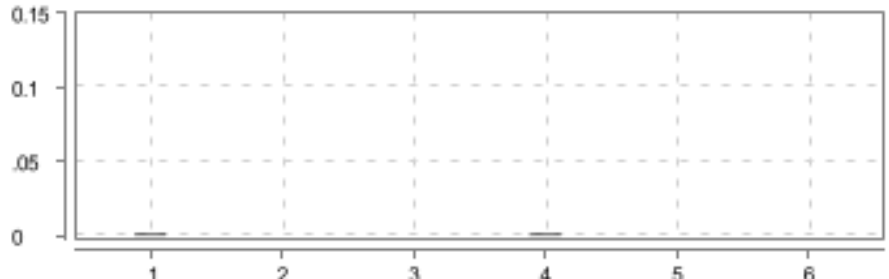

#	Step / Hook Details	Status	Duration
2	When Admin is on dashboard page after Login	SKIPPED	0.001 s
3	Then Admin clicks "User" from navigation bar	SKIPPED	0.001 s
4	Given A new pop up with user details appears	SKIPPED	0.000 s
5	When any of the fields have invalid values	SKIPPED	0.000 s
6	Then Error message should appear	SKIPPED	0.001 s

Check for error messages for mandatory fields

FAILED	DURATION - 0.997 s		Steps Total - 6 Pass - 0 Fail - 1 Skip - 5	
/ 10:38:58.124 AM // 10:38:59.121 AM /				
User				
@TestUser17 @User				

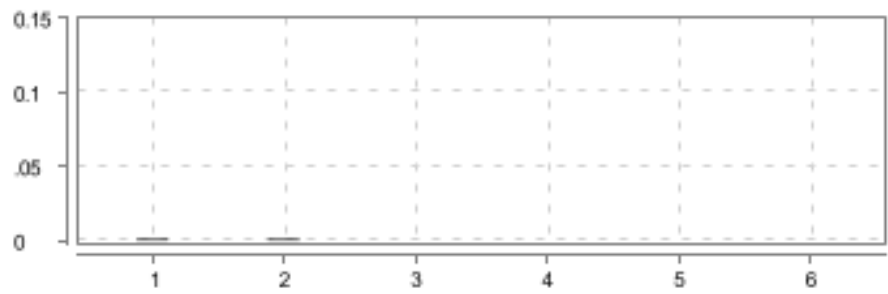

#	Step / Hook Details	Status	Duration
1	Given Logged on the LMS portal	FAILED	0.001 s
	Step undefined		
2	When Admin is on dashboard page after Login	SKIPPED	0.001 s
3	Then Admin clicks "User" from navigation bar	SKIPPED	0.000 s
4	Given A new pop up with user details appears	SKIPPED	0.001 s
5	When Any of the mandatory fields are blank	SKIPPED	0.000 s
6	Then Error message should appear	SKIPPED	0.000 s

Validate row level edit icon

FAILED	DURATION - 0.984 s		Steps Total - 6 Pass - 0 Fail - 1 Skip - 5	
/ 10:38:59.131 AM // 10:39:00.115 AM /				
User				
@TestUser18 @User				

#	Step / Hook Details	Status	Duration
1	Given Logged on the LMS portal Step undefined	FAILED	0.001 s
2	When Admin is on dashboard page after Login	SKIPPED	0.000 s
3	Then Admin clicks "User" from navigation bar	SKIPPED	0.000 s
4	Given The edit icon on row level in data table is enabled	SKIPPED	0.001 s
5	When Admin clicks the edit icon	SKIPPED	0.000 s
6	Then A new pop up with User details appears	SKIPPED	0.000 s

Check if the fields are updated

FAILED		DURATION - 1.040 s			Steps Total - 6 Pass - 0 Fail - 1 Skip - 5			
/ 10:39:00.122 AM // 10:39:01.162 AM /								
User								
@User @TestUser19								

#	Step / Hook Details	Status	Duration
1	Given Logged on the LMS portal Step undefined	FAILED	0.001 s
2	When Admin is on dashboard page after Login	SKIPPED	0.001 s
3	Then Admin clicks "User" from navigation bar	SKIPPED	0.000 s
4	Given Admin clicks the edit icon	SKIPPED	0.000 s
5	When Update the fields with valid values and click submit	SKIPPED	0.000 s
6	Then The updated user details should appear on the data table	SKIPPED	0.000 s

Check if the update throws error with invalid values

FAILED	DURATION - 1.062 s		Steps Total - 6 Pass - 0 Fail - 1 Skip - 5	
/ 10:39:01.170 AM // 10:39:02.232 AM /				
User				
@User @TestUser20				

#	Step / Hook Details	Status	Duration
1	Given Logged on the LMS portal	FAILED	0.000 s
	Step undefined		
2	When Admin is on dashboard page after Login	SKIPPED	0.001 s
3	Then Admin clicks "User" from navigation bar	SKIPPED	0.000 s
4	Given Admin clicks the edit icon	SKIPPED	0.000 s
5	When Update the fields with valid values and click submit	SKIPPED	0.001 s
6	Then Error message should appear	SKIPPED	0.000 s

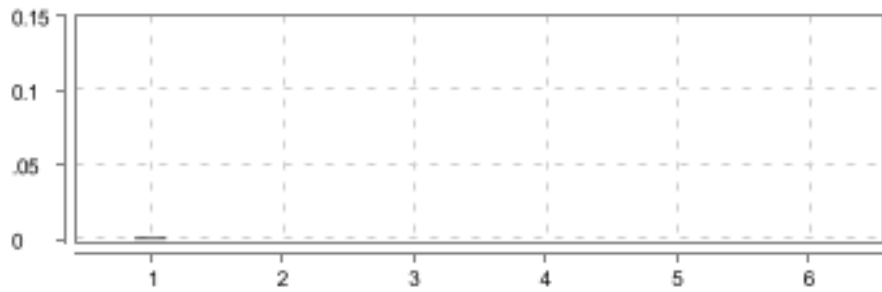

Check if you get error message when mandatory fields are erased

FAILED	DURATION - 1.063 s		Steps Total - 6 Pass - 0 Fail - 1 Skip - 5	
/ 10:39:02.241 AM // 10:39:03.304 AM /				
User				
@User @TestUser21				

#	Step / Hook Details	Status	Duration
1	Given Logged on the LMS portal	FAILED	0.000 s
	Step undefined		
2	When Admin is on dashboard page after Login	SKIPPED	0.000 s
3	Then Admin clicks "User" from navigation bar	SKIPPED	0.000 s
4	Given Admin clicks the edit icon	SKIPPED	0.000 s
5	When Erase data from mandatory field	SKIPPED	0.000 s

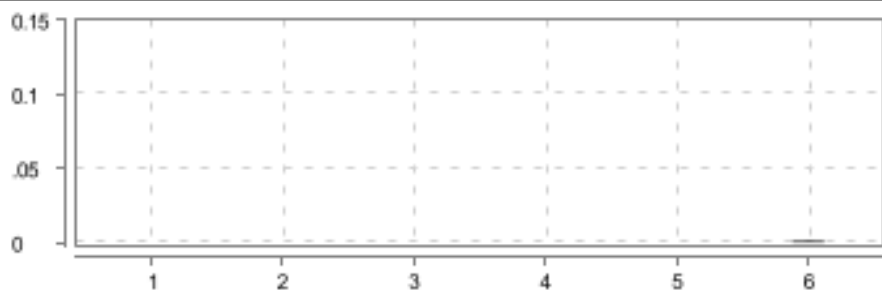

#	Step / Hook Details	Status	Duration
6	Then Error message should appear	SKIPPED	0.000 s

Check if description field is optional in update

<div>FAILED</div> <div>DURATION - 1.017 s</div>			<div>Steps</div> <div>Total - 6</div> <div>Pass - 0</div> <div>Fail - 1</div> <div>Skip - 5</div>	
/ 10:39:03.311 AM // 10:39:04.328 AM /				
User				
@TestUser22 @User				

#	Step / Hook Details	Status	Duration
1	Given Logged on the LMS portal	FAILED	0.001 s
	Step undefined		
2	When Admin is on dashboard page after Login	SKIPPED	0.000 s
3	Then Admin clicks "User" from navigation bar	SKIPPED	0.000 s
4	Given Admin clicks the edit icon	SKIPPED	0.000 s
5	When Erase data from mandatory field	SKIPPED	0.000 s
6	Then The updated user details should appear on the data table	SKIPPED	0.000 s

Validate row level delete icon

<div>FAILED</div> <div>DURATION - 1.003 s</div>			<div>Steps</div> <div>Total - 6</div> <div>Pass - 0</div> <div>Fail - 1</div> <div>Skip - 5</div>	
<div>/ 10:39:04.337 AM // 10:39:05.340 AM /</div>				
<div>User</div>				
<div>@TestUser23 @User</div>				

#	Step / Hook Details	Status	Duration
1	Given Logged on the LMS portal	FAILED	0.000 s
	Step undefined		

#	Step / Hook Details	Status	Duration
2	When Admin is on dashboard page after Login	SKIPPED	0.000 s
3	Then Admin clicks "User" from navigation bar	SKIPPED	0.000 s
4	Given The delete icon on row level in data table is enabled	SKIPPED	0.000 s
5	When Admin clicks the delete icon	SKIPPED	0.000 s
6	Then Alert appears with yes and No option	SKIPPED	0.001 s

Validate accept alert

FAILED	DURATION - 1.053 s		Steps Total - 6 Pass - 0 Fail - 1 Skip - 5	
/ 10:39:05.347 AM // 10:39:06.400 AM /				
User				
@TestUser24 @User				

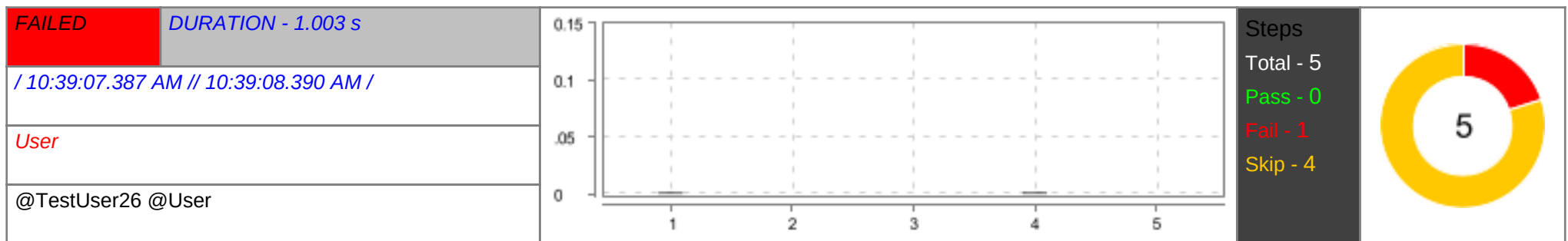
#	Step / Hook Details	Status	Duration
1	Given Logged on the LMS portal	FAILED	0.001 s
	Step undefined		
2	When Admin is on dashboard page after Login	SKIPPED	0.000 s
3	Then Admin clicks "User" from navigation bar	SKIPPED	0.000 s
4	Given Admin clicks the delete icon	SKIPPED	0.000 s
5	When Admin click yes option	SKIPPED	0.000 s
6	Then User deleted alert pops and user is no more available in data table	SKIPPED	0.000 s

Validate reject alert

FAILED	DURATION - 0.968 s		Steps Total - 6 Pass - 0 Fail - 1 Skip - 5	
/ 10:39:06.411 AM // 10:39:07.379 AM /				
User				
@TestUser25 @User				

#	Step / Hook Details	Status	Duration
1	Given Logged on the LMS portal Step undefined	FAILED	0.001 s
2	When Admin is on dashboard page after Login	SKIPPED	0.000 s
3	Then Admin clicks "User" from navigation bar	SKIPPED	0.000 s
4	Given Admin clicks the delete icon	SKIPPED	0.000 s
5	When Admin click No option	SKIPPED	0.000 s
6	Then User is still listed in data table	SKIPPED	0.000 s

Validate the delete icon below the header



#	Step / Hook Details	Status	Duration
1	Given Logged on the LMS portal Step undefined	FAILED	0.001 s
2	When Admin is on dashboard page after Login	SKIPPED	0.000 s
3	Then Admin clicks "User" from navigation bar	SKIPPED	0.000 s
4	Given None of the checkboxes in data table are selected	SKIPPED	0.001 s
5	Then The delete icon under the "Manage User" header should be disabled	SKIPPED	0.000 s

Check for single row delete

FAILED	DURATION - 0.957 s		Steps Total - 6 Pass - 0 Fail - 1 Skip - 5	
/ 10:39:08.396 AM // 10:39:09.353 AM /				
User				
@TestUser27 @User				

#	Step / Hook Details	Status	Duration
1	Given Logged on the LMS portal	FAILED	0.000 s
	Step undefined		
2	When Admin is on dashboard page after Login	SKIPPED	0.000 s
3	Then Admin clicks "User" from navigation bar	SKIPPED	0.000 s
4	Given One of the checkbox/ row is selected	SKIPPED	0.000 s
5	When Click delete icon below "Manage User" header	SKIPPED	0.000 s
6	Then The respective row in the data table is deleted	SKIPPED	0.000 s

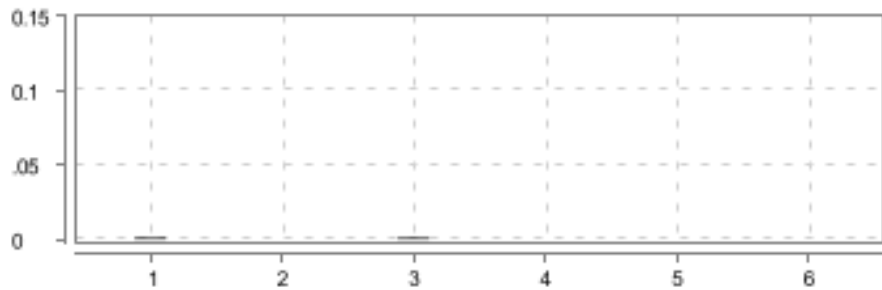

Check for multi row delete

FAILED	DURATION - 1.053 s		Steps Total - 6 Pass - 0 Fail - 1 Skip - 5	
/ 10:39:09.359 AM // 10:39:10.412 AM /				
User				
@TestUser28 @User				

#	Step / Hook Details	Status	Duration
1	Given Logged on the LMS portal	FAILED	0.000 s
	Step undefined		
2	When Admin is on dashboard page after Login	SKIPPED	0.000 s
3	Then Admin clicks "User" from navigation bar	SKIPPED	0.000 s
4	Given Two or more checkboxes/row is selected	SKIPPED	0.000 s
5	When Click delete icon below "Manage User" header	SKIPPED	0.000 s

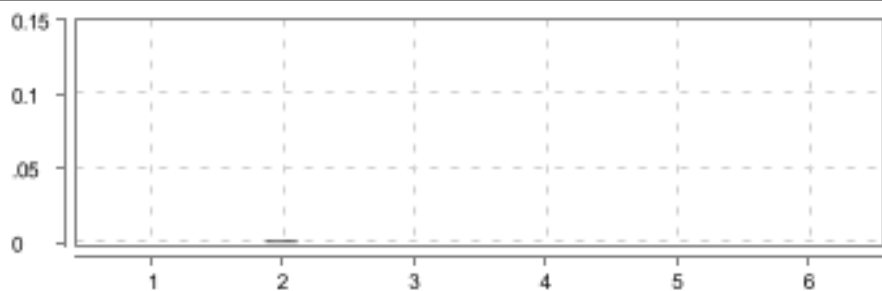

#	Step / Hook Details	Status	Duration
6	Then The respective row in the data table is deleted	SKIPPED	0.001 s

Validate landing in User page

<div>FAILED</div> <div>DURATION - 0.999 s</div>			<div>Steps</div> <div>Total - 6</div> <div>Pass - 0</div> <div>Fail - 1</div> <div>Skip - 5</div>	
/ 10:39:10.438 AM // 10:39:11.437 AM /				
User				
@TestUser1 @User				

#	Step / Hook Details	Status	Duration
1	Given Logged on the LMS portal	FAILED	0.001 s
	Step undefined		
2	When Admin is on dashboard page after Login	SKIPPED	0.000 s
3	Then Admin clicks "User" from navigation bar	SKIPPED	0.001 s
4	Given Admin is on dashboard page after Login	SKIPPED	0.000 s
5	When Admin clicks "User" from navigation bar	SKIPPED	0.000 s
6	Then Admin should see the "Manage User" in the URL	SKIPPED	0.000 s

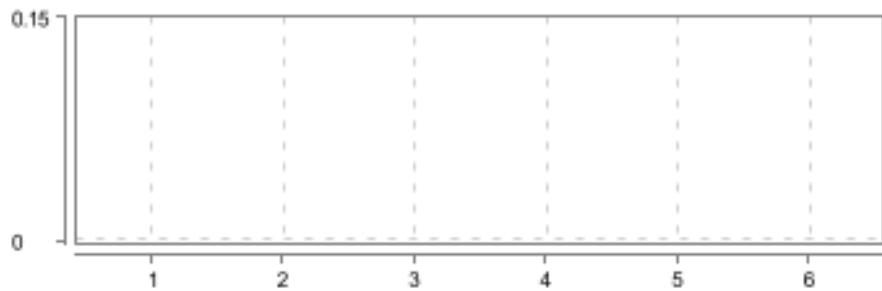

Validate header in the User Page

FAILED		DURATION - 1.014 s			<div>Steps</div> <div>Total - 6</div> <div>Pass - 0</div> <div>Fail - 1</div> <div>Skip - 5</div>	
/ 10:39:11.445 AM // 10:39:12.459 AM /						
User						
@User @TestUser2						

#	Step / Hook Details	Status	Duration
1	Given Logged on the LMS portal	FAILED	0.000 s
	Step undefined		

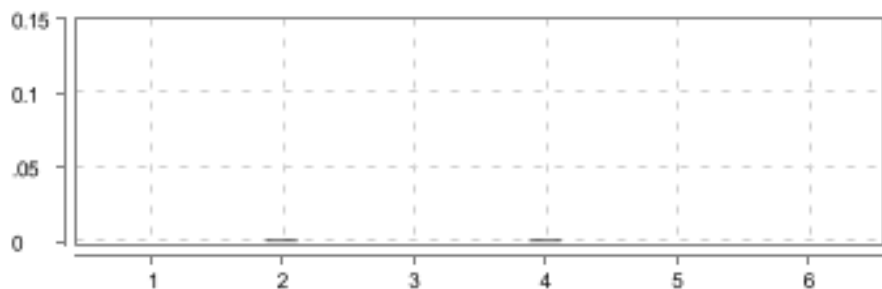

#	Step / Hook Details	Status	Duration
2	When Admin is on dashboard page after Login	SKIPPED	0.001 s
3	Then Admin clicks "User" from navigation bar	SKIPPED	0.000 s
4	Given Admin is on dashboard page after Login	SKIPPED	0.000 s
5	When Admin clicks "User" from navigation bar	SKIPPED	0.000 s
6	Then Admin should see the "Manage User" in the header	SKIPPED	0.000 s

Validate pagination in the User Page

<div>FAILED</div> <div>DURATION - 1.034 s</div>			<div>Steps</div> <div>Total - 6</div> <div>Pass - 0</div> <div>Fail - 1</div> <div>Skip - 5</div>	
/ 10:39:12.465 AM // 10:39:13.499 AM /				
User				
@User @TestUser3				

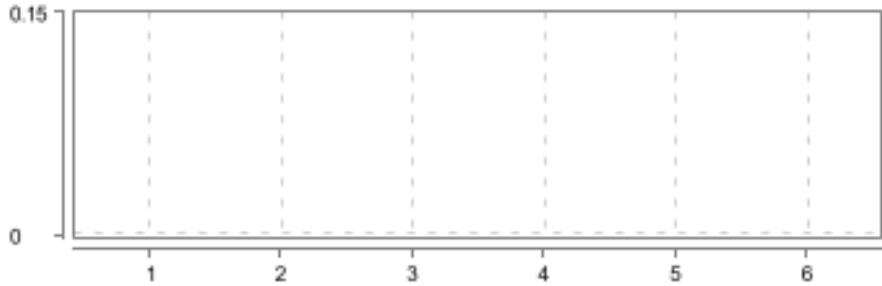

#	Step / Hook Details	Status	Duration
1	Given Logged on the LMS portal	FAILED	0.000 s
	Step undefined		
2	When Admin is on dashboard page after Login	SKIPPED	0.000 s
3	Then Admin clicks "User" from navigation bar	SKIPPED	0.000 s
4	Given Admin is on dashboard page after Login	SKIPPED	0.000 s
5	When Admin clicks "User" from navigation bar	SKIPPED	0.000 s
6	Then Admin should see the pagination controls under the data table	SKIPPED	0.000 s

Validate data table headers in the User Page

<div>FAILED</div> <div>DURATION - 0.987 s</div>			<div>Steps</div> <div>Total - 6</div> <div>Pass - 0</div> <div>Fail - 1</div> <div>Skip - 5</div>	
/ 10:39:13.504 AM // 10:39:14.491 AM /				
User				
@User @TestUser4				

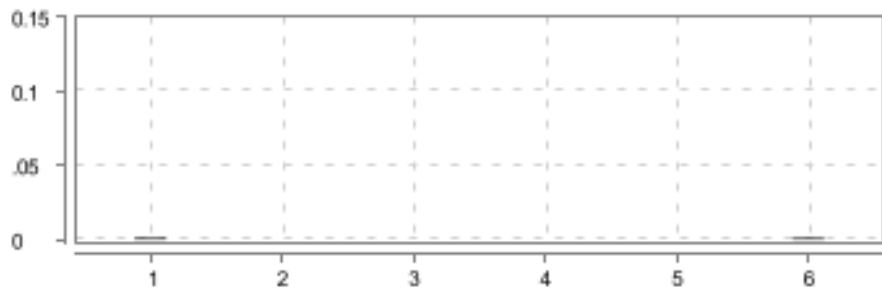

#	Step / Hook Details	Status	Duration
1	Given Logged on the LMS portal Step undefined	FAILED	0.000 s
2	When Admin is on dashboard page after Login	SKIPPED	0.001 s
3	Then Admin clicks "User" from navigation bar	SKIPPED	0.000 s
4	Given Admin is on dashboard page after Login	SKIPPED	0.001 s
5	When Admin clicks "User" from navigation bar	SKIPPED	0.000 s
6	Then Admin Should see the data table with headers Id, Name, location, Phone Number, Edit/Delete	SKIPPED	0.000 s

Validate Delete button in User Page

FAILED	DURATION - 1.102 s		Steps Total - 6 Pass - 0 Fail - 1 Skip - 5	
/ 10:39:14.505 AM // 10:39:15.607 AM /				
User				
@User @TestUser5				

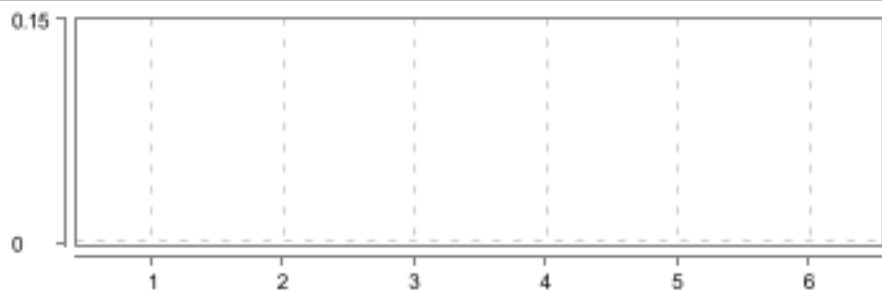

#	Step / Hook Details	Status	Duration
1	Given Logged on the LMS portal Step undefined	FAILED	0.000 s
2	When Admin is on dashboard page after Login	SKIPPED	0.000 s
3	Then Admin clicks "User" from navigation bar	SKIPPED	0.000 s
4	Given Admin is on dashboard page after Login	SKIPPED	0.000 s
5	When Admin clicks "User" from navigation bar	SKIPPED	0.000 s
6	Then Admin should be able to see the "Delete" icon button that is disabled	SKIPPED	0.000 s

Validate "+ A New user" button in User Page

<div>FAILED</div> <div>DURATION - 1.048 s</div>			<div>Steps</div> <div>Total - 6</div> <div>Pass - 0</div> <div>Fail - 1</div> <div>Skip - 5</div>	
/ 10:39:15.615 AM // 10:39:16.663 AM /				
User				
@User @TestUser6				

#	Step / Hook Details	Status	Duration
1	Given Logged on the LMS portal	FAILED	0.001 s
	Step undefined		
2	When Admin is on dashboard page after Login	SKIPPED	0.000 s
3	Then Admin clicks "User" from navigation bar	SKIPPED	0.000 s
4	Given Admin is on dashboard page after Login	SKIPPED	0.000 s
5	When Admin clicks "User" from navigation bar	SKIPPED	0.000 s
6	Then Admin should be able to see the "+ A New User" button	SKIPPED	0.001 s

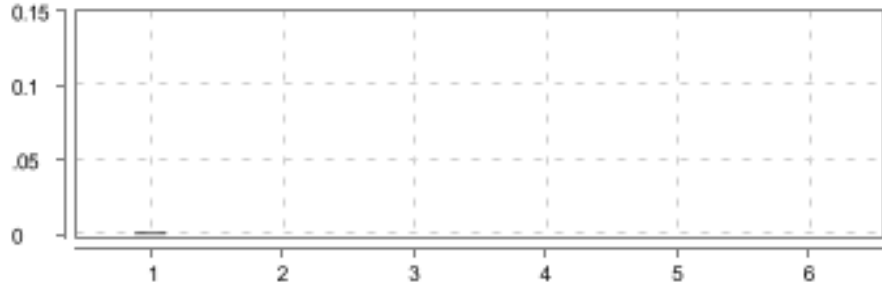

Validate "+ Assign staff" button in User page

<div>FAILED</div> <div>DURATION - 1.007 s</div>			<div>Steps</div> <div>Total - 6</div> <div>Pass - 0</div> <div>Fail - 1</div> <div>Skip - 5</div>	
<div>/ 10:39:16.668 AM // 10:39:17.675 AM /</div>				
<div>User</div>				
<div>@User @TestUser7</div>				

#	Step / Hook Details	Status	Duration
1	Given Logged on the LMS portal	FAILED	0.000 s
	Step undefined		
2	When Admin is on dashboard page after Login	SKIPPED	0.000 s
3	Then Admin clicks "User" from navigation bar	SKIPPED	0.000 s
4	Given Admin is on dashboard page after Login	SKIPPED	0.000 s
5	When Admin clicks "User" from navigation bar	SKIPPED	0.000 s

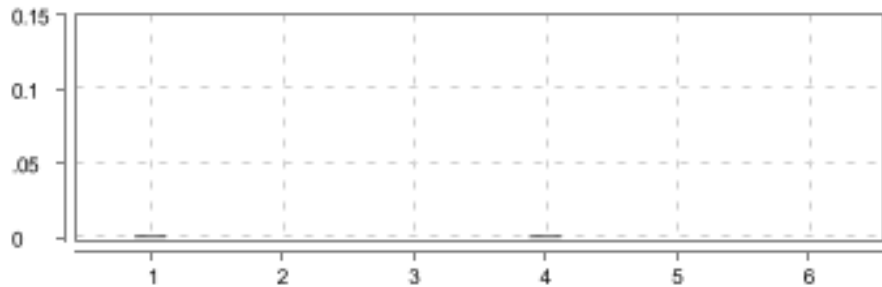

#	Step / Hook Details	Status	Duration
6	Then Admin should be able to see the "+ Assign staff" button	SKIPPED	0.000 s

Validate search box in User page

<div>FAILED</div> <div>DURATION - 1.063 s</div>		<div></div>	<div>Steps</div> <div>Total - 6</div> <div>Pass - 0</div> <div>Fail - 1</div> <div>Skip - 5</div>	<div></div>
/ 10:39:17.682 AM // 10:39:18.745 AM /				
User				
@User @TestUser8				

#	Step / Hook Details	Status	Duration
1	Given Logged on the LMS portal	FAILED	0.001 s
	Step undefined		
2	When Admin is on dashboard page after Login	SKIPPED	0.000 s
3	Then Admin clicks "User" from navigation bar	SKIPPED	0.000 s
4	Given Admin is on dashboard page after Login	SKIPPED	0.000 s
5	When Admin clicks "User" from navigation bar	SKIPPED	0.000 s
6	Then Admin should be able to see the search text box	SKIPPED	0.000 s

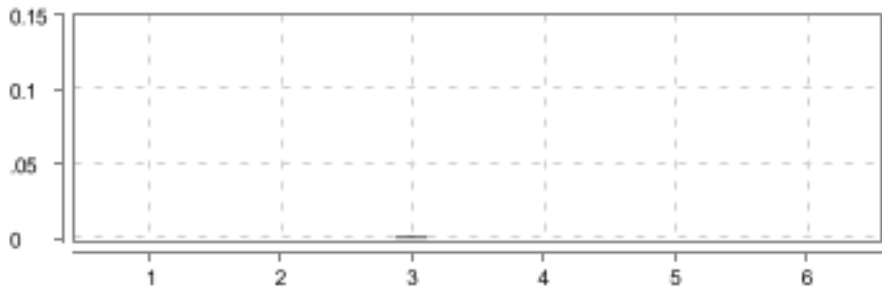

Validate data rows

<div>FAILED</div> <div>DURATION - 0.959 s</div>			<div>Steps</div> <div>Total - 6</div> <div>Pass - 0</div> <div>Fail - 1</div> <div>Skip - 5</div>	
/ 10:39:18.751 AM // 10:39:19.710 AM /				
User				
@User @TestUser9				

#	Step / Hook Details	Status	Duration
1	Given Logged on the LMS portal	FAILED	0.001 s
	Step undefined		

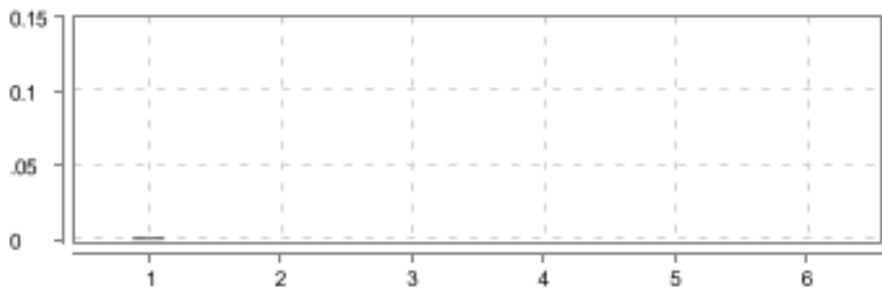

#	Step / Hook Details	Status	Duration
2	When Admin is on dashboard page after Login	SKIPPED	0.000 s
3	Then Admin clicks "User" from navigation bar	SKIPPED	0.000 s
4	Given Admin is on dashboard page after Login	SKIPPED	0.001 s
5	When Admin clicks "User" from navigation bar	SKIPPED	0.000 s
6	Then Each row in the data table should have a checkbox	SKIPPED	0.000 s

Validate data rows

FAILED	DURATION - 1.000 s		Steps Total - 6 Pass - 0 Fail - 1 Skip - 5	
/ 10:39:19.718 AM // 10:39:20.718 AM /				
User				
@User @TestUser10				

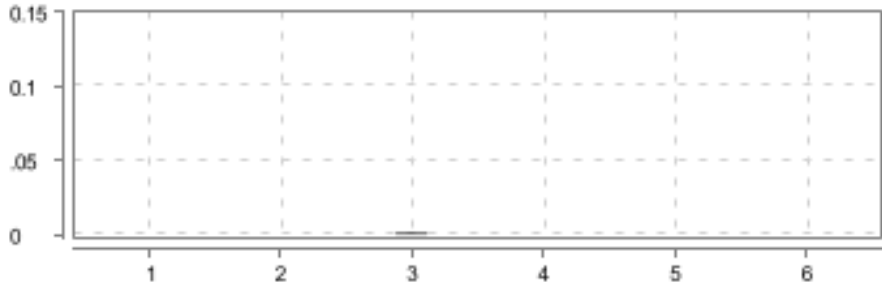

#	Step / Hook Details	Status	Duration
1	Given Logged on the LMS portal	FAILED	0.000 s
	Step undefined		
2	When Admin is on dashboard page after Login	SKIPPED	0.000 s
3	Then Admin clicks "User" from navigation bar	SKIPPED	0.001 s
4	Given Admin is on dashboard page after Login	SKIPPED	0.000 s
5	When Admin clicks "User" from navigation bar	SKIPPED	0.000 s
6	Then Each row in the data table should have a edit icon that is enabled	SKIPPED	0.000 s

Validate data rows

FAILED	DURATION - 1.097 s		Steps Total - 6 Pass - 0 Fail - 1 Skip - 5	
/ 10:39:20.725 AM // 10:39:21.822 AM /				
User				
@TestUser11 @User				

#	Step / Hook Details	Status	Duration
1	Given Logged on the LMS portal Step undefined	FAILED	0.001 s
2	When Admin is on dashboard page after Login	SKIPPED	0.000 s
3	Then Admin clicks "User" from navigation bar	SKIPPED	0.000 s
4	Given Admin is on dashboard page after Login	SKIPPED	0.000 s
5	When Admin clicks "User" from navigation bar	SKIPPED	0.000 s
6	Then Each row in the data table should have a delete icon that is enabled	SKIPPED	0.000 s

Validate pop up for adding user

FAILED	DURATION - 0.997 s		Steps Total - 6 Pass - 0 Fail - 1 Skip - 5	
/ 10:39:21.833 AM // 10:39:22.830 AM /				
User				
@TestUser12 @User				

#	Step / Hook Details	Status	Duration
1	Given Logged on the LMS portal Step undefined	FAILED	0.000 s
2	When Admin is on dashboard page after Login	SKIPPED	0.000 s
3	Then Admin clicks "User" from navigation bar	SKIPPED	0.001 s
4	Given Admin is on dashboard page after Login and Admin clicks "User" from navigation bar	SKIPPED	0.000 s
5	When Admin clicks "+ A New User" button	SKIPPED	0.000 s
6	Then A new pop up with User details appears	SKIPPED	0.000 s