

Pet Type

Month of 2024

Medications purchased
259,492,813

Total Revenue
-119,718,432

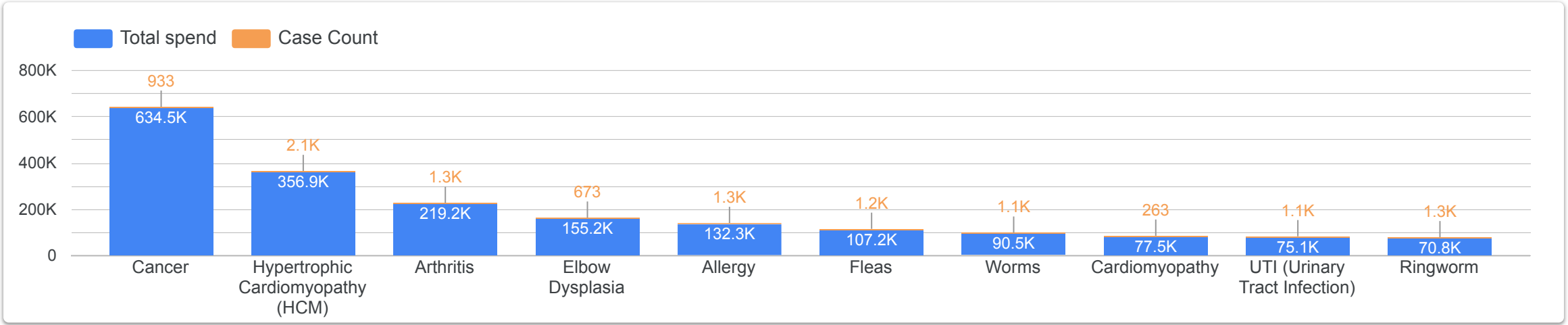
Average Cost per Visit
16.03

Total Visits
155,624

	Medications	Medications purchased	Medications used	Total Revenue
1.	Palladia (Toceranib Phos...)	11,838,540	24,014,750	36,130
2.	Griseofulvin	2,954,392	3,839,160	1,597
3.	Tobrex (Tobramycin)	2,821,881	3,180,851	715
4.	Dermacure	32,706	4,428	-18
5.	WormAway	53,263	16,434	-20

1 - 5 / 62

Disease Susceptibility and Treatment Cost by Pet Type



HealthTail: Interactive Veterinary Analytics

Diseases
38

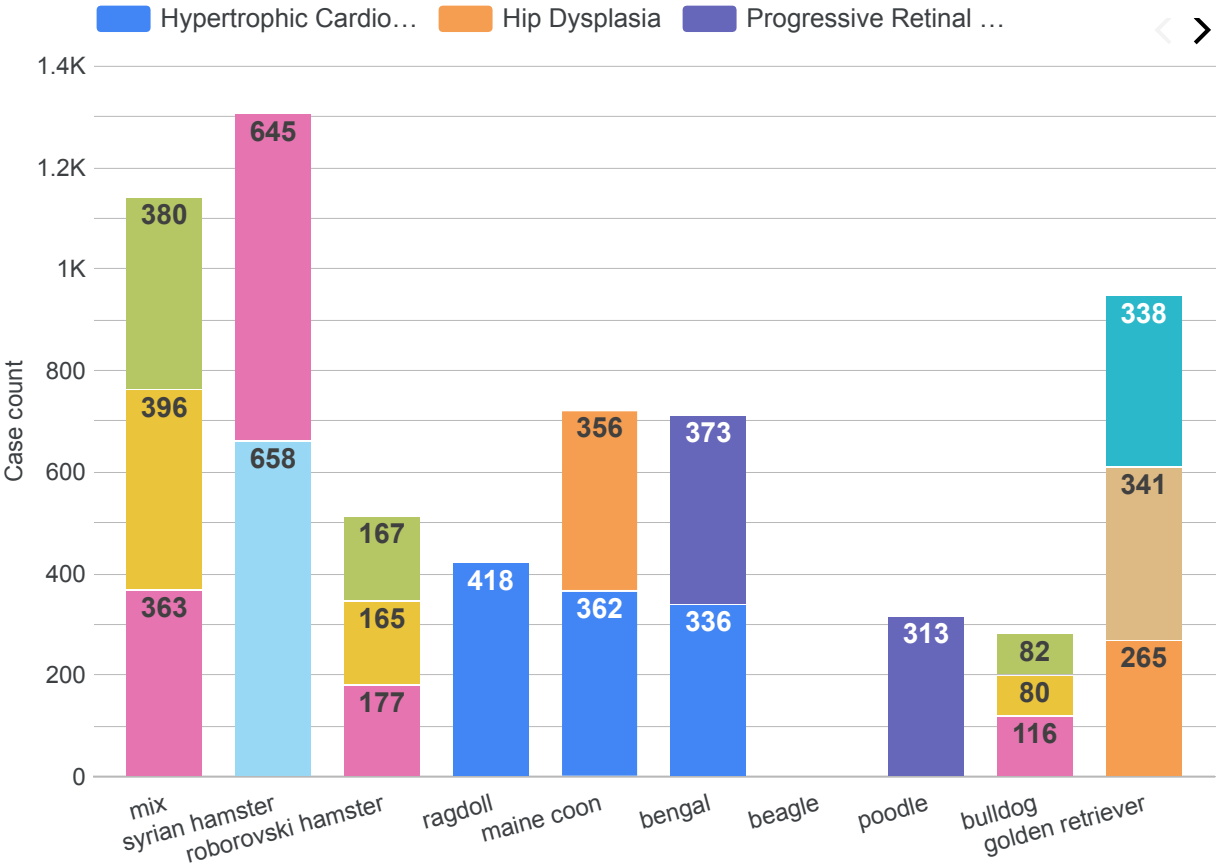
Average visits
5

Patienis
9,435

The most common disease per pet type

Top 5 - Diseases / Case Count					
Animal Type	Hypertrophic Cardiomyopathy (HCM)	Hip Dysplasia	Arthritis	Conjunctivitis	Allergy
hamster	-	-	752	656	693
cat	2,059	356	227	292	275
dog	-	1,181	332	349	287
Grand total	2,059	1,537	1,311	1,297	1,255

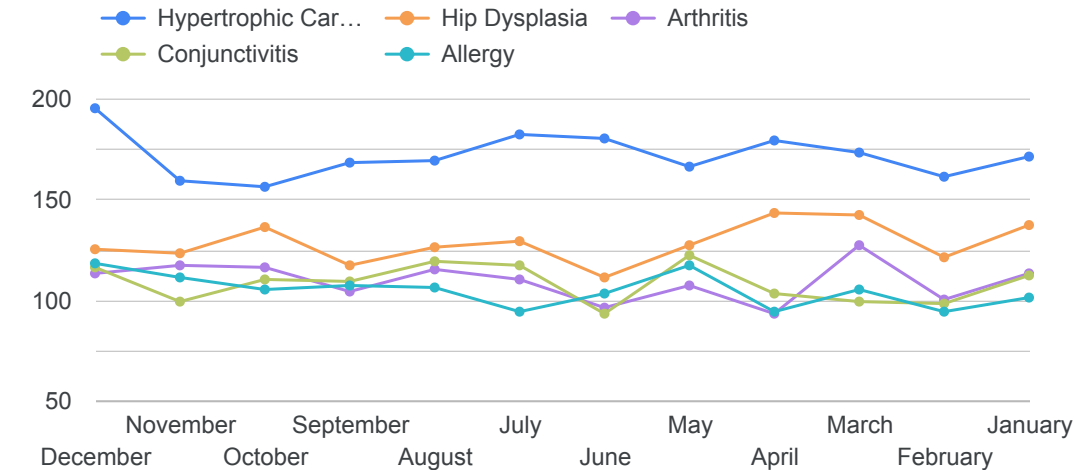
Most Common Diseases by Breed



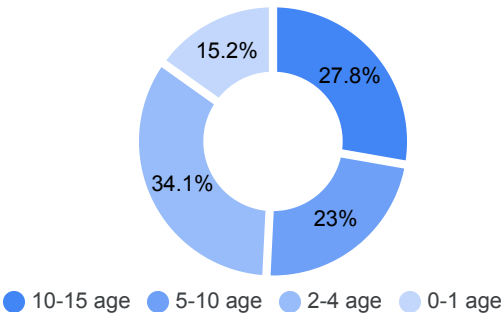
Pet Type

Month of 2024

Tracking Changes in Disease Diagnoses Over Time



How Disease Rates Vary by Age Group



Disease Prevalence by Age Group

