



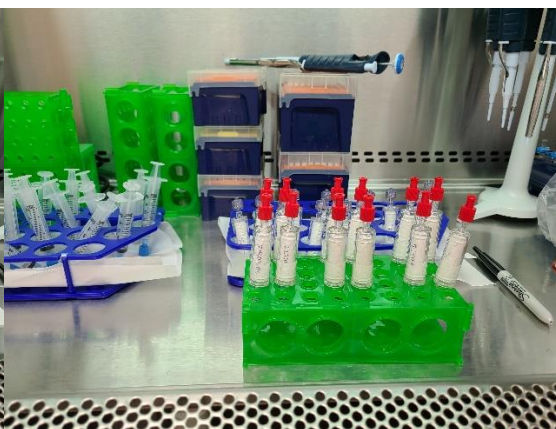
Diagram of sterivex inlet and outlet.



Sterivex cap orientations.



Arrangement of sterivex cartridges and 5 mL syringes in 50 mL tube racks. Note the placement of the Kimwipes to absorb leakage and prevent contamination.



Arrangement of sterivex cartridges in 4-way tube racks. Note the inlet end is facing up.