



Formação Power BI Analyst

Desafio de Projeto DIO

Sales Report

Selecione a data

9/1/2013



12/1/2014



118.73M

Sum of Sales

1.13M

Sum of Units Sold

9.21M

Sum of Discounts

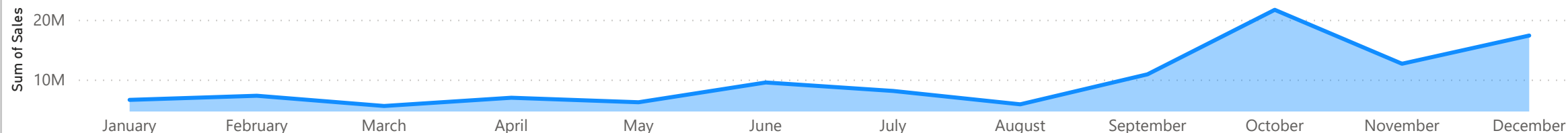
9.21M

Sum of Discounts

101.83M

Sum of COGS

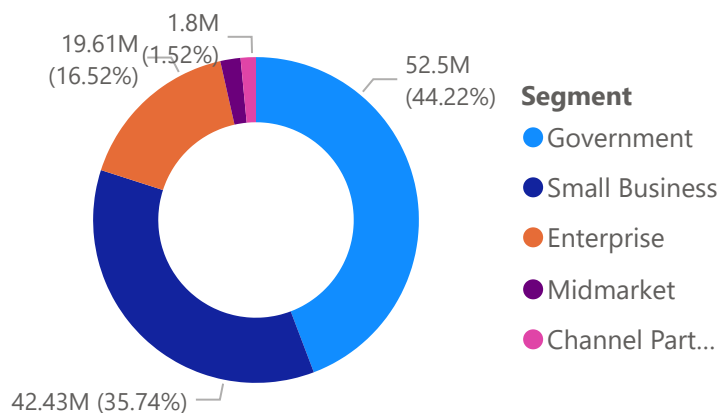
Sum of Sales by Month



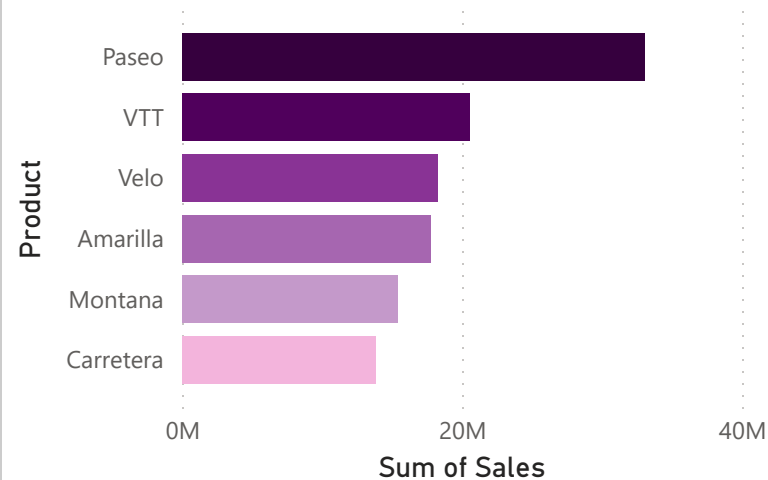
Sales X Segment

Bar Chart

Pie Chart



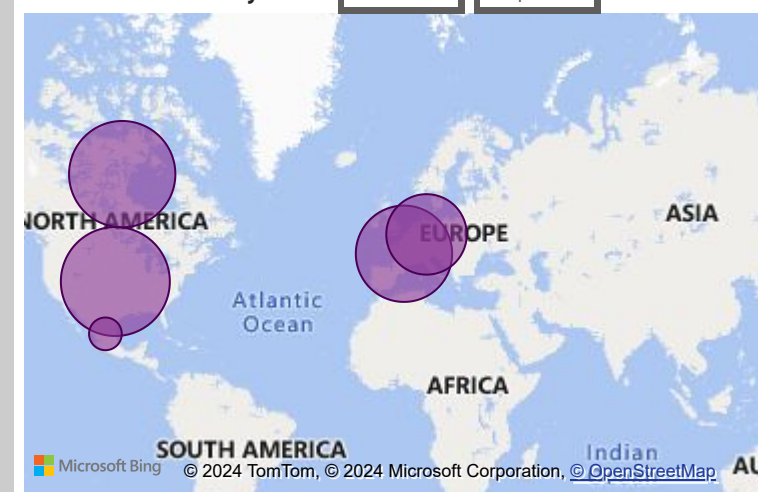
Sum of Sales by Product



Sales X Country

Tree Chart

Map Chart





Detailed Profit Report

2013

2014

Year

2014

Cour

Sum of Profit
13,015,237.75

2014

13,015,237.75

Canada
2,721

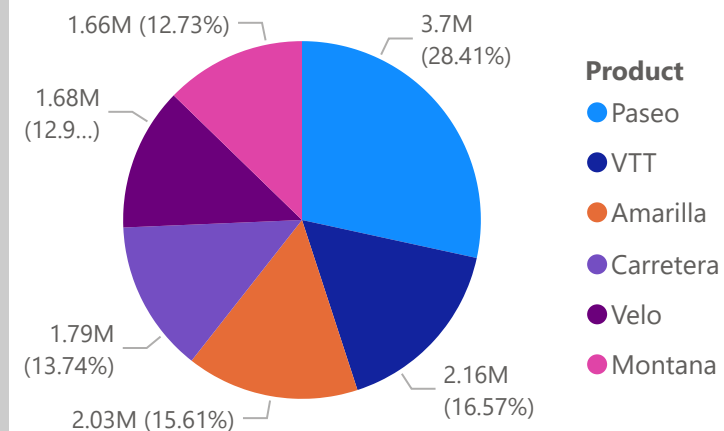
France
2,969

Germany
2,562


Mexico
2,314

United States
2,442

Sum of Profit by Product



Sum of Profit by Segment



Sum of Profit by Quarter

● Increase ● Decrease ● Total

