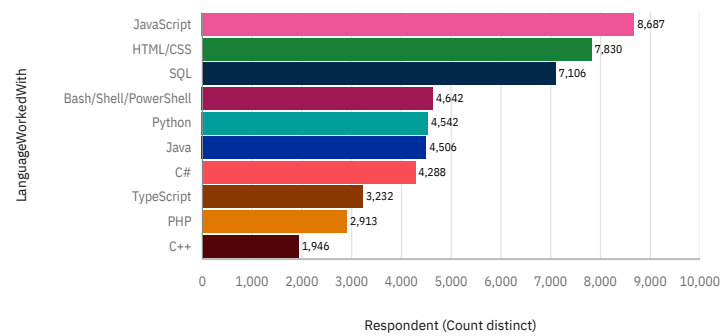
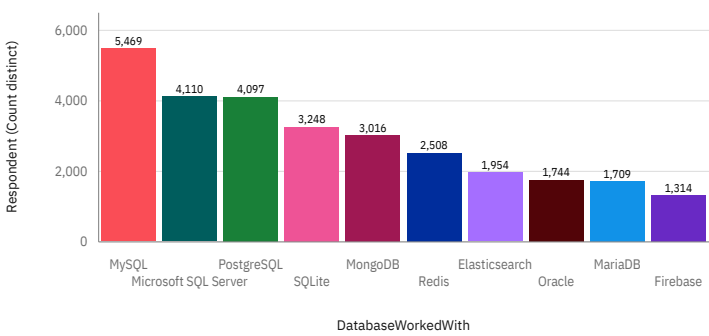


Current Technology Usage

Top 10 Language Worked With



1 Top 10 Database Worked With

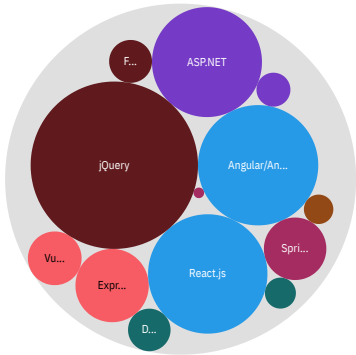


2

Platform Worked With



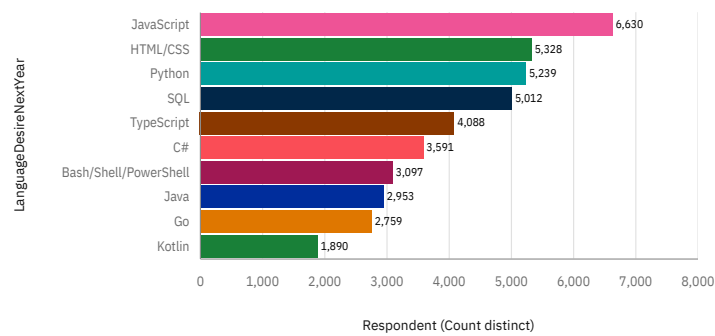
Top 10 WebFrameWorkedWith.



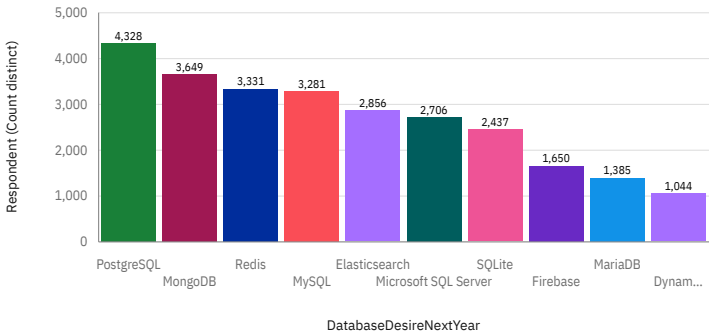
3

Future Technology Trend

Top 10 Language Desire Next Year

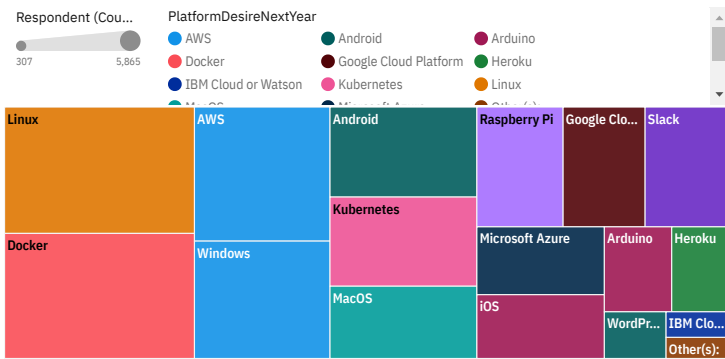


4 Top 10 Database Desire Next Year

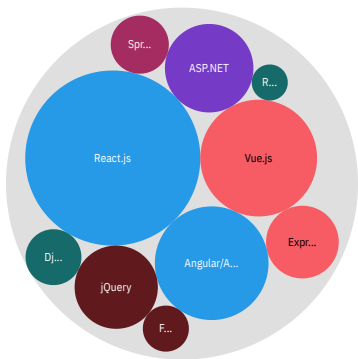


5

Platform Desire Next Year



6 Top 10 Web Frame Desire Next Year

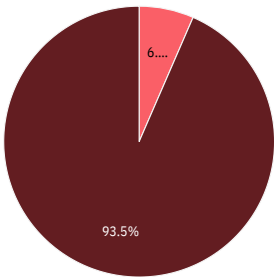


7

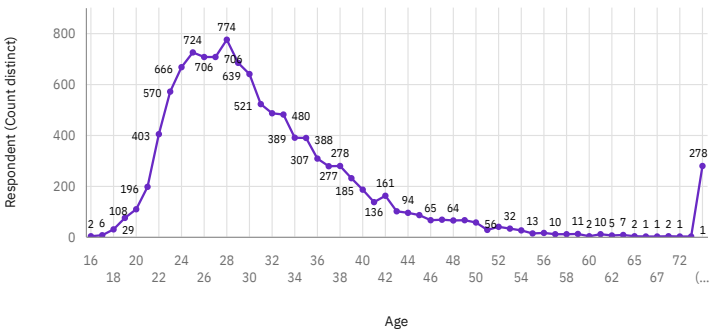
Demographics

Respondent by Gender

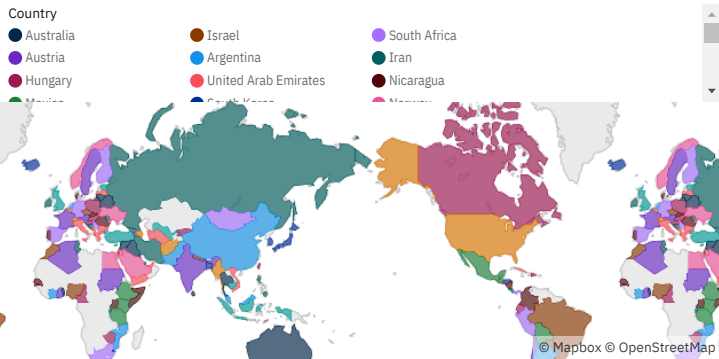
Gender
Woman Man



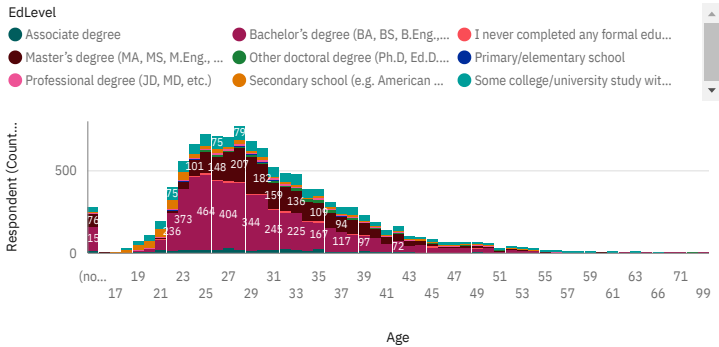
Respondent Count by Age



Country for Country regions



Respondent Count by Gender, classified by Formal Education Level.



Filter(s) applied to the visualization(s):

Widget 1

LanguageWorkedWith Excludes: (no value)
Respondent Top 10

Widget 2

DatabaseWorkedWith Excludes: (no value)
Respondent Top 10

Widget 3

WebFrameWorkedWith Excludes: (no value)

Widget 4

LanguageDesireNextYear Excludes: (no value)
Respondent Top 10

Widget 5

DatabaseDesireNextYear Excludes: (no value)
Respondent Top 10

Widget 6

PlatformDesireNextYear Excludes: (no value)

Widget 7

WebFrameDesireNextYear Excludes: (no value)
Respondent Top 10

Widget 8

Gender Includes: Man, Woman

Widget 9

Gender Includes: Man, Woman

Widget 10

Gender Includes: Man, Woman

Widget 11

EdLevel Excludes: (no value)
Gender Includes: Man, Woman