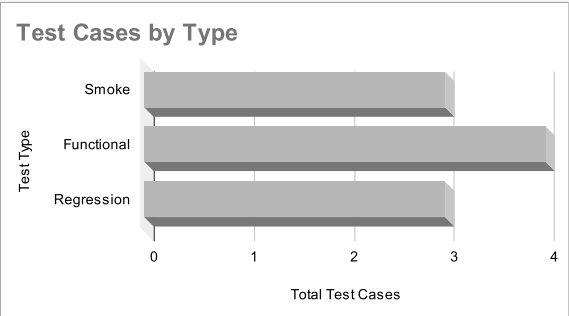
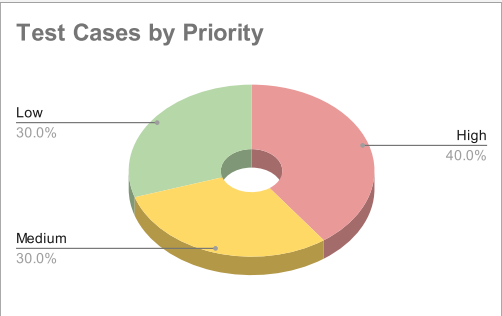
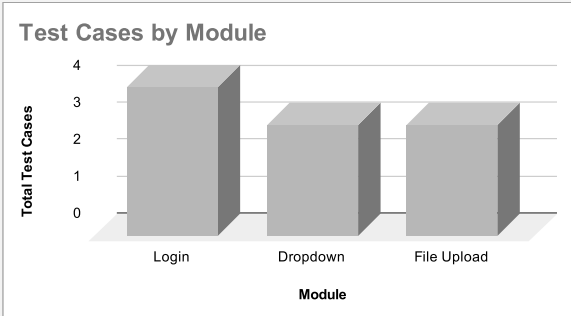
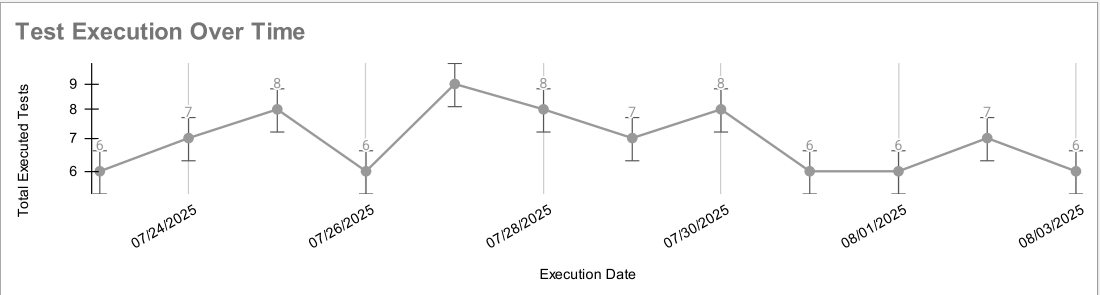
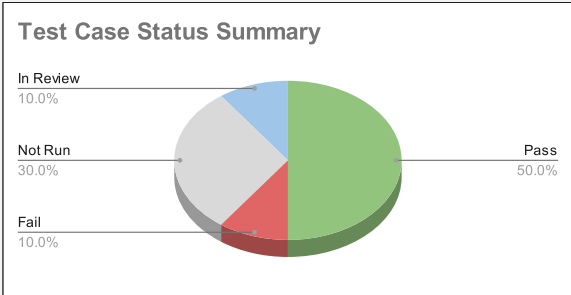


Test Dashboard

----Test Case Distribution----



----Test Execution Report----



Portfolio_TestCases

Module	Total Test Cases
Login	4
Dropdown	3
File Upload	3
Total	10

Status	Total Test Cases
Pass	5
Fail	1
Not Run	3
In Review	1
Total Test	10
Total Executed Tests	6

Summary Data

Priority	Total Test Cases
High	4
Medium	3
Low	3
Total	10

Test Type	Total Test Cases
Smoke	3
Functional	4
Regression	3
Total	10

 Execution Date	Total Executed Tests
07/23/2025	6
07/24/2025	7
07/25/2025	8
07/26/2025	6
07/27/2025	9
07/28/2025	8
07/29/2025	7
07/30/2025	8
07/31/2025	6
08/01/2025	6
08/02/2025	7
08/03/2025	6

Test Case ID	Title	Module	Test Type	Precondition	Test Step	Test Data	Expected Result	Actual Result	Status	Tested By	Test Date dd/mm/yyyy	Priority
TC-001	Login successfully with valid credentials	Login	Smoke	User is on login page	1. Enter username 'vinayak' 2. Enter password 'automation' 3. Click Login button	Username: vinayak Password: automation	- Username is accepted - Password is masked - Congratulations, you logged in successfully	Username accepted, password masked, and user logged in successfully.	Pass	Vinayak M.	03/08/2025	High
TC-002	Show error for invalid credentials	Login	Functional	User is on login page	1. Enter username 'wrongUser' 2. Enter password 'wrongPass' 3. Click Login button	Username: wrongUser Password: wrongPass	- Username is accepted - Password is masked - Please enter valid username/password	Username accepted, password masked, but application showed "Please enter valid username/password" error as expected.	In Review	-		High
TC-003	Show validation message for empty credentials	Login	Functional	User is on login page	1. Leave username field empty 2. Leave password field empty 3. Click Login button	Username: (empty) Password: (empty)	- Blank username field is accepted - Blank password field is accepted - Username/Password field should not be blank	Blank username/password fields accepted and appropriate validation message displayed: "Username/Password field should not be blank."	Fail	Vinayak M.	03/08/2025	Medium
TC-004	Allow login after a failed attempt	Login	Regression	User is on login page	1. Enter invalid credentials 2. Reload the login page 3. Enter valid credentials	First: wrongUser/wrongPass Then: vinayak/automation	- Please enter valid username/password - Login page is refreshed - Congratulations, you logged in successfully	Invalid credentials rejected with error message, login page refreshed, and user successfully logged in with valid credentials.	Not Run	-		Low

Test Case ID	Title	Module	Test Type	Precondition	Test Step	Test Data	Expected Result	Actual Result	Status	Tested By	Test Date dd/mm/yyyy	Priority
TC-005	Select value from static dropdown	Dropdown	Smoke	User is on dropdown page	1. Open static dropdown 2. Select option 'jeep'	Option: jeep	- Dropdown options are visible - Option 'jeep' is selected	Static dropdown opened successfully and option 'jeep' was selected.	Pass	Tester1	03/08/2025	Low
TC-006	Search and select from searchable dropdown	Dropdown	Functional	User is on dropdown page	1. Click on searchable dropdown 2. Type 'Jaguar' 3. Select 'Jaguar'	Search term: Jaguar	- Search input appears - Filtered options show 'Jaguar' - Option 'Jaguar' is selected	Search field appeared, filtered options showed 'Jaguar', and the option was selected.	Pass	Tester1	03/08/2025	Medium
TC-007	Select value from custom dropdown	Dropdown	Regression	User is on dropdown page	1. Click on custom dropdown 2. Select option 'Ferrari'	Option: Ferrari	- Options appear - Option 'Ferrari' is selected	Custom dropdown options appeared and 'Ferrari' was selected successfully.	Not Run	-		High

Test Case ID	Title	Module	Test Type	Precondition	Test Step	Test Data	Expected Result	Actual Result	Status	Tested By	Test Date dd/mm/yyyy	Priority
TC-008	Upload file using standard input	File Upload	Smoke	User is on file upload page	1. Click on file input	File: test-file.txt	- File picker opens	File picker opened and 'test-file.txt' was uploaded successfully.	Pass	Tester3	03/08/2025	Low
					2. Select file 'test-file.txt'		- File selected: test-file.txt					
TC-009	Upload file using drag and drop	File Upload	Functional	User is on file upload page	1. Drag 'test-file.txt' over dropzone	File: test-file.txt	- Dropzone highlights	Dropzone highlighted and file 'test-file.txt' was uploaded successfully via drag-and-drop.	Not Run	-		Medium
					2. Drop file		- File selected: test-file.txt					
TC-010	Upload file using custom uploader	File Upload	Regression	User is on file upload page	1. Click on custom upload element	File: test-file.txt	- File picker opens	Custom file picker opened and file 'test-file.txt' was selected successfully.	Pass	Tester3	03/08/2025	High
					2. Select 'test-file.txt'		- File selected: test-file.txt					