

SUPER STORE REPORT

STATES

State

☐ Select all

☐ Alabama

☐ Arizona

☐ Arkansas

☐ California

☐ Colorado

☐ Connecticut

☐ Delaware

☐ District of C...

☐ Florida

☐ Georgia

☐ Idaho

☐ Illinois

☐ Indiana

☐ Iowa

☐ Kansas

☐ Kentucky

☐ Louisiana

☐ Maine

☐ Maryland

☐ Massachus...

☐ Michigan

☐ Minnesota

☐ Mississippi

☐ Missouri

☐ Montana

☐ Nebraska

☐ Nevada

☐ New Hamps...

☐ New Jersey

2.30M

Sum of Sales

286.40K

Sum of Profit

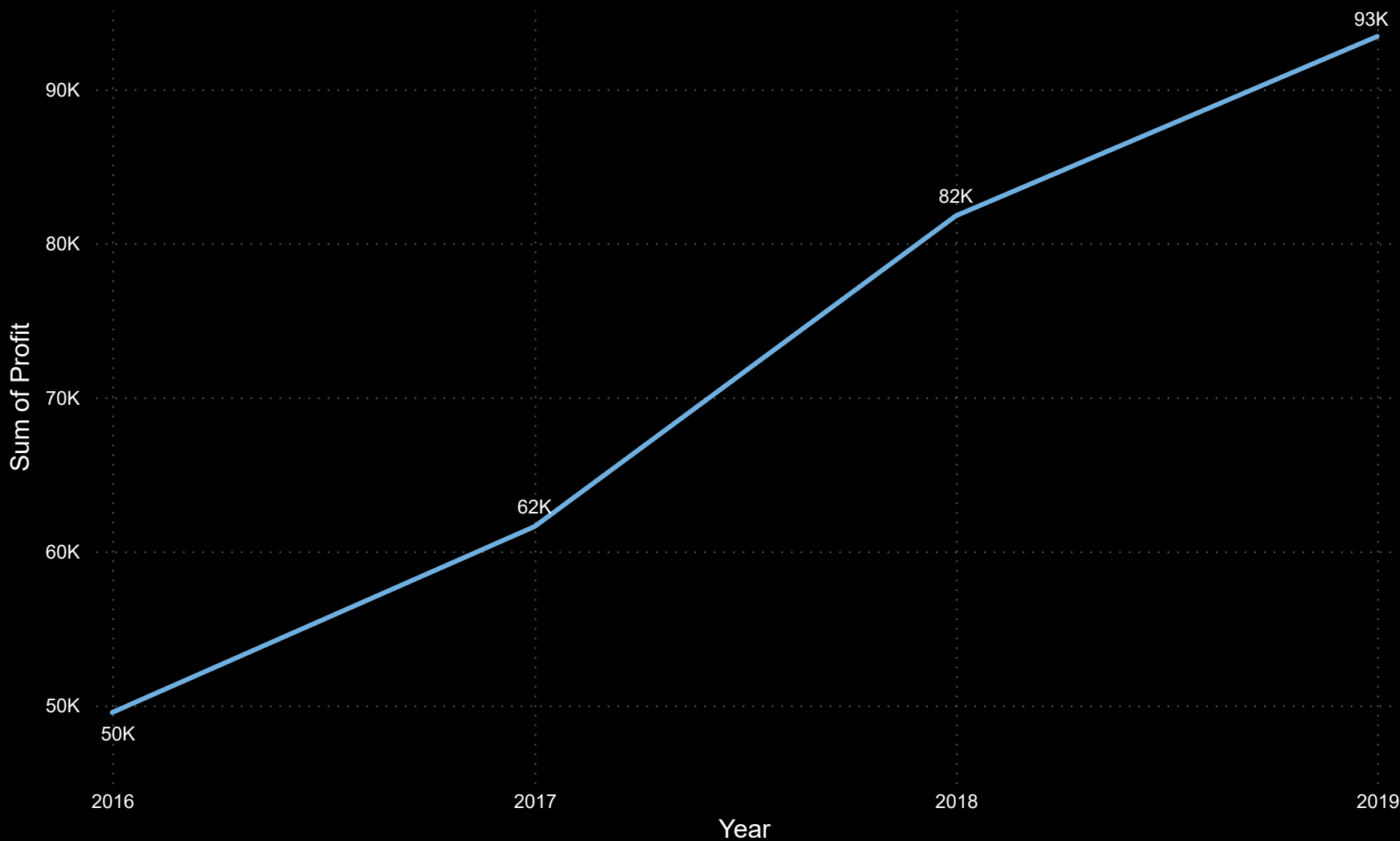
38K

Sum of Quantity

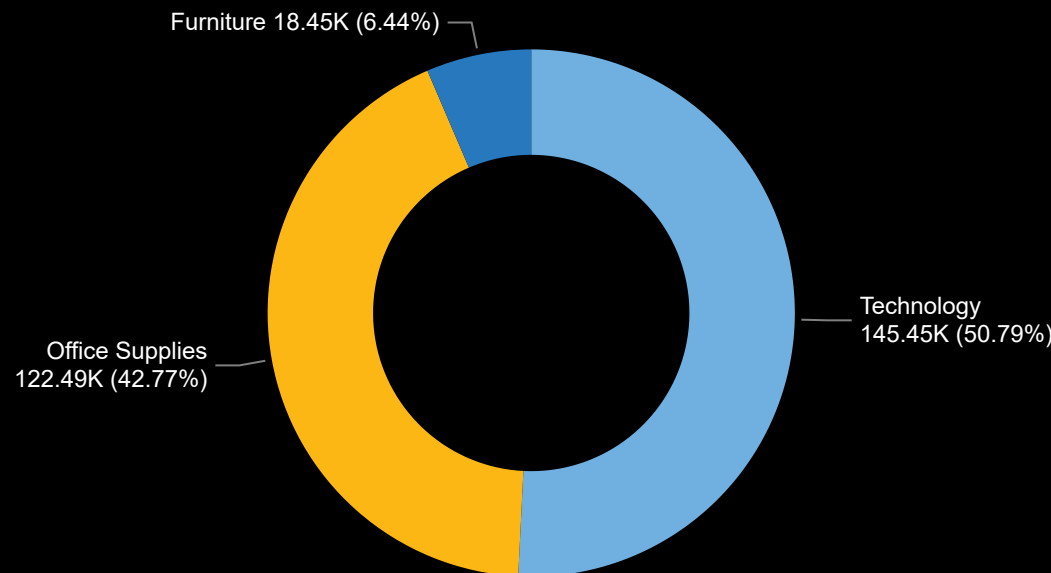
TOTAL PROFITS

Sub-Category	Central	East	South	West	Total
Accessories	33,956.08	45,033.37	27,276.75	61,114.12	1,67,380.32
Appliances	23,582.03	34,188.47	19,525.33	30,236.34	1,07,532.16
Art	5,765.34	7,485.76	4,655.62	9,212.07	27,118.79
Binders	56,923.28	53,498.00	37,030.34	55,961.11	2,03,412.73
Bookcases	24,157.18	43,819.33	10,899.36	36,004.12	1,14,880.00
Chairs	85,230.65	96,260.68	45,176.45	1,01,781.33	3,28,449.10
Copiers	37,259.57	53,219.46	9,299.76	49,749.24	1,49,528.03
Envelopes	4,636.87	4,375.87	3,345.56	4,118.10	16,476.40
Fasteners	778.03	819.72	503.32	923.22	3,024.28
Furnishings	15,254.37	29,071.38	17,306.68	30,072.73	91,705.16
Labels	2,451.47	2,602.93	2,353.18	5,078.73	12,486.31
Machines	26,797.38	66,106.17	53,890.96	42,444.12	1,89,238.63
Paper	17,491.90	20,172.60	14,150.98	26,663.72	78,479.21
Phones	72,403.28	1,00,614.98	58,304.44	98,684.35	3,30,007.05
Storage	45,930.11	71,612.58	35,768.06	70,532.85	2,23,843.61
Supplies	9,467.37	10,760.12	8,318.93	18,127.12	46,673.54
Tables	39,154.97	39,139.81	43,916.19	84,754.56	2,06,965.53
Total	5,01,239.89	6,78,781.24	3,91,721.91	7,25,457.82	22,97,200.86

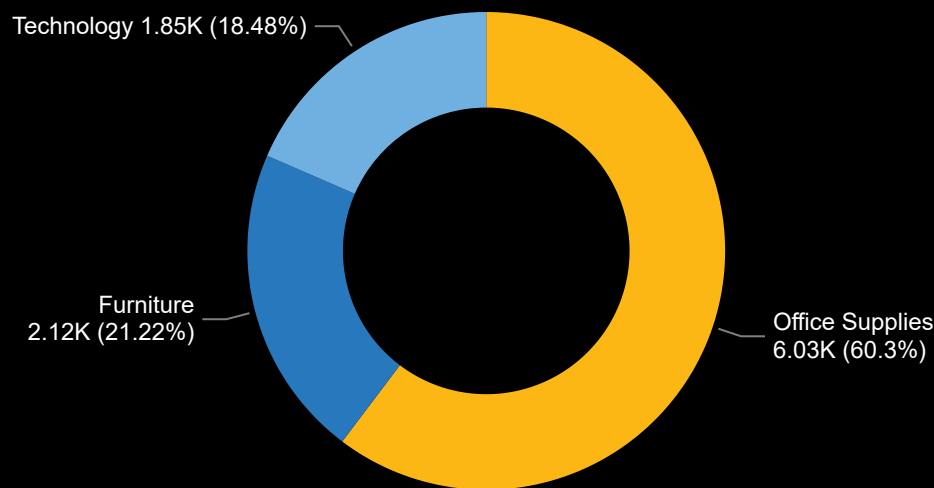
Sum of Profit by Year



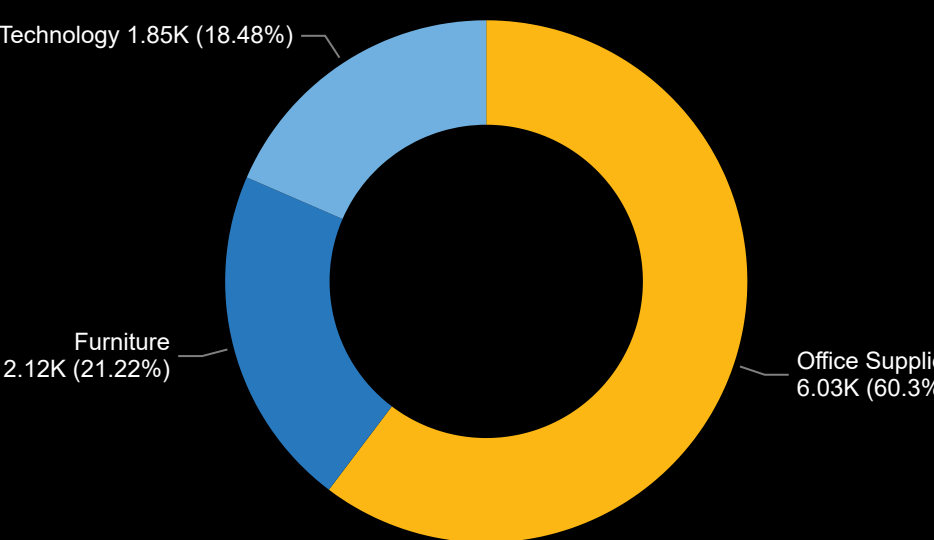
Profit by Category



Profit by Category



Profit by Category



Profit by Sub-Category

