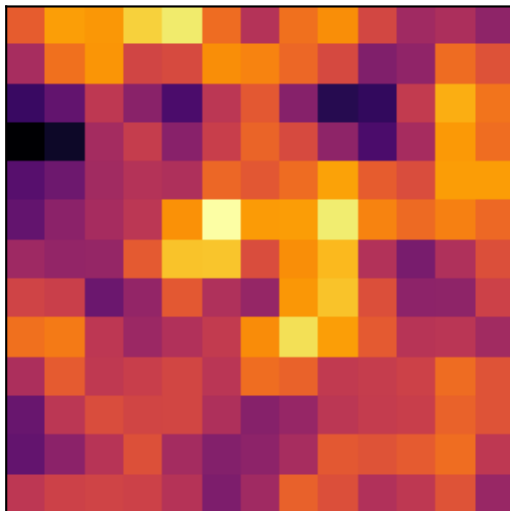
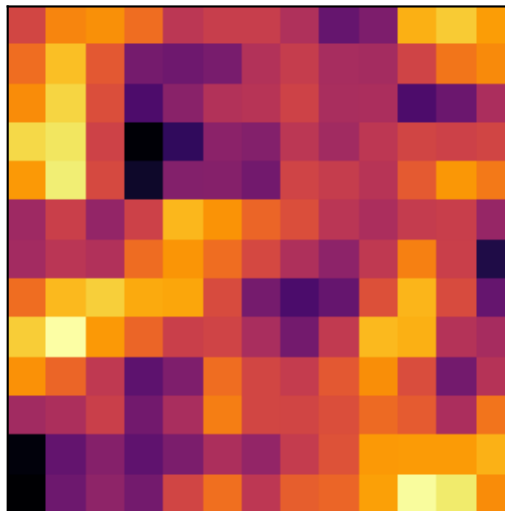


0-250 days




RMS: 9.615×10^{26} , Stacked: 10
Max L: 2.483×10^{27} , S/N: 2.582

250-500 days



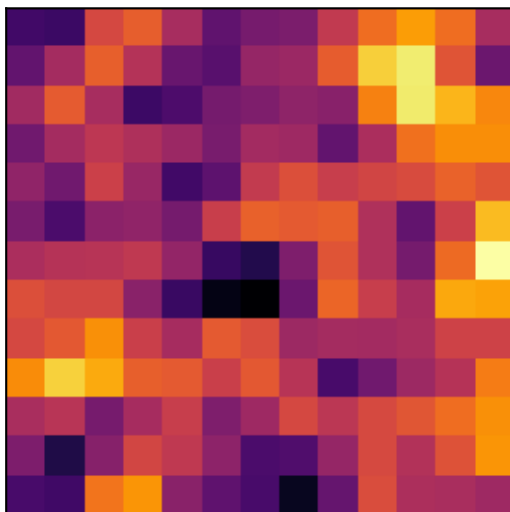
RMS: 4.299×10^{27} , Stacked: 6
Max L: 1.046×10^{28} , S/N: 2.434

500-1000 days



RMS: 1.210×10^{27} , Stacked: 17
Max L: 3.443×10^{27} , S/N: 2.847

1000-3000 days



RMS: 6.123×10^{26} , Stacked: 16
Max L: 1.800×10^{27} , S/N: 2.940