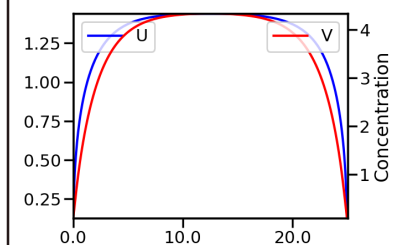


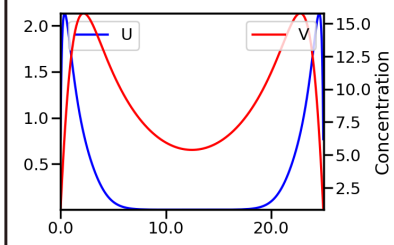
No. peaks ≤ 1

No pattern,
homogeneous



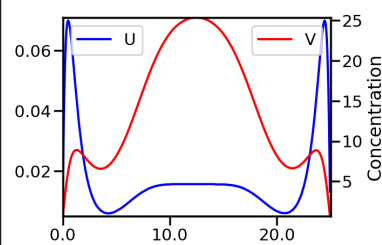
No. peaks = 2

No pattern, Boundary
effect



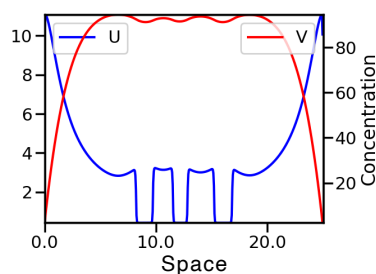
No. peaks = 3

Weak pattern



No. peaks = 4

Intermediate pattern



No. peaks ≥ 5

Strong pattern

