



Status:	Open
Project:	Training Center
Component/s:	GregOlsen.PhotoStudio
Affects Version/s:	1.0
Fix Version/s:	None
Security Level:	Leads and Reporter only (Security level Leads and Reporter)

Type:	Bug	Priority:	Major
Reporter:	Martin Howlader	Assignee:	Unassigned
Resolution:	Unresolved	Votes:	0
Labels:	None		
Remaining Estimate:	Not Specified		
Time Spent:	Not Specified		
Original Estimate:	Not Specified		
Environment:	OS: Windows 11 Pro 64-bit operating system Browser: Google Chrome Version 120.0.6099.225 (Official Build) (64-bit)		

Attachments:	 GO_requirements_2nd_Checkbox.png  Win11_64bit_GoogleChrome_1.0_Second_Checkbox.mp4
Severity/Importance:	3-Average
Error Type:	Functional

Description

Steps to reproduce:

1. Open [+https://photostudio.demohoster.com/+]
2. Click sessions
3. Click the Book Now button on the Mini Studio Session
4. Click the book button
5. Pay attention to the checkbox for "Save this information for next time"

Actual result: The checkbox for "Save this information for next time" cannot be checked. Please see [Win11_64bit_GoogleChrome_1.0_Second_Checkbox.mp4](#)

Expected result: According to the requirements, the checkbox for "Save this information for next time" should be checked. Please see [GO_requirements_2nd_Checkbox.png](#)

Additional information:

- The same issue is reproduced in the Mini Outdoor Session and Standard Session.



Status:	Open
Project:	Training Center
Component/s:	GregOlsen.PhotoStudio
Affects Version/s:	1.0
Fix Version/s:	None
Security Level:	Leads and Reporter only (Security level Leads and Reporter)

Type:	Bug	Priority:	Major
-------	-----	-----------	-------

Reporter:	Martin Howlader	Assignee:	Unassigned
Resolution:	Unresolved	Votes:	0
Labels:	None		
Remaining Estimate:	Not Specified		
Time Spent:	Not Specified		
Original Estimate:	Not Specified		
Environment:	OS: Windows 11 Pro 64-bit operating system Browser: Google Chrome Version 120.0.6099.225 (Official Build) (64-bit)		
Attachments:	GO_requirements_No links to corresponding galleries.png Win11_64bit_GoogleChrome_1.0_Home_no links_galleries.mp4		
Severity/Importance:	2-Major		
Error Type:	Functional		



Description
Steps to reproduce: <ol style="list-style-type: none"> 1. Open https://photostudio.demohoster.com/ 2. Click on each image for the demo part 3. Pay attention to the image Actual result: There are no links to the corresponding galleries. Please see Win11_64bit_GoogleChrome_1.0_Home_no links_galleries.mp4 Expected result: According to the requirements, there should have been links to corresponding galleries. Please see GO_requirements_No links to corresponding galleries.png

❖❖❖

[QATC-831582] [Connect: Clients: There is no link added to "Lauren Lucia"](#) Created: 22/Jan/24 Updated: 22/Jan/24

Status:	Open		
Project:	Training Center		
Component/s:	GregOlsen.PhotoStudio		
Affects Version/s:	1.0		
Fix Version/s:	None		
Security Level:	Leads and Reporter only (Security level Leads and Reporter)		
Type:	Bug	Priority:	Major
Reporter:	Martin Howlader	Assignee:	Unassigned
Resolution:	Unresolved	Votes:	0
Labels:	None		
Remaining Estimate:	Not Specified		
Time Spent:	Not Specified		
Original Estimate:	Not Specified		
Environment:	OS: Windows 11 Pro 64-bit operating system Browser: Google Chrome Version 120.0.6099.225 (Official Build) (64-bit)		
Attachments:			
Severity/Importance:	2-Major		
Error Type:	Functional		

Description
Steps to reproduce: <ol style="list-style-type: none">1. Open [+https://photostudio.demohoster.com/+]2. Hover the mouse cursor over "Connect"3. Click "Clients"4. Click on Lauren Lucia5. Pay attention to the Clients page Actual result: There is no link added to "Lauren Lucia." Please see Win11_64bit_GoogleChrome_1.0_Clients_Lauren Lucia.mp4 Expected result: According to the requirements, there should have been a link with Lauren Lucia's picture. Please see GO_requirements_Clients_Lauren Lucia.png
<div><div></div><div></div><div></div></div>

[QATC-831576] Connect: Clients: The page reloads when clicking on Elizabeth Auffenberg <small>Created: 22/Jan/24 Updated: 22/Jan/24</small>			
Status:	Open		
Project:	Training Center		
Component/s:	GregOlsen.PhotoStudio		
Affects Version/s:	1.0		
Fix Version/s:	None		
Security Level:	Leads and Reporter only <small>(Security level Leads and Reporter)</small>		
Type:	Bug	Priority:	Major
Reporter:	Martin Howlader	Assignee:	Unassigned
Resolution:	Unresolved	Votes:	0
Labels:	None		
Remaining Estimate:	Not Specified		
Time Spent:	Not Specified		
Original Estimate:	Not Specified		
Environment:	OS: Windows 11 Pro 64-bit operating system Browser: Google Chrome Version 120.0.6099.225 (Official Build) (64-bit)		
Attachments:	 Additional_information_Clients_reload.png  Win11_64bit_GoogleChrome_1.0_Clients_reload.mp4		
Severity/Importance:	2-Major		
Error Type:	Functional		

Description
Steps to reproduce: <ol style="list-style-type: none">1. Open https://photostudio.demohoster.com/2. Hover the mouse cursor over "Connect"3. Click "Clients"4. Click on Clients no. 25. Pay attention to the Clients page Actual result: The page reloads when clicking on Elizabeth Auffenberg. Please see Win11_64bit_GoogleChrome_1.0_Clients_reload.mp4 Expected result: The client page should not reload when clicking on client number 2. Additional information: The same issue reproduces with the following clients: <ul style="list-style-type: none">• Ashley & Rich Baccari

- Max & Tara Axler
 - Pedro Castillo
 - Yasmine Ghaemi
 - Yaungeun Han
 - Jennifer Harris
 - Nikki Thiess-Kusiak
 - Patricia Leunis
 - Lauren Lucia
 - Lucienne Von Doz
- Please see [Additional_information_Clients_reload.png](#)



[QATC-831566] [Connect: Philanthropy: Alexandra Frida and Cluse Watches quotations are missing](#) Created: 22/Jan/24 Updated: 22/Jan/24

Status:	Open
Project:	Training Center
Component/s:	GregOlsen.PhotoStudio
Affects Version/s:	1.0
Fix Version/s:	None
Security Level:	Leads and Reporter only (Security level Leads and Reporter)

Type:	Bug	Priority:	Major
Reporter:	Martin Howlader	Assignee:	Unassigned
Resolution:	Unresolved	Votes:	0
Labels:	None		
Remaining Estimate:	Not Specified		
Time Spent:	Not Specified		
Original Estimate:	Not Specified		
Environment:	OS: Windows 11 Pro 64-bit operating system Browser: Google Chrome Version 120.0.6099.225 (Official Build) (64-bit)		

Attachments:	GO_requirements_Philanthropy_quote.png Win11_64bit_GoogleChrome_1.0_Philanthropy_quotes.png
Severity/Importance:	3-Average
Error Type:	GUI

Description
Steps to reproduce: <ol style="list-style-type: none">1. Open https://photostudio.demohoster.com/2. Hover the mouse cursor over "Connect"3. Click Philanthropy4. Pay attention to the bottom of the page in the middle
Actual result: Alexandra Frida and Cluse Watches quotations are missing. Please see Win11_64bit_GoogleChrome_1.0_Philanthropy_quotes.png
Expected result: According to the requirements, Alexandra Frida and Cluse Watches quotations should have been on the Philanthropy page. Please see GO_requirements_Philanthropy_quote.png



[QATC-831377] [Book Information: Mini Studio Session: Contact Information: The validation message becomes visible when the company field is left blank and the "Continue to Payment Method" button is clicked](#) Created: 21/Jan/24 Updated: 21/Jan/24

Status:	Open		
Project:	Training Center		
Component/s:	GregOlsen.PhotoStudio		
Affects Version/s:	1.0		
Fix Version/s:	None		
Security Level:	Leads and Reporter only (Security level Leads and Reporter)		

Type:	Bug	Priority:	Major
Reporter:	Martin Howlader	Assignee:	Unassigned
Resolution:	Unresolved	Votes:	0
Labels:	None		
Remaining Estimate:	Not Specified		
Time Spent:	Not Specified		
Original Estimate:	Not Specified		
Environment:	OS: Windows 11 Pro 64-bit operating system Browser: Google Chrome Version 120.0.6099.225 (Official Build) (64-bit)		

Attachments:	GO_requirements_Company.png Win11_64bit_GoogleChrome_1.0_Company_Validation.png
Severity/Importance:	2-Major
Error Type:	Functional

Description

Steps to reproduce: <ol style="list-style-type: none">1. Open https://photostudio.demohoster.com/2. Click sessions3. Click the Book Now button on the Mini Studio Session4. Click the book button5. Fill all the information except Company field6. Click the Continue to Payment method button <ol style="list-style-type: none">1. Pay attention to the Company field <p>Actual result: The validation message becomes visible when the company field is left blank and the "Continue to Payment Method" button is clicked. Please see Win11_64bit_GoogleChrome_1.0_Company_Validation.png</p> <p>Expected result: According to the requirements, no validation message should appear if the company field is left blank and the payment button is clicked. Please see GO_requirements_Company.png</p> <p>Additional information:</p> <ul style="list-style-type: none">• The same issue is reproduced in both the Mini Outdoor Session and the Standard Session.

Comments

Comment by [Martin Howlader](#) [21/Jan/24]

Steps to reproduce: <ol style="list-style-type: none">1. Open https://photostudio.demohoster.com/2. Click sessions3. Click the Book Now button on the Mini Studio Session4. Click the book button

5. Fill all the information except Company field

6. Click the Continue to Payment method button

7. Pay attention to the Company field

[QATC-831369] Payment: The payment page fails to load when the "Continue to Payment Method" button is clicked

Created: 21/Jan/24 Updated:

21/Jan/24

Status:

Open

Project:

Training Center

Component/s:

GregOlsen.PhotoStudio

Affects Version/s:

1.0

Fix Version/s:

None

Security Level:

Leads and Reporter only (Security level Leads and Reporter)

Type:

Bug

Priority:

Major

Reporter:

Martin Howlader

Assignee:

Unassigned

Resolution:

Unresolved

Votes:

0

Labels:

None

Remaining Estimate:

Not Specified

Time Spent:

Not Specified

Original Estimate:

Not Specified

Environment:

OS: Windows 11 Pro 64-bit operating system

Browser: Google Chrome Version 120.0.6099.225 (Official Build) (64-bit)

Attachments:

Win11_64bit_GoogleChrome_1.0_Payment page not found.mp4

Severity/Importance:

1-Critical

Error Type:

Functional

Description

Steps to reproduce:

1. Open <https://photostudio.demohoster.com/>

2. Click sessions

3. Click the Book now button on Mini Studio Session

4. Click the book button

5. Fill all the contact information

6. Click the "Continue to Payment Method" button

7. Pay attention to "404-page not found."

Actual result:

The payment page fails to load when the "Continue to Payment Method" button is clicked. Please see [Win11_64bit_GoogleChrome_1.0_Payment page not found.mp4](#)

Expected result:

The payment page should load when the "Continue to Payment Method" button is clicked.


Additional information:

The same issue is reproduced in both the Mini Outdoor Session and Standard Session.

Created: 21/Jan/24 Updated: 21/Jan/24

Status:	Open		
Project:	Training Center		
Component/s:	GregOlsen.PhotoStudio		
Affects Version/s:	1.0		
Fix Version/s:	None		
Security Level:	Leads and Reporter only (Security level Leads and Reporter)		

Type:	Bug	Priority:	Major
Reporter:	Martin Howlader	Assignee:	Unassigned
Resolution:	Unresolved	Votes:	0
Labels:	None		
Remaining Estimate:	Not Specified		
Time Spent:	Not Specified		
Original Estimate:	Not Specified		
Environment:	OS: Windows 11 Pro 64-bit operating system Browser: Google Chrome Version 120.0.6099.225 (Official Build) (64-bit)		

Attachments:	 Win11_64bit_GoogleChrome_1.0_Standard_Payment button_displaced.png
Severity/Importance:	2-Major
Error Type:	GUI

Description

Steps to reproduce:

1. Open <https://photostudio.demohoster.com/>
2. Click sessions
3. Click the Book now button on the Standard Session
4. Click the book button
5. Pay attention to Continue to the payment method button

Actual result: The "Continue to Payment Method" button has shifted to the left side. Please see [Win11_64bit_GoogleChrome_1.0_Standard_Payment butto_displaced.png](#)

Expected result: The "Continue to Payment Method" button should be at the bottom of the page in the middle.



Created: 21/Jan/24 Updated: 21/Jan/24

Status:	Open		
Project:	Training Center		
Component/s:	GregOlsen.PhotoStudio		
Affects Version/s:	1.0		
Fix Version/s:	None		
Security Level:	Leads and Reporter only (Security level Leads and Reporter)		

Type:	Bug	Priority:	Major
Reporter:	Martin Howlader	Assignee:	Unassigned

Resolution:	Unresolved	Votes:	0
Labels:	None		
Remaining Estimate:	Not Specified		
Time Spent:	Not Specified		
Original Estimate:	Not Specified		
Environment:	OS: Windows 11 Pro 64-bit operating system Browser: Google Chrome Version 120.0.6099.225 (Official Build) (64-bit)		

Attachments:	GO_requirements_Checkbox_Unchecked.png Win11_64bit_GoogleChrome_1.0_MiniStudio_Checkbox.png
Severity/Importance:	3-Average
Error Type:	GUI

Description

Steps to reproduce:

1. Open <https://photostudio.demohoster.com/>
2. Click sessions
3. Click the Book Now button on the Mini Studio Session
4. Click the book button
5. Pay attention to the checkbox in the Contact Information

Actual result: The checkbox is automatically checked by default when entering the Book Information page. Please see [Win11_64bit_GoogleChrome_1.0_MiniStudio_Checkbox.png](#)

Expected result: According to the requirements, the checkbox should be unchecked by default. Please see [GO_requirements_Checkbox_Unchecked.png](#)

Additional information:

- The same issue is reproduced in the checkboxes for Mini Outdoor Session and Standard Session.



[QATC-831344] **Book Session: Mini Studio Session: Book Information: The total price calculation is inaccurate when booking by adding more subject drop-down values** Created: 21/Jan/24 Updated: 21/Jan/24

Status:	Open
Project:	Training Center
Component/s:	GregOlsen.PhotoStudio
Affects Version/s:	1.0
Fix Version/s:	None
Security Level:	Leads and Reporter only (Security level Leads and Reporter)

Type:	Bug	Priority:	Major
Reporter:	Martin Howlader	Assignee:	Unassigned
Resolution:	Unresolved	Votes:	0
Labels:	None		
Remaining Estimate:	Not Specified		
Time Spent:	Not Specified		
Original Estimate:	Not Specified		
Environment:	OS: Windows 11 Pro 64-bit operating system Browser: Google Chrome Version 120.0.6099.225 (Official Build) (64-bit)		

Attachments:	GO_requirements_MiniStudio_Calculation.png Win11_64bit_GoogleChrome_1.0_MiniStudio_Calculation.mp4
---------------------	---

Severity/Importance:	2-Major
Error Type:	Functional

Description

Steps to reproduce:

1. Open <https://photostudio.demohoster.com/>
2. Click sessions
3. Click the Book Now button on the Mini Studio Session
4. Select additional subjects in the drop-down value 2
5. Click the Book button
6. Pay attention to the total price

Actual result: The total price calculation is inaccurate when booking by adding more subject drop-down values. Please see [Win11_64bit_GoogleChrome_1.0_MiniStudio_Calculation.mp4](#)

Expected result: The total price should have been \$360. The calculation is as follows: start price+55×dropdown value=\$250+55×2=\$360 USD. Please see [GO_requirements_MiniStudio_Calculation.png](#)

Additional information:

- The same issue is reproduced when selecting the dropdown values 3, 4, 5, 6, 7, 8, 9, and 10, resulting in an incorrect total price calculation.



[QATC-831326] [Sessions: Standard Session: Additional Subjects: The dropdown displays values ranging from "none" to "7" when the Additional Subjects is selected](#) Created: 21/Jan/24 Updated: 21/Jan/24

Status:	Open
Project:	Training Center
Component/s:	GregOlsen.PhotoStudio
Affects Version/s:	1.0
Fix Version/s:	None
Security Level:	Leads and Reporter only (Security level Leads and Reporter)

Type:	Bug	Priority:	Major
Reporter:	Martin Howlader	Assignee:	Unassigned
Resolution:	Unresolved	Votes:	0
Labels:	None		
Remaining Estimate:	Not Specified		
Time Spent:	Not Specified		
Original Estimate:	Not Specified		
Environment:	OS: Windows 11 Pro 64-bit operating system Browser: Google Chrome Version 120.0.6099.225 (Official Build) (64-bit)		

Attachments:	GO_requirements_Standard_Dropdown.png Win11_64bit_GoogleChrome_1.0_Standard_Dropdown.png
Severity/Importance:	2-Major
Error Type:	Functional

Description

Steps to reproduce:

1. Open <https://photostudio.demohoster.com/>
2. Go to sessions
3. Click the Book now button on the standard session

4. Click the Additional Subjects box
5. Pay attention to the values

Actual result: The dropdown displays values ranging from "none" to "7" when the Additional Subjects is selected. Please see [Win11_64bit_GoogleChrome_1.0_Standard_Dropdown.png](#)

Expected result: The additional subjects dropdown should have 10 values + none in every session. Please see [GO_requirements_Standard_Dropdown.png](#)



[QATC-831317] [Sessions: Standard session: The starting price changes from \\$650 USD to \\$250 USD when entered on the "Book Session" page](#) Created: 21/Jan/24 Updated: 23/Jan/24

Status:	Open
Project:	Training Center
Component/s:	GregOlsen.PhotoStudio
Affects Version/s:	1.0
Fix Version/s:	None
Security Level:	Leads and Reporter only (Security level Leads and Reporter)

Type:	Bug	Priority:	Major
Reporter:	Martin Howlader	Assignee:	Unassigned
Resolution:	Unresolved	Votes:	0
Labels:	None		
Remaining Estimate:	Not Specified		
Time Spent:	Not Specified		
Original Estimate:	Not Specified		
Environment:	OS: Windows 11 Pro 64-bit operating system Browser: Google Chrome Version 120.0.6099.225 (Official Build) (64-bit)		

Attachments:	Win11_64bit_GoogleChrome_1.0_Standard session_after.png Win11_64bit_GoogleChrome_1.0_Standard Session_before.png
Severity/Importance:	2-Major
Error Type:	GUI

Description

Steps to reproduce:

1. Open <https://photostudio.demohoster.com/>
2. Click sessions
3. Click on the Book now button on the Standard Session
4. Pay attention to the start price

Actual result: The starting price changes from USD 650 to USD 250 when entered on the "Book Session" page. Please see [Win11_64bit_GoogleChrome_1.0_Standard Session_before.png](#) & [Win11_64bit_GoogleChrome_1.0_Standard session_after.png](#)

Expected result: The starting price should remain consistent when entered from the "Our Session" page to the "Book Session" page.

Comments

Comment by [Martin Howlader](#) [23/Jan/24]

Error Type: Functional

Comment by [Martin Howlader](#) [21/Jan/24]

Summary: The starting price changes from USD 650 to USD 250 when entered on the "Book Session" page

[QATC-831305] Mini Studio Session: Book Information: Contact Information: There is no space between the checkbox and the sentence

Created: 21/Jan/24 Updated: 21/Jan/24

Status:	Open		
Project:	Training Center		
Component/s:	GregOlsen.PhotoStudio		
Affects Version/s:	1.0		
Fix Version/s:	None		
Security Level:	Leads and Reporter only (Security level Leads and Reporter)		

Type:	Bug	Priority:	Major
Reporter:	Martin Howlader	Assignee:	Unassigned
Resolution:	Unresolved	Votes:	0
Labels:	None		
Remaining Estimate:	Not Specified		
Time Spent:	Not Specified		
Original Estimate:	Not Specified		
Environment:	OS: Windows 11 Pro 64-bit operating system Browser: Google Chrome Version 120.0.6099.225 (Official Build) (64-bit)		

Attachments:	Win11_64bit_GoogleChrome_1.0_No space_checkbox.png
Severity/Importance:	4-Minor
Error Type:	GUI

Description

Steps to reproduce:

1. Open <https://photostudio.demohoster.com/>

2. Click sessions

3. Click on the "Book now" button of the Mini Studio Session

4. Click on the "Book" button of the Mini Studio Session

5. Scroll down to "Contact Information."

6. Pay attention to two checkboxes

Actual result:

There is no space between the checkbox and the sentence. Please see [Win11_64bit_GoogleChrome_1.0_No space_checkbox.png](#)

Expected result:

There should be a space between the checkbox and the sentence.

Additional information:



The same issue is reproduced in the contact information for the Mini Outdoor Session and Standard Session.

[QATC-831289] Connect: Clients: The customer list appears to be sorted in a random order when the clients page is opened

Created: 21/Jan/24

Updated: 21/Jan/24

Status:	Open
Project:	Training Center

Component/s:	GregOlsen.PhotoStudio		
Affects Version/s:	1.0		
Fix Version/s:	None		
Security Level:	Leads and Reporter only (Security level Leads and Reporter)		
Type:	Bug	Priority:	Major
Reporter:	Martin Howlader	Assignee:	Unassigned
Resolution:	Unresolved	Votes:	0
Labels:	None		
Remaining Estimate:	Not Specified		
Time Spent:	Not Specified		
Original Estimate:	Not Specified		
Environment:	OS: Windows 11 Pro 64-bit operating system Browser: Google Chrome Version 120.0.6099.225 (Official Build) (64-bit)		
Attachments:	 GO_requirements_Clients_photo_order.mp4  Win11_64bit_GoogleChrome_1.0_Clients_Incorrect_photo_order.png		
Severity/Importance:	3-Average		
Error Type:	GUI		

Description

Steps to reproduce:

1. Open <https://photostudio.demohoster.com/>
2. Click "Connect"
3. Go to "Clients"
4. Pay attention to the customer list

Actual result: The customer list appears to be sorted in a random order when the clients page is opened. Please see [Win11_64bit_GoogleChrome_1.0_Clients_Incorrect_photo.png](#)



Expected result: The customer list should have been organized according to the specified requirements. Please see [GO_requirements_Clients_photo_order.mp4](#)





[QATC-831281] [Connect: Clients: The titles of photo number 15 and 18 have been swapped with each other](#) Created: 21/Jan/24 Updated: 21/Jan/24

Status:	Open
Project:	Training Center
Component/s:	GregOlsen.PhotoStudio
Affects Version/s:	1.0
Fix Version/s:	None
Security Level:	Leads and Reporter only (Security level Leads and Reporter)

Type:	Bug	Priority:	Major
Reporter:	Martin Howlader	Assignee:	Unassigned
Resolution:	Unresolved	Votes:	0
Labels:	None		
Remaining Estimate:	Not Specified		
Time Spent:	Not Specified		
Original Estimate:	Not Specified		

Environment:	OS: Windows 11 Pro 64-bit operating system		
	Browser: Google Chrome Version 120.0.6099.225 (Official Build) (64-bit)		
Attachments:	 GO_requirements_Clients_Incorrect_name.jpg  Win11_64bit_GoogleChrome_1.0_Clints_Incorrect_name.png		
Severity/Importance:	3-Average		
Error Type:	GUI		
Description			
Steps to reproduce:			
<div>1. Open https://photostudio.demohoster.com/</div> <div>2. Click "Connect"</div> <div>3. Go to "Clients"</div> <div>4. Pay attention to "Yasmine Ghaemi" and "Jennifer Harris"</div>			
Actual result: The titles of photo number 15 and 18 have been swapped with each other. Please see Win11_64bit_GoogleChrome_1.0_Clints_Incorrect_name.png			
Expected result: According to the requirements, photo number 15 should be titled "Yasmine Ghaemi," and photo number 18 should be titled "Jennifer Harris." Please see GO_requirements_Clients_Incorrect_name.jpg			
<div>❖❖❖</div>			

[QATC-831269] [Connect: Clients: Photos number 21 and 29 are missing when the client page is opened](#) Created: 21/Jan/24 Updated: 21/Jan/24

Status:	Open		
Project:	Training Center		
Component/s:	GregOlsen.PhotoStudio		
Affects Version/s:	1.0		
Fix Version/s:	None		
Security Level:	Leads and Reporter only (Security level Leads and Reporter)		
Type:	Bug	Priority:	Major
Reporter:	Martin Howlader	Assignee:	Unassigned
Resolution:	Unresolved	Votes:	0
Labels:	None		
Remaining Estimate:	Not Specified		
Time Spent:	Not Specified		
Original Estimate:	Not Specified		
Environment:	OS: Windows 11 Pro 64-bit operating system Browser: Google Chrome Version 120.0.6099.225 (Official Build) (64-bit)		
Attachments:	 GO_requirements_Clints_photos_missing.jpg  Win11_64bit_GoogleChrome_1.0_Clints_photos_missing.png		
Severity/Importance:	2-Major		
Error Type:	Functional		

Description			
Steps to reproduce:			
<ol style="list-style-type: none"> 1. Open https://photostudio.demohoster.com/ 2. Click "Connect" 3. Go to "Clients" 4. Pay attention to the whole page 			

Actual result: Photos number 21 and 29 are missing when the client page is opened. Please see [Win11_64bit_GoogleChrome_1.0_Clints_photos_missing.png](#)

Expected result: According to the requirements, photo number 21 and 29 should have been present on the client's page. Please see [GO_requirements_Clints_photos_missing.jpg](#)

Additional information:

- Also, there are 30 photos in the requirements, but only 28 on the client's page.

Comments

Comment by [Martin Howlader](#) [21/Jan/24]

Summary: Customer number 21 and 29 are missing when the client page is opened

Actual result: Customer number 21 and 29 are missing when the client page is opened.

Expected result: According to the requirements, customer number 21 and 29 should have been present on the client's page.

Additional information:

- Also, there are 30 customer in the requirements, but only 28 on the client's page.



[QATC-831252] [Connect: Clients: The page title is not displayed accordingly](#) Created: 21/Jan/24 Updated: 23/Jan/24

Status:	Open
Project:	Training Center
Component/s:	GregOlsen.PhotoStudio
Affects Version/s:	1.0
Fix Version/s:	None
Security Level:	Leads and Reporter only (Security level Leads and Reporter)

Type:	Bug	Priority:	Major
Reporter:	Martin Howlader	Assignee:	Unassigned
Resolution:	Unresolved	Votes:	0
Labels:	None		
Remaining Estimate:	Not Specified		
Time Spent:	Not Specified		
Original Estimate:	Not Specified		
Environment:	OS: Windows 11 Pro 64-bit operating system Browser: Google Chrome Version 120.0.6099.225 (Official Build) (64-bit)		

Attachments:	
Severity/Importance:	4-Minor
Error Type:	GUI

Description

Steps to reproduce:

1. Open <https://photostudio.demohoster.com/>
2. Click "Connect"
3. Go to "Clients"
4. Pay attention to the top-right corner of the page

Actual result:

The page title is not displayed accordingly. Please see [Win11_64bit_GoogleChrome_1.0_Clints_page title.png](#)

Expected result:

The page title should be as per the requirements. Please see [GO_requirements_Clints_page title.png](#)


Comments

Comment by [Martin Howlader](#) [23/Jan/24]

Summary:

Connect: Clients: The page title appears as "Clients" instead of "Clients Gallery"

[QATC-831247] [Connect: Contact: The search bar overlaps when the contact page loads](#) Created: 21/Jan/24 Updated: 21/Jan/24

Status:	Open		
Project:	Training Center		
Component/s:	GregOlsen.PhotoStudio		
Affects Version/s:	1.0		
Fix Version/s:	None		
Security Level:	Leads and Reporter only (Security level Leads and Reporter)		
Type:	Bug	Priority:	Major
Reporter:	Martin Howlader	Assignee:	Unassigned
Resolution:	Unresolved	Votes:	0
Labels:	None		
Remaining Estimate:	Not Specified		
Time Spent:	Not Specified		
Original Estimate:	Not Specified		
Environment:	OS: Windows 11 Pro 64-bit operating system Browser: Google Chrome Version 120.0.6099.225 (Official Build) (64-bit)		
Attachments:	 Win11_64bit_GoogleChrome_1.0_Contact_Search bar.png		
Severity/Importance:	2-Major		
Error Type:	GUI		

Description

Steps to reproduce:

1. Open <https://photostudio.demohoster.com/>

2. Click "Connect"

3. Go to "Contact"

4. Pay attention to the search bar

Actual result:

The search bar overlaps when the contact page loads. Please see [Win11_64bit_GoogleChrome_1.0_Contact_Search bar.png](#)

Expected result:

When the contact page is loaded, the search bar should be consistent with its appearance on other pages.

Additional information:

• Additionally, when the contact page is loaded, the four tabs (Home, Work, Connect, and InstaOlsen) and Gregory Olsen's logo display an underline effect when the cursor has hovered over them. Please see [Win11_64bit_GoogleChrome_1.0_Contact_Search bar.png](#)

[QATC-831240] Header: Tabs: The "Session" tab is displayed before the "Connect" tab



Created: 21/Jan/24 Updated: 21/Jan/24

Status:	Open		
Project:	Training Center		
Component/s:	GregOlsen.PhotoStudio		
Affects Version/s:	1.0		
Fix Version/s:	None		
Security Level:	Leads and Reporter only (Security level Leads and Reporter)		
Type:	Bug	Priority:	Major
Reporter:	Martin Howlader	Assignee:	Unassigned
Resolution:	Unresolved	Votes:	0
Labels:	None		
Remaining Estimate:	Not Specified		
Time Spent:	Not Specified		
Original Estimate:	Not Specified		
Environment:	OS: Windows 11 Pro 64-bit operating system Browser: Google Chrome Version 120.0.6099.225 (Official Build) (64-bit)		
Attachments:	GO_requirements_Connect & Sessions.png Win11_64bit_GoogleChrome_1.0_Connect & Sessions.png		
Severity/Importance:	4-Minor		
Error Type:	GUI		
Description			
Steps to reproduce:			
<div>1. Open https://photostudio.demohoster.com/</div> <div>2. Pay attention to the tab section</div>			
Actual result: The "Session" tab is displayed before the "Connect" tab. Please see Win11_64bit_GoogleChrome_1.0_Connect & Sessions.png			
Expected result: According to the requirements, the Connect tab should come before the Session tab. Please see GO_requirements_Connect & Sessions.png			
<div>❖❖❖</div>			




[QATC-831235] Home: Footer: The word "Address" is misspelled

Created: 21/Jan/24 Updated: 21/Jan/24

Status:	Open		
Project:	Training Center		
Component/s:	GregOlsen.PhotoStudio		
Affects Version/s:	1.0		
Fix Version/s:	None		
Security Level:	Leads and Reporter only (Security level Leads and Reporter)		
Type:	Bug	Priority:	Major
Reporter:	Martin Howlader	Assignee:	Unassigned
Resolution:	Unresolved	Votes:	0
Labels:	None		
Remaining Estimate:	Not Specified		
Time Spent:	Not Specified		
Original Estimate:	Not Specified		

Environment:	OS: Windows 11 Pro 64-bit operating system Browser: Google Chrome Version 120.0.6099.225 (Official Build) (64-bit)
Attachments:	 GO_requirements_Address.png  Win11_64bit_GoogleChrome_1.0_Address.png
Severity/Importance:	4-Minor
Error Type:	GUI

Description
Steps to reproduce: <ol style="list-style-type: none"> 1. Open https://photostudio.demohoster.com/ 2. Scroll down to the footer part 3. Pay attention to the "Address' field Actual result: The word "Address" is misspelled. Please see Win11_64bit_GoogleChrome_1.0_Address.png Expected result: The spelling of "Address" should adhere to the requirements. Please see GO_requirements_Address.png Additional information: <ul style="list-style-type: none"> The same issue reproduces in other modules, such as Work, Session, and Connect.
<div>❖❖❖</div>

[QATC-831212] Work: Portrait: Page 3: Photo numbers 5 and 6 do not follow the specified order in the requirements Created: 21/Jan/24 Updated: 21/Jan/24			
Status:	Open		
Project:	Training Center		
Component/s:	GregOlsen.PhotoStudio		
Affects Version/s:	1.0		
Fix Version/s:	None		
Security Level:	Leads and Reporter only (Security level Leads and Reporter)		
Type:	Bug	Priority:	Major
Reporter:	Martin Howlader	Assignee:	Unassigned
Resolution:	Unresolved	Votes:	0
Labels:	None		
Remaining Estimate:	Not Specified		
Time Spent:	Not Specified		
Original Estimate:	Not Specified		
Environment:	OS: Windows 11 Pro 64-bit operating system Browser: Google Chrome Version 120.0.6099.225 (Official Build) (64-bit)		
Attachments:	 GO_requirements_Portrait_Page3_Photo_order.png  Win11_64bit_GoogleChrome_1.0_Portrait_Page3_P5&6.png  Win11_64bit_GoogleChrome_1.0_Wrong_photo_open.mp4		
Severity/Importance:	2-Major		
Error Type:	Functional		

Description
Steps to reproduce: <ol style="list-style-type: none"> 1. Open https://photostudio.demohoster.com/ 2. Hover the mouse cursor over "Work."

3. Click "Portrait"

4. Go to page 3

5. Pay attention to the photos 5 and 6
- Actual result:** Photo numbers 5 and 6 do not follow the specified order in the requirements. Please see [Win11_64bit_GoogleChrome_1.0_Portrait_Page3_P5&6.png](#)
- Expected result:** According to the photo order, there should have been photo number 6 instead of photo number 5, and photo number 5 instead of photo number 6. Please see [GO_requirements_Portrait_Page3_Photo_order.png](#)
- Additional information:
- The fifth and sixth photos are opened according to the requirements each time they are opened. Please see [Win11_64bit_GoogleChrome_1.0_Wrong_photo_open.mp4](#)



[QATC-831131] **Work: Portrait: Page 01: The expand button is missing when photo number 2 is opened** Created: 20/Jan/24 Updated: 20/Jan/24

Status:	Open
Project:	Training Center
Component/s:	GregOlsen.PhotoStudio
Affects Version/s:	1.0
Fix Version/s:	None
Security Level:	Leads and Reporter only (Security level Leads and Reporter)

Type:	Bug	Priority:	Major
Reporter:	Martin Howlader	Assignee:	Unassigned
Resolution:	Unresolved	Votes:	0
Labels:	None		
Remaining Estimate:	Not Specified		
Time Spent:	Not Specified		
Original Estimate:	Not Specified		
Environment:	OS: Windows 11 Pro 64-bit operating system Browser: Google Chrome Version 120.0.6099.225 (Official Build) (64-bit)		

Attachments:	Win11_64bit_GoogleChrome_1.0_No_expand_button.mp4
Severity/Importance:	2-Major
Error Type:	Functional

Description

- Steps to reproduce:**

1. Open <https://photostudio.demohoster.com/>

2. Hover the mouse cursor over "Work."

3. Click "Portrait"

4. Open photo no. 2

5. Pay attention to the entire photo
- Actual result:** The expand button is missing when photo number 2 is opened. Please see [Win11_64bit_GoogleChrome_1.0_No_expand_button.mp4](#)
- Expected result:** If a photo is opened, there should be an expand button in the top right corner of the photo.
- Additional information:
- The same issue is observable in several other photos, listed below:
- Portrait Gallery:

- Page 01: Photo No. 2, 3.
- Page 02: Photo No. 10, 12.

Lifestyle Gallery:

- Page 01: Photo No. 1.
- Page 02: Photo No. 9, 10.

Travel Gallery:

- Page 01: Photo No. 11.
- Page 02: Photo No. 2, 9.
- Page 03: Photo No. 5.





[QATC-831122] **Work: Lifestyle: Page 03: No preview photos from the current page are visible when the cursor hovers over an open photo**

Created: 20/Jan/24 Updated: 20/Jan/24

Status:	Open
Project:	Training Center
Component/s:	GregOlsen.PhotoStudio
Affects Version/s:	1.0
Fix Version/s:	None
Security Level:	Leads and Reporter only (Security level Leads and Reporter)

Type:	Bug	Priority:	Major
Reporter:	Martin Howlader	Assignee:	Unassigned
Resolution:	Unresolved	Votes:	0
Labels:	None		
Remaining Estimate:	Not Specified		
Time Spent:	Not Specified		
Original Estimate:	Not Specified		
Environment:	OS: Windows 11 Pro 64-bit operating system Browser: Google Chrome Version 120.0.6099.225 (Official Build) (64-bit)		

Attachments:	 GO_requirements_Lifestyle_No_preview_photos.png  Win11_64bit_GoogleChrome_1.0_Lifestyle_No_Preview_Photos.mp4
Severity/Importance:	2-Major
Error Type:	Functional

Description

Steps to reproduce:

1. Open <https://photostudio.demohoster.com/>
2. Hover the mouse cursor over "Work."
3. Click "Lifestyle"
4. Go to page 3
5. Open any photo from the page
6. Place the mouse cursor over the photo
7. Pay attention at the bottom of the photo in the middle

Actual result: No preview photos from the current page are visible when the cursor hovers over an open photo. Please see [Win11_64bit_GoogleChrome_1.0_Lifestyle_No_Preview_Photos.mp4](#)

Expected result: In accordance with the requirements, opening a photo and placing the mouse cursor over it should have displayed all the preview photos on the current page. Please see [GO_requirements_Lifestyle_No_preview_photos.png](#)

Additional information:

- The page reloads when a photo is opened from this page.
- Furthermore, when a photo is opened, the close button, next button, previous button, and expand button are missing.



[QATC-831114] [Work: Lifestyle: Page 05: Photo number 7 fails to load when page 5 is loaded](#) Created: 20/Jan/24 Updated: 20/Jan/24

Status:	Open
Project:	Training Center
Component/s:	GregOlsen.PhotoStudio
Affects Version/s:	1.0
Fix Version/s:	None
Security Level:	Leads and Reporter only (Security level Leads and Reporter)

Type:	Bug	Priority:	Major
Reporter:	Martin Howlader	Assignee:	Unassigned
Resolution:	Unresolved	Votes:	0
Labels:	None		
Remaining Estimate:	Not Specified		
Time Spent:	Not Specified		
Original Estimate:	Not Specified		
Environment:	OS: Windows 11 Pro 64-bit operating system Browser: Google Chrome Version 120.0.6099.225 (Official Build) (64-bit)		

Attachments:	Win11_64bit_GoogleChrome_1.0_Lifestyle_Page5_p7.mp4
Severity/Importance:	2-Major
Error Type:	Functional



Description
Steps to reproduce: <ol style="list-style-type: none">1. Open https://photostudio.demohoster.com/2. Hover the mouse cursor over "Work."3. Click "Lifestyle"4. Go to page 55. Pay attention to photo no. 7
Actual result: Photo number 7 fails to load when page 5 is loaded. Please see aWin11_64bit_GoogleChrome_1.0_Lifestyle_Page5_p7.mp4
Expected result: Photo number 7 should load along with the other photos when page 5 is loaded.



[QATC-831097] [Work: Portrait: Photo 01: There is no specific button provided to revert to the previous state when a photo is expanded](#)

Created: 20/Jan/24 Updated: 20/Jan/24

Status:	Open
Project:	Training Center
Component/s:	GregOlsen.PhotoStudio

Affects Version/s:	1.0		
Fix Version/s:	None		
Security Level:	Leads and Reporter only (Security level Leads and Reporter)		
Type:	Bug	Priority:	Major
Reporter:	Martin Howlader	Assignee:	Unassigned
Resolution:	Unresolved	Votes:	0
Labels:	None		
Remaining Estimate:	Not Specified		
Time Spent:	Not Specified		
Original Estimate:	Not Specified		
Environment:	OS: Windows 11 Pro 64-bit operating system Browser: Google Chrome Version 120.0.6099.225 (Official Build) (64-bit)		
Attachments:	 Win11_64bit_GoogleChrome_1.0_No_revert_button_for_expand.mp4		
Severity/Importance:	2-Major		
Error Type:	Functional		
Description			
Steps to reproduce: <ol style="list-style-type: none">1. Open https://photostudio.demohoster.com/2. Hover the mouse cursor over "Work"3. Click "Portrait"4. Click Photo No. 15. Click "Expand" button6. Pay attention to the whole picture			
Actual result: There is no specific button provided to revert to the previous state when a photo is expanded. Please see Win11_64bit_GoogleChrome_1.0_No_revert_button_for_expand.mp4			
Expected result: There should have been a dedicated button to return to the previous state when an image is expanded.			
Additional information:			
The same issue is evident in other gallery images as well. Specific photos manifesting this issue are detailed below:			
Portrait Gallery:			
<ul style="list-style-type: none">• Page 01: Photos 4, 5, 6, 7, 8, 9, 10, 11, 12.• Page 02: Photos 1, 2, 3, 4, 5, 6, 7, 8, 9, 11.• Page 03: Photos 1, 2, 3, 4, 5, 6, 7, 8, 9, 10, 11, 12.• Page 04: Photos 1, 2, 3, 4.			
Lifestyle Gallery:			
<ul style="list-style-type: none">• Page 01: Photos 2, 3, 4, 5, 6, 7, 8, 9, 10, 11, 12.• Page 02: Photos 1, 2, 3, 4, 5, 6, 7, 8, 11, 12.• Page 04: Photos 1, 2, 3, 4, 5, 6, 7, 8, 9, 10, 11, 12.• Page 05: Photos 1, 2, 3, 4, 5, 6, 8, 9, 10, 11, 12.			
Travel Gallery:			
<ul style="list-style-type: none">• Page 01: Photos 1, 2, 3, 4, 5, 6, 7, 8, 9, 10, 12.• Page 02: Photos 1, 3, 4, 5, 6, 7, 8, 9, 10, 11, 12.• Page 03: Photos 1, 2, 3, 4, 6, 7, 8, 9, 10, 11, 12.• Page 04: Photos 1, 2, 3, 4, 5, 6, 7, 8, 9, 10, 11, 12.			
			

20/Jan/24

Status:	Open		
Project:	Training Center		
Component/s:	GregOlsen.PhotoStudio		
Affects Version/s:	1.0		
Fix Version/s:	None		
Security Level:	Leads and Reporter only (Security level Leads and Reporter)		
Type:	Bug	Priority:	Major
Reporter:	Martin Howlader	Assignee:	Unassigned
Resolution:	Unresolved	Votes:	0
Labels:	None		
Remaining Estimate:	Not Specified		
Time Spent:	Not Specified		
Original Estimate:	Not Specified		
Environment:	OS: Windows 11 Pro 64-bit operating system Browser: Google Chrome Version 120.0.6099.225 (Official Build) (64-bit)		
Attachments:	GO_requirements_Greg's Signature.png GO_requirements_No links to corresponding galleries.png Win11_64bit_GoogleChrome_1.0_Missing_Greg's Signature.mp4		
Severity/Importance:	3-Average		
Error Type:	GUI		

Description

Steps to reproduce:

1. Open <https://photostudio.demohoster.com/>
2. Click on Preview Photos in the Demo section
3. Pay attention to each preview image

Actual result: The signature of Gregory Olsen is not visible when the preview photo is selected. Please see [Win11_64bit_GoogleChrome_1.0_Missing_Greg's Signature.mp4](#)

Expected result: According to the requirements, Gregory Olsen's signature should be displayed on preview photos. Please see [GO_requirements_Greg's Signature.png](#)

Additional information:

- Furthermore, none of the four preview photos in the demo section have links attached, as specified in the requirements. Please see [GO_requirements_No links to corresponding galleries.png](#)



Status:	Open		
Project:	Training Center		
Component/s:	GregOlsen.PhotoStudio		
Affects Version/s:	1.0		
Fix Version/s:	None		
Security Level:	Leads and Reporter only (Security level Leads and Reporter)		

Type:	Bug	Priority:	Major
Reporter:	Martin Howlader	Assignee:	Unassigned
Resolution:	Unresolved	Votes:	0
Labels:	None		
Remaining Estimate:	Not Specified		
Time Spent:	Not Specified		
Original Estimate:	Not Specified		
Environment:	OS: Windows 11 Pro 64-bit operating system Browser: Google Chrome Version 120.0.6099.225 (Official Build) (64-bit)		
Attachments:	Win11_64bit_GoogleChrome_1.0_Search_No validation message.mp4		
Severity/Importance:	2-Major		
Error Type:	Functional		

Description

Steps to reproduce:

1. Open <https://photostudio.demohoster.com/>
2. Click the search bar
3. Input some special characters
4. Press enter
5. Pay attention to the page

Actual result: The validation message fails to appear when attempting a search using any special character input. Please see [Win11_64bit_GoogleChrome_1.0_Search_No validation me](#)

Expected result: The validation message should be displayed when any special character is submitted as input in the search bar.



[QATC-831078] [Connect: Bio & Press: The expected elements are not visible when the page is loaded](#) Created: 20/Jan/24 Updated: 20/Jan/24

Status:	Open
Project:	Training Center
Component/s:	GregOlsen.PhotoStudio
Affects Version/s:	1.0
Fix Version/s:	None
Security Level:	Leads and Reporter only (Security level Leads and Reporter)

Type:	Bug	Priority:	Major
Reporter:	Martin Howlader	Assignee:	Unassigned
Resolution:	Unresolved	Votes:	0
Labels:	None		
Remaining Estimate:	Not Specified		
Time Spent:	Not Specified		
Original Estimate:	Not Specified		
Environment:	OS: Windows 11 Pro 64-bit operating system Browser: Google Chrome Version 120.0.6099.225 (Official Build) (64-bit)		

Attachments:	GO_requirements_Bio & Press.png	Win11_64bit_GoogleChrome_1.0_Bio & Press.mp4
--------------	---------------------------------	--

Severity/Importance:	2-Major
Error Type:	Functional
Description	
Steps to reproduce:	
<div><div>1. Open https://photostudio.demohoster.com/</div><div>2. Hover the mouse cursor over "Connect"</div><div>3. Click "Bio & Press"</div><div>4. Pay attention to the entire page</div></div>	
Actual result: The expected elements are not visible when the page is loaded. Please see Win11_64bit_GoogleChrome_1.0_Bio & Press.mp4	
Expected result: According to the requirements, Greg's life, his articles in the press, and Greg's photo should be present when the page loads. Please see GO_requirements_Bio & Press.png	
<div><div></div><div></div><div></div></div>	

[QATC-831047] Work: Portrait: The tooltip with photo number does not appear when the mouse cursor is hovered over any photo <small>Created: 19/Jan/24 Updated: 20/Jan/24</small>			
Status:	Open		
Project:	Training Center		
Component/s:	GregOlsen.PhotoStudio		
Affects Version/s:	1.0		
Fix Version/s:	None		
Security Level:	Leads and Reporter only (Security level Leads and Reporter)		
Type:	Bug	Priority:	Major
Reporter:	Martin Howlader	Assignee:	Unassigned
Resolution:	Unresolved	Votes:	0
Labels:	None		
Remaining Estimate:	Not Specified		
Time Spent:	Not Specified		
Original Estimate:	Not Specified		
Environment:	OS: Windows 11 Pro 64-bit operating system Browser: Google Chrome Version 120.0.6099.225 (Official Build) (64-bit)		
Attachments:			
Severity/Importance:	3-Average		
Error Type:	GUI		

Description	
Steps to reproduce:	
<div><div>1. Open https://photostudio.demohoster.com/</div><div>2. Hover over "Work."</div><div>3. Click "Portrait"</div><div>4. Hovers mouse cursor over any preview photo</div><div>5. Pay attention to tooltip</div></div>	
Actual result: The tooltip with photo number does not appear when the mouse cursor is hovered over any photo. Please see Win11_64bit_GoogleChrome_1.0_tooltip with photo number.png	


Expected result: As per the requirements, all preview photos should display a tooltip containing the photo number. Please see [GO_requirements_tooltip with photo number.png](#)


Comments

Comment by [Martin Howlader](#) [20/Jan/24]

Additional information:

- The tooltip displaying the photo number is also not visible in other gallery images, such as Lifestyle and Travel.



[QATC-831043] Work: Motion: The page fails to load when the motion module is clicked Created: 19/Jan/24 Updated: 23/Jan/24			
Status:	Open		
Project:	Training Center		
Component/s:	GregOlsen.PhotoStudio		
Affects Version/s:	1.0		
Fix Version/s:	None		
Security Level:	Leads and Reporter only (Security level Leads and Reporter)		
Type:	Bug	Priority:	Major
Reporter:	Martin Howlader	Assignee:	Unassigned
Resolution:	Unresolved	Votes:	0
Labels:	None		
Remaining Estimate:	Not Specified		
Time Spent:	Not Specified		
Original Estimate:	Not Specified		
Environment:	OS: Windows 11 Pro 64-bit operating system Browser: Google Chrome Version 120.0.6099.225 (Official Build) (64-bit)		
Attachments:	 Win11_64bit_GoogleChrome_1.0_Motion.mp4		
Severity/Importance:	1-Critical		
Error Type:	Functional		

Description

Steps to reproduce:

- Open <https://photostudio.demohoster.com/>
- Hover over "Work"
- Click "Motion"
- Pay attention to the entire page

Actual result: The page fails to load when the motion module is clicked. Please see [Win11_64bit_GoogleChrome_1.0_Motion.mp4](#)

Expected result: The motion gallery page should become visible when the "Motion" option is clicked.

Comments

Comment by [Martin Howlader](#) [23/Jan/24]

Severity/Importance: 2-Major



Status:	Open		
Project:	Training Center		
Component/s:	GregOlsen.PhotoStudio		
Affects Version/s:	1.0		
Fix Version/s:	None		
Security Level:	Leads and Reporter only (Security level Leads and Reporter)		

Type:	Bug	Priority:	Major
Reporter:	Martin Howlader	Assignee:	Unassigned
Resolution:	Unresolved	Votes:	0
Labels:	None		
Remaining Estimate:	Not Specified		
Time Spent:	Not Specified		
Original Estimate:	Not Specified		
Environment:	OS: Windows 11 Pro 64-bit operating system Browser: Google Chrome Version 120.0.6099.225 (Official Build) (64-bit)		

Attachments:	Win11_64bit_GoogleChrome_1.0_Language.mp4
Severity/Importance:	3-Average
Error Type:	GUI

Description

Steps to reproduce:

1. Open <https://photostudio.demohoster.com/>
2. Hover over "Work"
3. Click "Portrait"
4. Click any image
5. Pay attention to "Next", "Previous" and "Close" buttons

Actual result: Other languages are visible on "Next", "Previous" and "Close" buttons when any image is opened. Please see [Win11_64bit_GoogleChrome_1.0_Language.mp4](#)

Expected result: The buttons labeled "Next," "Previous," and "Close" should be in English.

Comments

Comment by Martin Howlader [19/Jan/24]

Additional information: The same issue is noticeable in images from other galleries, such as Lifestyle and Travel.

Fix Version/s:	None		
Security Level:	Leads and Reporter only (Security level Leads and Reporter)		
Type:	Bug	Priority:	Major
Reporter:	Martin Howlader	Assignee:	Unassigned
Resolution:	Unresolved	Votes:	0
Labels:	None		
Remaining Estimate:	Not Specified		
Time Spent:	Not Specified		
Original Estimate:	Not Specified		
Environment:	OS: Windows 11 Pro 64-bit operating system Browser: Google Chrome Version 120.0.6099.225 (Official Build) (64-bit)		
Attachments:	GO_requirements_camera_icon.png Win11_64bit_GoogleChrome_1.0_Missing_Cameralcon.png		
Severity/Importance:	2-Major		
Error Type:	GUI		

Description
Steps to reproduce: <ol style="list-style-type: none"> Open https://photostudio.demohoster.com/ Pay attention to Gregory Olsen logo Actual result: The Gregory Olsen logo does not contain the required camera icon. Please see Win11_64bit_GoogleChrome_1.0_Missing_Cameralcon.png Expected result: According to the requirements, the Gregory Olsen logo should have a camera icon. Please see GO_requirements_camera_icon.png

❖❖❖

[QATC-830837] Home: The "Home" button is continuously displayed in red, even after entering any module <small>Created: 18/Jan/24 Updated: 18/Jan/24</small>	
Status:	Open
Project:	Training Center
Component/s:	GregOlsen.PhotoStudio
Affects Version/s:	1.0
Fix Version/s:	None
Security Level:	Leads and Reporter only (Security level Leads and Reporter)

Type:	Bug	Priority:	Major
Reporter:	Martin Howlader	Assignee:	Unassigned
Resolution:	Unresolved	Votes:	0
Labels:	None		
Remaining Estimate:	Not Specified		
Time Spent:	Not Specified		
Original Estimate:	Not Specified		
Environment:	OS: Windows 11 Pro 64-bit operating system Browser: Google Chrome Version 120.0.6099.225 (Official Build) (64-bit)		


Attachments:	Win11_64bit_GoogleChrome_1.0_Home_GUI.mp4
Severity/Importance:	4-Minor
Error Type:	GUI

Description
Steps to reproduce: <ol style="list-style-type: none">1. Open https://photostudio.demohoster.com/2. Click any other module except "Home"3. Pay attention to "Home" module Actual result: The "Home" button is continuously displayed in red, even after entering any module. Please see Win11_64bit_GoogleChrome_1.0_Home_GUI.mp4 Expected result: The module should be displayed in red, either as an indication marker or with a red hover effect, to signify its status as a module or link.



[QATC-830688] Search bar: The placeholder text "Search..." disappears when clicking the search bar and then clicking on the blank space			
Created: 17/Jan/24 Updated: 17/Jan/24			
Status:	Open		
Project:	Training Center		
Component/s:	GregOlsen.PhotoStudio		
Affects Version/s:	1.0		
Fix Version/s:	None		
Security Level:	Leads and Reporter only (Security level Leads and Reporter)		
Type:	Bug	Priority:	Major
Reporter:	Martin Howlader	Assignee:	Unassigned
Resolution:	Unresolved	Votes:	0
Labels:	None		
Remaining Estimate:	Not Specified		
Time Spent:	Not Specified		
Original Estimate:	Not Specified		
Environment:	OS: Windows 11 Pro 64-bit operating system Browser: Google Chrome Version 120.0.6099.217 (Official Build) (64-bit)		
Attachments:	Win11_64bit_GoogleChrome_1.0_SearchText.mp4		
Severity/Importance:	3-Average		
Error Type:	Functional		

Description
Steps to reproduce: <ul style="list-style-type: none">• Open https://photostudio.demohoster.com/• Click the Search bar• Click again on any blank space• Pay attention to the Search bar Actual result: The placeholder text "Search..." disappears when clicking the search bar and then clicking on the blank space. Please see Win11_64bit_GoogleChrome_1.0_SearchText.mp4 Expected result: The placeholder text should be visible in the search bar when click on it and then click on any blank space. Additional information: <ul style="list-style-type: none">• When the page is reloaded, the placeholder text "Search..." appears again.

[QATC-830680] Connect: Contact: The "Sessions" module disappears when the contact page is loaded <small>Created: 17/Jan/24 Updated: 17/Jan/24</small>			
Status:	Open		
Project:	Training Center		
Component/s:	GregOlsen.PhotoStudio		
Affects Version/s:	1.0		
Fix Version/s:	None		
Security Level:	Leads and Reporter only <small>(Security level Leads and Reporter)</small>		
Type:	Bug	Priority:	Major
Reporter:	Martin Howlader	Assignee:	Unassigned
Resolution:	Unresolved	Votes:	0
Labels:	None		
Remaining Estimate:	Not Specified		
Time Spent:	Not Specified		
Original Estimate:	Not Specified		
Environment:	OS: Windows 11 Pro 64-bit operating system Browser: Google Chrome Version 120.0.6099.217 (Official Build) (64-bit)		
Attachments:	 Win11_64bit_GoogleChrome_1.0_SessionsDisappear.mp4		
Severity/Importance:	2-Major		
Error Type:	Functional		

Description

Steps to reproduce:

- Open <https://photostudio.demohoster.com/>
- Click "Connect"
- Open "Contact"
- Pay attention to tabs section

Actual result: The "Sessions" module disappears when the contact page is loaded. Please see [Win11_64bit_GoogleChrome_1.0_SessionsDisappear.mp4](#)

Expected result: When the contact page loads, the "Sessions" module should be displayed in the tab section.