

# LISA'S KITCHEN

This information pack provides additional information for parents on how to send payments for prepay meals.

Are you worried about your child's diet whilst they are at university? Lisa's Kitchen provides students with healthy home cooked ready meals which contain 4 or 5 of your 5 a day. You can set a prepay account for your child to get a meal vouchers. It's a great way to ensure your child is eating well, even if they aren't under your roof!

5 meals	£17.45	£3.49 per meal
10 meals	£33.90	£3.39 per meal
20 meals	£65.80	£3.29 per meal
50 meals	£159.50	£3.19 per meal

We use PayPal for processing payments, as it is a quick, easy and very secure. You can pay through your computer or through the Paypal mobile phone app.

We will email you a confirmation when we receive your payment.

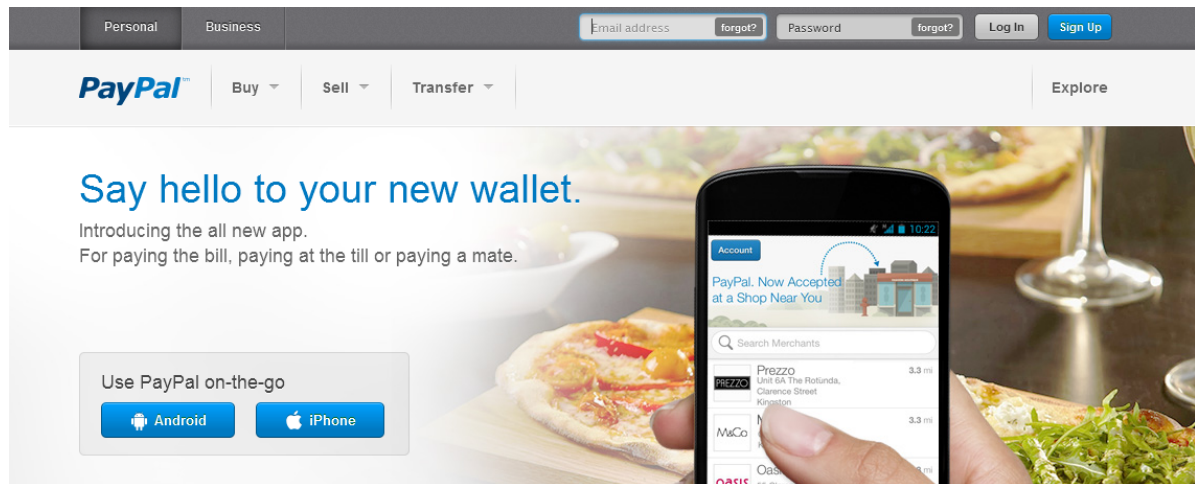
Thank you for purchasing a Lisa's Kitchen meal!

## Parents prepay information pack

### Making a payment (on your computer)

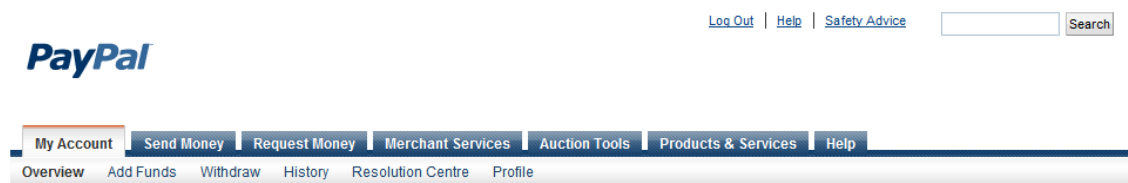
#### Step one

Login or create an account, in the top right corner of the page.



#### Step two

Press send money on the top row of buttons.




## Parents prepay information pack

### Step three

Fill in the form with the same information below.

---


[Log Out](#) | [Help](#) | [Safety Advice](#)



[My Account](#) | [Send Money](#) | [Request Money](#) | [Merchant Services](#) | [Auction Tools](#) | [Products & Services](#) | [Help](#)

[Pay Anyone](#) | [Make a Mass Payment](#)

### Send Money

[Secure Transaction](#) 

You can pay for goods and services or send money to friends and family.

To (Email address or mobile phone number)

Amount

What are you sending money for?

☒ I'm paying for goods or services

You won't be charged any fees to send money. The seller pays the fees.

Your eligible transactions are covered with [PayPal Buyer Protection](#).

☐ I'm sending money to family or friends

[Mobile](#) | [Mass Pay](#) | [About Us](#) | [Account Types](#) | [Fees](#) | [Privacy](#) | [Safety Advice](#) | [Contact Us](#) | [Legal Agreements](#) | [Developers](#) | [Gift Vouchers](#)

Copyright © 1999-2013 PayPal. All rights reserved.

---

## Parents prepay information pack

### Step four

Check the payment value. Choose which bank account you want the payment to come out from.

No need to worry about postal address.

In the message please make sure it contains the following details.

Your name, your child's name (who you want the meals to go to), Number of meals purchased, Email address or student number of student and the Postal address of student (to drop off the vouchers).

The screenshot shows the PayPal 'Send Money' interface. At the top, there's a navigation bar with links: My Account, Send Money (active), Request Money, Merchant Services, Auction Tools, Products & Services, and Help. Below this is a sub-bar with 'Pay Anyone' and 'Make a Mass Payment'. The main heading is 'Send Money' with a 'Secure Transaction' lock icon. The central section is titled 'Review your payment and send'. It contains a table with two columns: 'Description' and 'Amount'. The table shows a payment to 'info@lisaskitchen.co.uk' for '£12.50 GBP'. There are links for 'Change amount' and 'Apply coupon/gift voucher'. Below the table, it states 'Your total charge: £12.50 GBP'. A 'Send Money' button is at the bottom right of this section. The next section is 'Payment Method', showing 'Instant Bank Transfer : BARCLAYS BANK PLC x-0320' for '£12.50 GBP'. It includes a note about PayPal using Visa/Delta/Electron for funding and a 'Change' link. The 'Postal Address' section asks to choose an address, with a link 'Choose Postal Address'. The 'Email to recipient' section has a 'Subject' field with 'You've got funds.' and a 'Message (optional)' text area with the placeholder 'Enter a personal message to your recipient.' and a character count '0 characters entered – 300 maximum'. A second 'Send Money' button is at the bottom right of the email section.

Description	Amount
Payment To info@lisaskitchen.co.uk	£12.50 GBP <a href="#">Change amount</a>

[Apply coupon/gift voucher](#)

Your total charge: £12.50 GBP

[Send Money](#)

**Payment Method**

Instant Bank Transfer : BARCLAYS BANK PLC x-0320 £12.50 GBP

PayPal will use Visa/Delta/Electron XXXX-XXXX-XXXX-0021 to fund this transaction if your bank does not have enough funds.

[Change](#)

**Postal Address**

Paying for goods? Choose a postal address. If you're paying for services, choose "No Physical Delivery Required"

[Choose Postal Address](#)

**Email to recipient**

Subject:

You've got funds.

Message (optional):

Enter a personal message to your recipient.

0 characters entered – 300 maximum

[Send Money](#)

And then just press send! Thank you for your payment. We will send you a confirmation email when we receive the payment.

## Parents prepay information pack

### Making a payment (on your phone)

We use Paypal for processing payments, as it is a quick, easy and very secure.

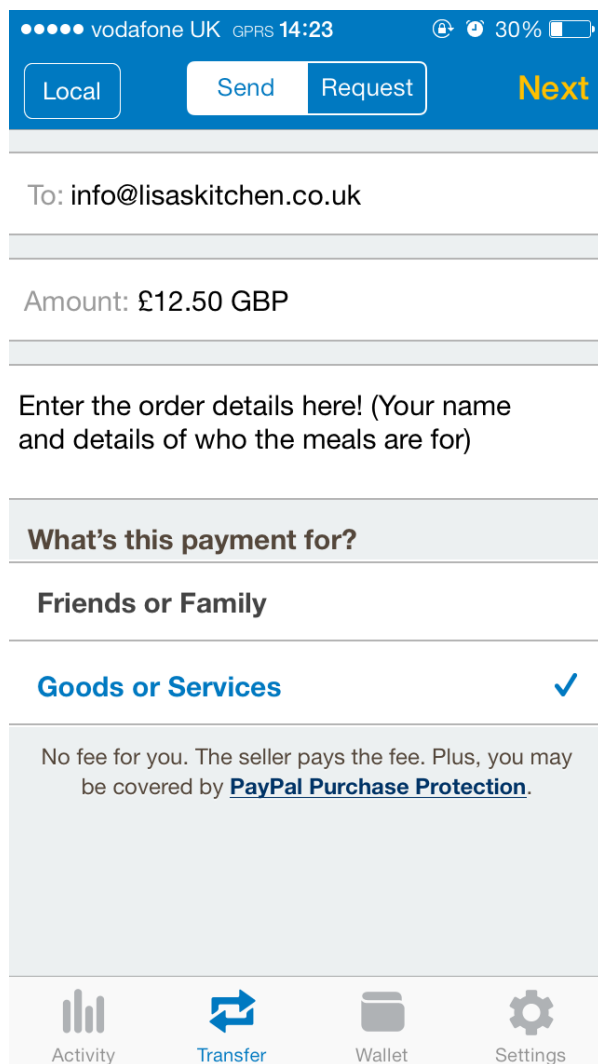
Download the Paypal app.

Login or create an account.

On the buttons on the bottom, choose transfer.

#### Step one

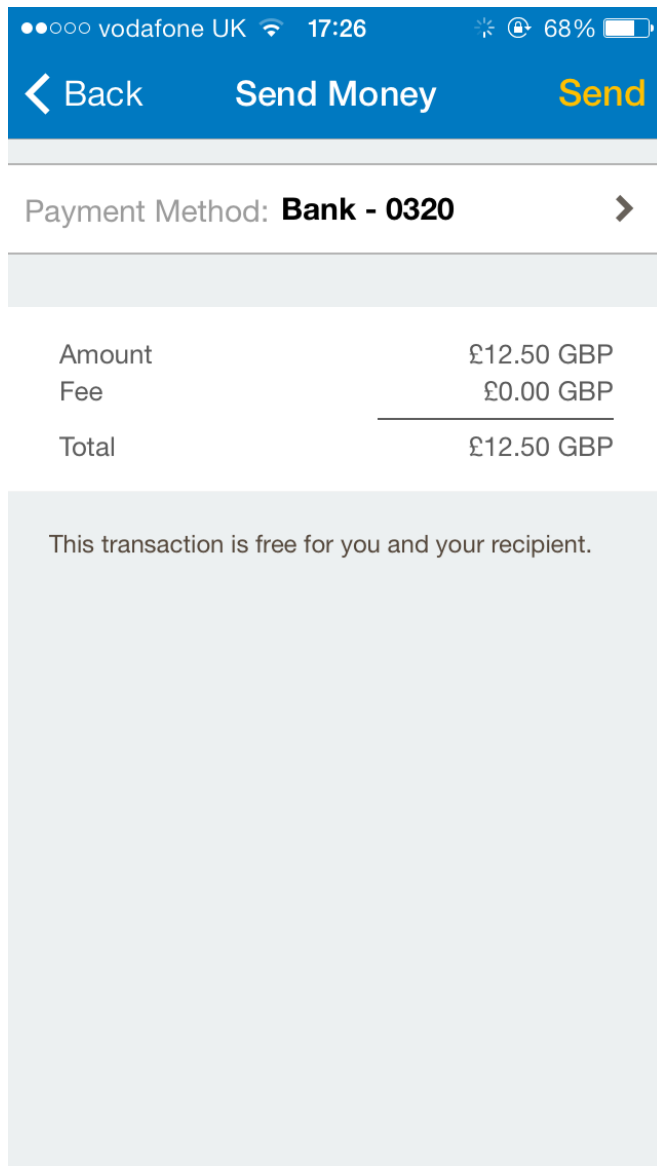
Fill in the details, like they are shown below. In order details, make sure it contains the following. Your name, Your child's name (who you want the meals to go to), Number of meals purchased, Email address or student number of student and the Postal address of student (to drop off the vouchers).



The screenshot shows the PayPal mobile app interface. At the top, the status bar displays 'vodafone UK', 'GPRS', '14:23', and a 30% battery level. The app header has a blue background with three buttons: 'Local', 'Send', and 'Request', followed by a yellow 'Next' button. Below the header, the 'To' field is filled with 'info@lisaskitchen.co.uk'. The 'Amount' field shows '£12.50 GBP'. A text prompt asks to 'Enter the order details here! (Your name and details of who the meals are for)'. Below this is a section titled 'What's this payment for?' with two options: 'Friends or Family' and 'Goods or Services', which is selected and marked with a blue checkmark. A note states: 'No fee for you. The seller pays the fee. Plus, you may be covered by [PayPal Purchase Protection](#).' At the bottom is a navigation bar with four icons: 'Activity', 'Transfer' (highlighted in blue), 'Wallet', and 'Settings'.

## Parents prepay information pack

### Step two



The screenshot shows a mobile app interface for sending money. At the top, the status bar displays 'vodafone UK', signal strength, time '17:26', and battery level '68%'. Below the status bar is a blue header with a back arrow, the text 'Send Money', and a yellow 'Send' button. Under the header, it says 'Payment Method: Bank - 0320' with a right arrow. A table shows the payment details: Amount £12.50 GBP, Fee £0.00 GBP, and Total £12.50 GBP. Below the table, a light blue box contains the text 'This transaction is free for you and your recipient.'

Amount	£12.50 GBP
Fee	£0.00 GBP
Total	£12.50 GBP

This transaction is free for you and your recipient.

And then just press send!

Thank you for your payment. We will send you a confirmation email when we receive the payment.