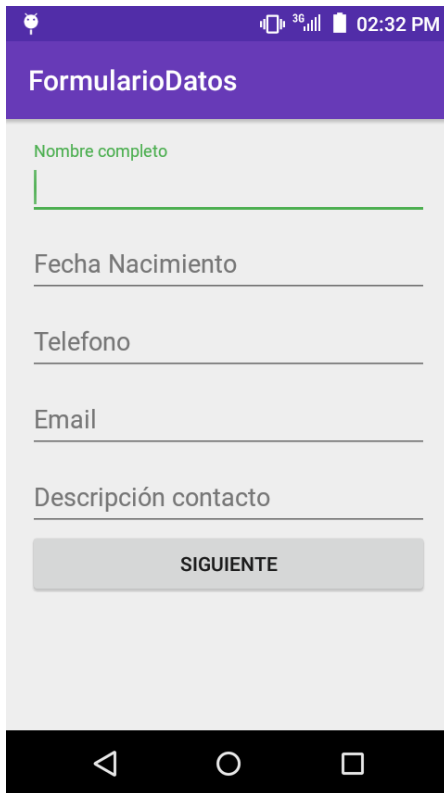
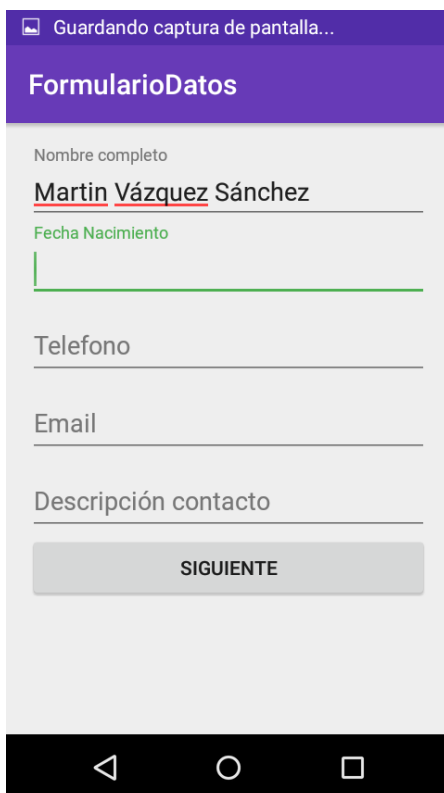


Imagen de pantalla principal sin capturar datos:



A screenshot of a mobile application titled "FormularioDatos". The app has a purple header bar with the title in white. Below the header, there are five text input fields with labels: "Nombre completo", "Fecha Nacimiento", "Telefono", "Email", and "Descripción contacto". The "Nombre completo" field has a green underline. At the bottom of the form is a grey button labeled "SIGUIENTE". The status bar at the top shows a 3G signal, battery level, and the time 02:32 PM. The Android navigation bar is visible at the bottom.

Imagen con Nombre Capturado y esperando teclear fecha:



A screenshot of the same "FormularioDatos" app. The "Nombre completo" field is now filled with the text "Martin Vázquez Sánchez", which is underlined in red. The "Fecha Nacimiento" field has a green underline. The other fields and the "SIGUIENTE" button remain the same. At the top of the screen, there is a status bar that says "Guardando captura de pantalla...". The Android navigation bar is visible at the bottom.

Imagen de pantalla al estar buscando fecha de nacimiento:



Pantalla con datos completados justo para dar clic en botón siguiente:

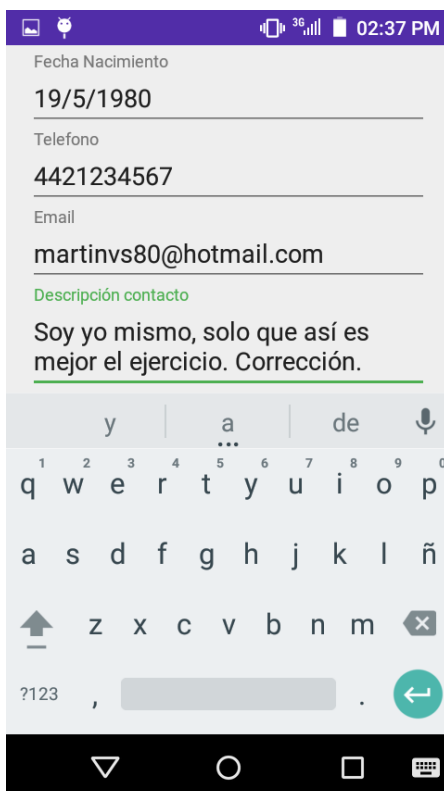
A screenshot of a form titled "FormularioDatos" on an Android device. The form has a purple header with the title "FormularioDatos". Below the header are several input fields with labels and values: "Nombre completo" with the value "Martin Vázquez Sánchez", "Fecha Nacimiento" with the value "19/5/1980", "Telefono" with the value "4421234567", and "Email" with the value "martinvs80@hotmail.com". Below these fields is a label "Descripción contacto" in green, followed by the text "Soy yo mismo, solo que así es mejor el ejercicio." in black. At the bottom of the form is a button labeled "SIGUIENTE". The background of the app is light gray.

Pantalla para confirmar datos:



The screenshot shows a mobile application interface with a purple header bar labeled 'FormularioDatos'. Below the header, the title 'Confirmar Datos' is displayed in a large, bold font. The user's name 'Martin Vázquez Sánchez' is shown, followed by their birth date 'Fecha Nacimiento: 19/5/1980', phone number 'Tel. 4421234567', and email 'Email: martinvs80@hotmail.com'. A description field contains the text 'Soy yo mismo, solo que así es mejor el ejercicio.' Below this, there is a button labeled 'EDITAR DATOS'. The bottom of the screen shows the standard Android navigation bar with back, home, and recent apps icons.

Pantalla de editar datos:



The screenshot shows the same mobile application interface, but in edit mode. The fields are now input fields with labels: 'Fecha Nacimiento' (19/5/1980), 'Telefono' (4421234567), 'Email' (martinvs80@hotmail.com), and 'Descripción contacto' (Soy yo mismo, solo que así es mejor el ejercicio. Corrección.). The bottom of the screen shows a virtual keyboard with a search bar and a back arrow button. The bottom of the screen shows the standard Android navigation bar with back, home, and recent apps icons.

Pantalla de confirmación con datos editados:

