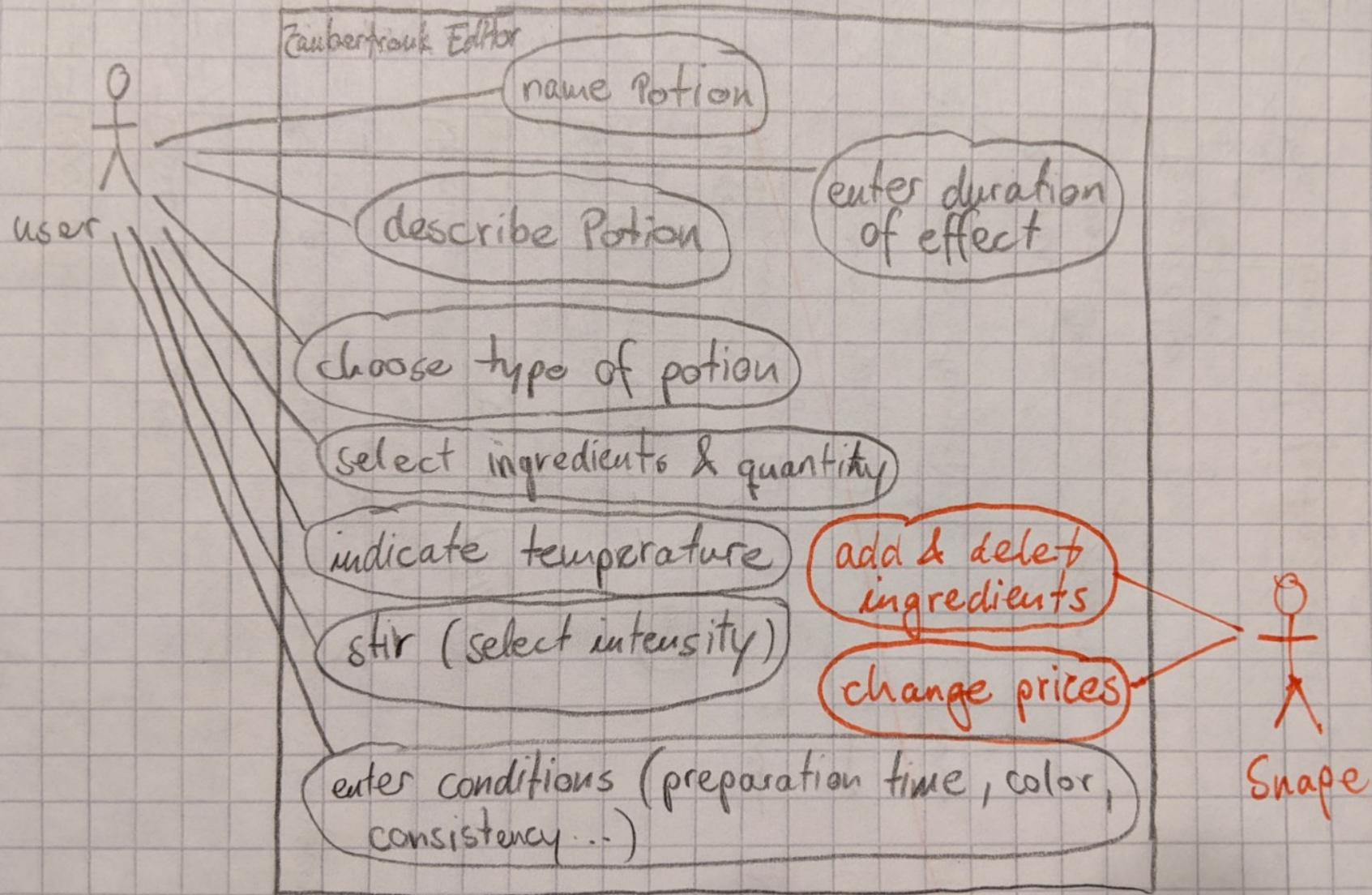


L03 - Hexenkessel: Formular

USE - CASE - DIAGRAM

L04 - Hexenkessel: Data



verbessert

Online - Zaubertrank - Editor
 erstelle Schritt für Schritt dein Zaubertrank - Rezept

	Übersicht	Rezept
h2	Name des Tranks	- ~~~~~
text	Beschreibung, Risiken und Nebenwirkungen	- ~~~~~ ~~~~~ ~
textarea	Wirkung	- ~~~~~ ~~~~~ ~
Fieldset	Wirkungsdauer	:
dynamic	Minuten	:
	Inгредиенты	
	<input type="checkbox"/> ~ Menge: <input type="checkbox"/>	<input type="checkbox"/> ~ Menge: <input type="checkbox"/>
	<input type="checkbox"/> ~ Menge: <input type="checkbox"/>	<input type="checkbox"/> ~ Menge: <input type="checkbox"/>
	<input type="checkbox"/> ~ Menge: <input type="checkbox"/>	<input type="checkbox"/> ~ Menge: <input type="checkbox"/>
check	Rühren	
dynamic	Schwach <input type="range"/> stark	
range	Temperatur	
	<input type="range"/> °C	
Select	Dein Trank ist fertig, wenn ...	Kosten : ~ Galleonen
	<input type="range"/> Farbe <input type="range"/> Konsistenz <input type="range"/>	

LO4 Hexenkessel : Data Structure

data

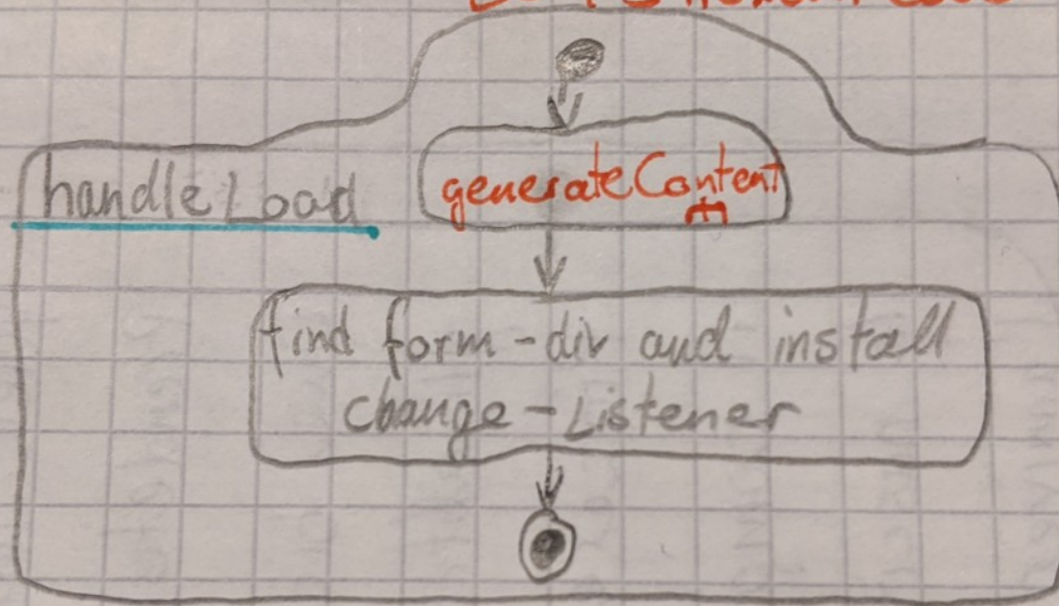
category	name : String	price? : number
Ingredient	Spinnenbeine	20
	Echsenblut	10
	Troll - Haare	30
	⋮	
Effect	Stärke	
	Liebe	
	Schlaf	
	⋮	

category

item

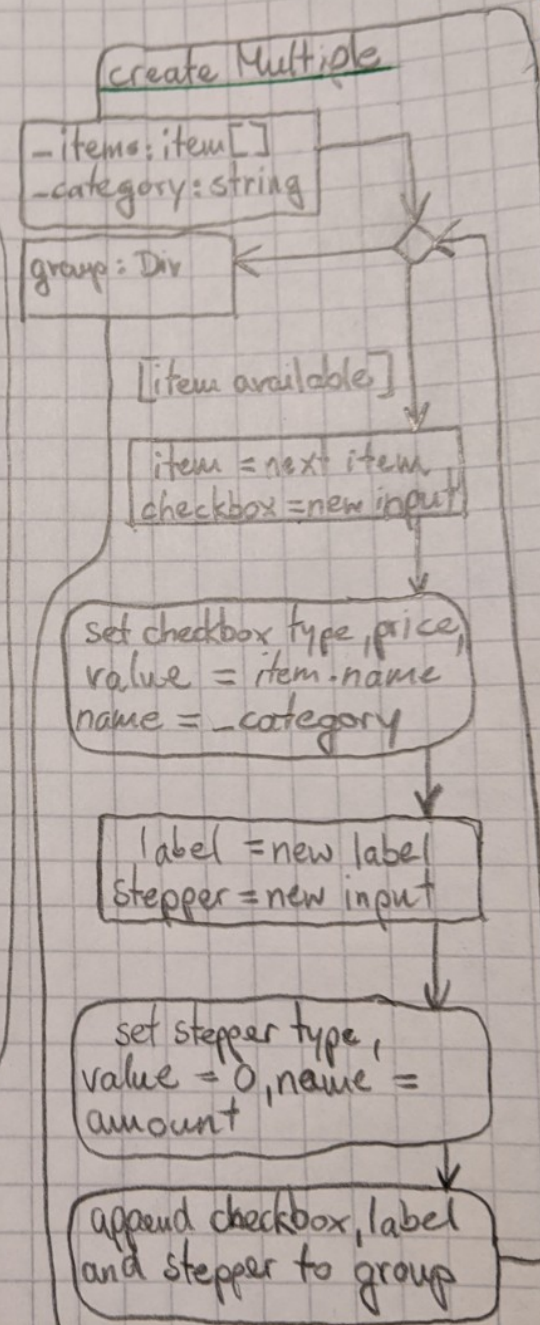
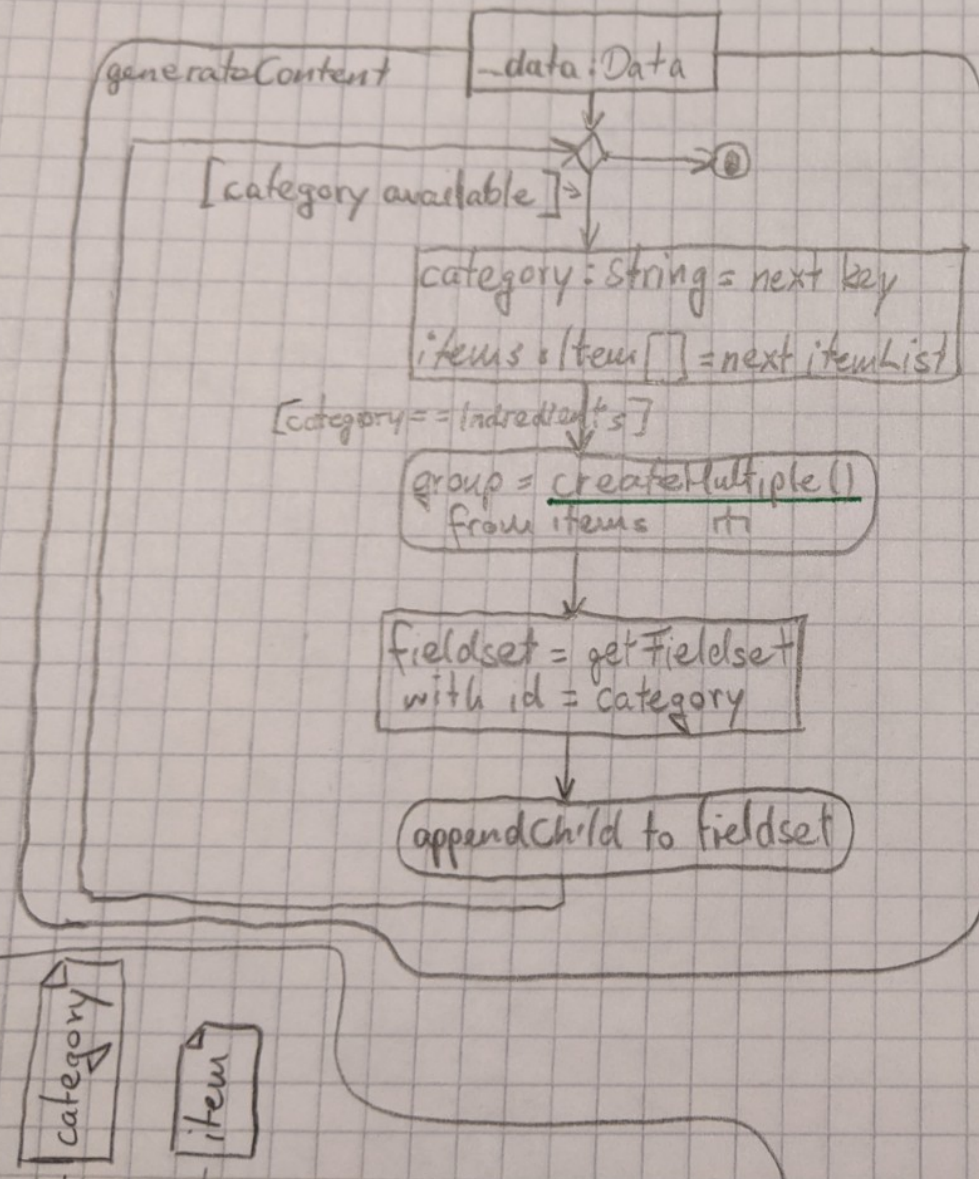


Hexenkessel: Formular

LO4 - Hexenkessel: Data



Kröte
Spinnenbeine

L04 - Hexenkessel: Data Activity Diagram: Generate Content



h2