

HOME

SUEZ ONE

Study

Main Content

About

References

Main Content 1

Main Content 2

Logo

#FFFFFF

# Happiness Ratings of Countries Before, During, and After the Pandemic

#7b644a

#D4BCA3

Interested in finding out which continent experienced the most happiness during the pandemic years?

#4a645d

#92A49F

SUEZ ONE

POPPINS

Click Here!

#FFFFFF

#31473A

#7C8363

#31473A

#FFFFFF

ALICE

LOGO






#B0B6B4


POPPINS

# Distribution of Countries in Our Dataset

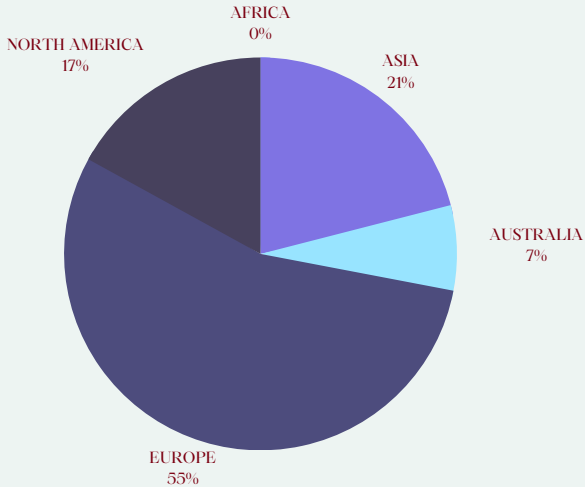
Our study is based on a sample, so not every country has an associated rating. The table on the left illustrates the distribution of countries by continent. On this webpage, you'll discover which continent in our dataset has the highest happiness levels, identify the year when all countries were at their happiest, and anticipate some intriguing revelations on the following pages.

Continents	Number of Countries
Asia	20
Europe	18
Africa	6
North America	4
Australia	2





HIGH PERCENTAGES

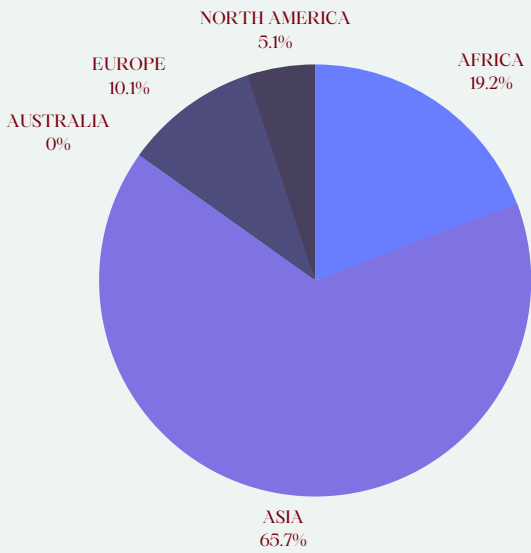


The chart shows the continents with the highest happiness ratings from 2018 to 2022. A quick look shows that Europe has the majority, accounting for 55% of the high ratings. This leads us to the conclusion that Europe had the highest proportion of people experiencing happiness between 2018 and 2022.

#746aa2  
#3B397B


ALICE

LOW PERCENTAGES

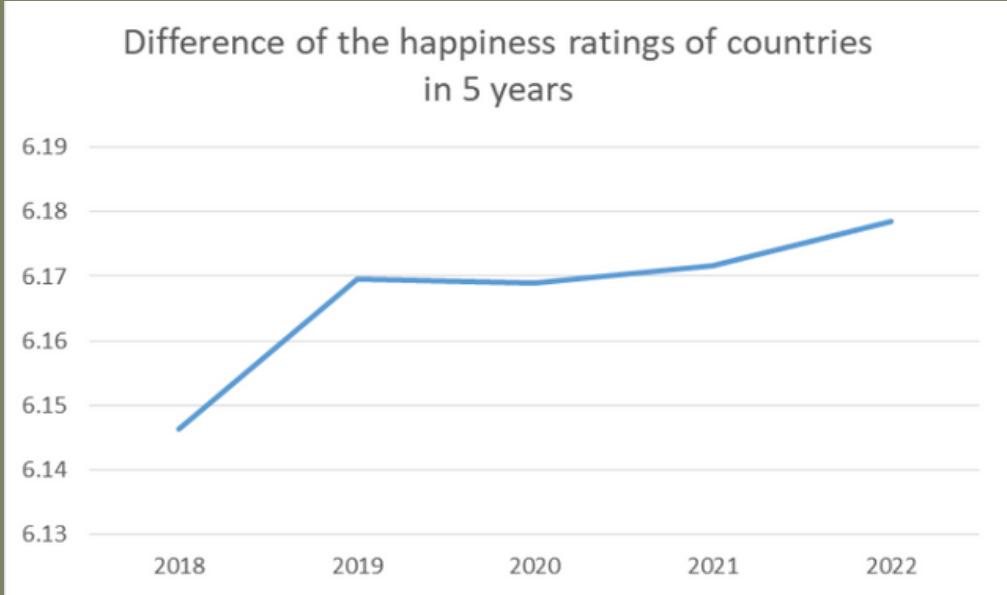


The chart provides a breakdown of continents with the highest number of low happiness ratings between 2018 and 2022. Evidently, Asia takes the lead with 65.7%, indicating that a significant portion of individuals experiencing sadness or lower levels of happiness during this period can be found in Asia.

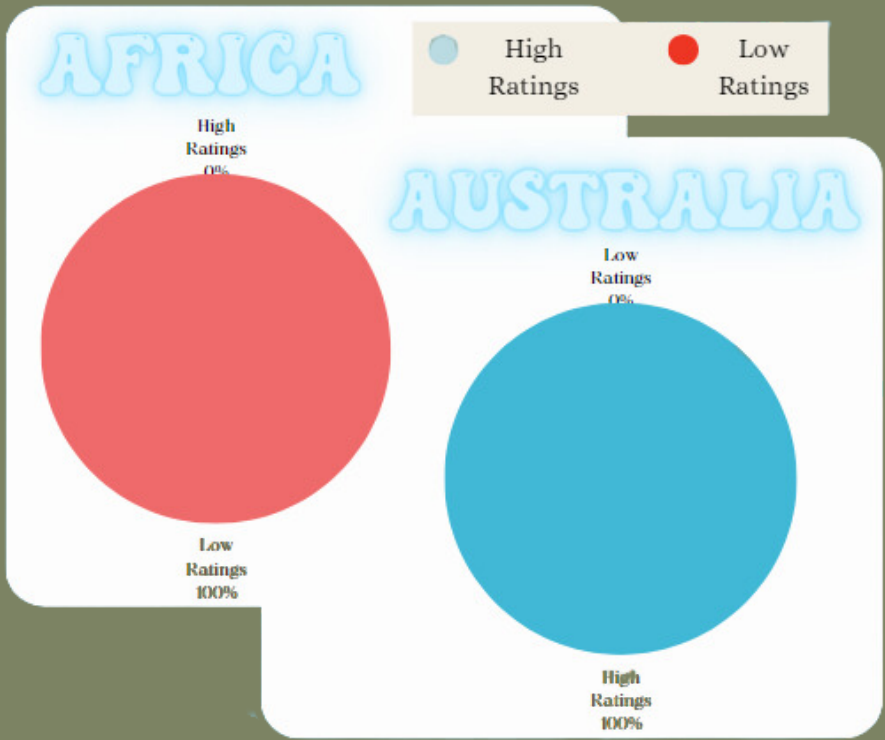




DROPDOWN



In summary: The line graph indicates that, within the 2018-2022 timeframe, 2022 emerges as the year when most people worldwide experienced the highest levels of happiness.




By referring to these charts, we can make the inference that every country in Australia displays high happiness ratings, while, in the context of our sample data, the included African countries consistently exhibit low happiness ratings.







ABOUT THE  
RESEARCHER:



Full Name: sdouhid  
Nickname: asiufiausf  
Birthdate: asiugfauisfh  
Age: auatgfaiuf

Interests: asgfiaksgfaus





# References and Software Used:

Ortiz-Ospina, E. (2013, May 14). Happiness and Life Satisfaction. Our World in Data.  
[https://ourworldindata.org/happiness-and-life-satisfaction?  
fbclid=IwAR03C3HTqCzdFt9LIvcEhoRz0Bav710oOgkI2QY-5kXWrhHoYxbrhDg9h18](https://ourworldindata.org/happiness-and-life-satisfaction?fbclid=IwAR03C3HTqCzdFt9LIvcEhoRz0Bav710oOgkI2QY-5kXWrhHoYxbrhDg9h18)

Excel 2013

Jamovi 2014

