

# User Activity & Revenue Dashboard

981

Total users

670

Active Users

289

Orders Count

\$31.56K

Gross Revenue

\$32.74K

Net Revenue

\$33.37

ARPU

29.5%

Conversion Rate

All

country

All

source

All

device

All

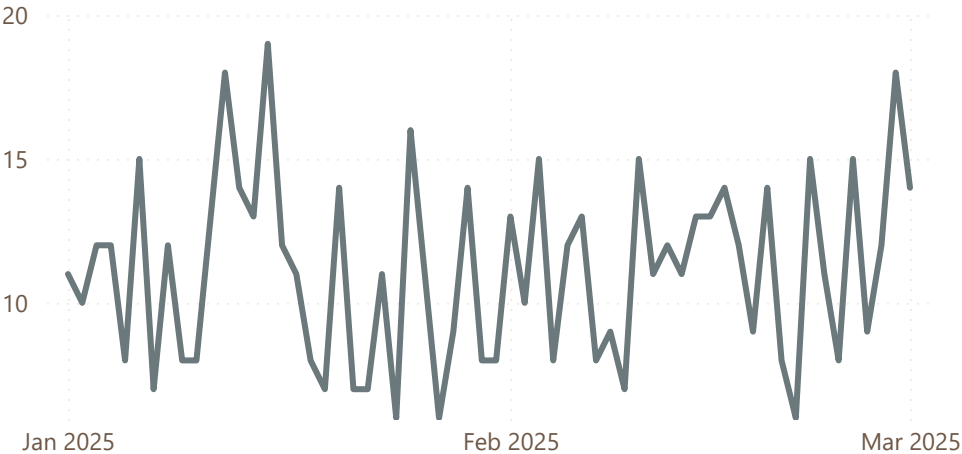
Time to convert

All

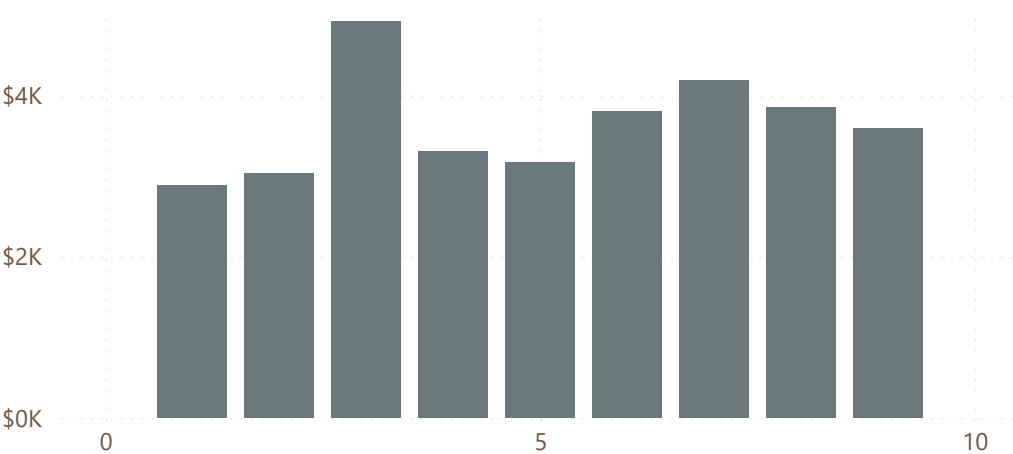
## Net Revenue by Country

country	Total Revenue (Net)
UA	\$13,690
PL	\$5,311
US	\$3,677
DE	\$3,105
GB	\$2,832
FR	\$2,454
Other countries	\$1,667
Total	\$32,735

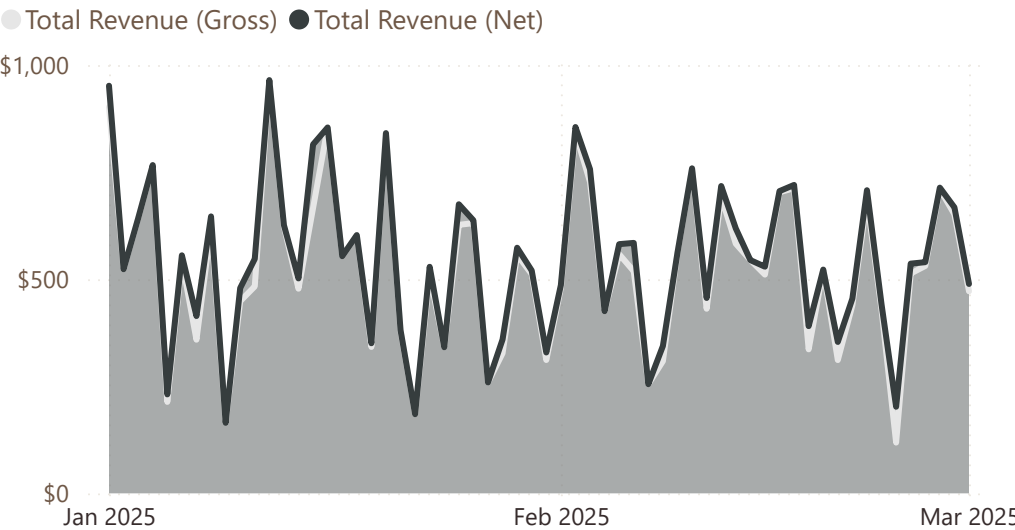
Active Users Trend (Q1 2025)



Weekly Net Revenue Trend (Q1 2025)



Gross vs Net Revenue Trends (Q1 2025)



Daily Orders Trend (Q1 2025)

