



BANK LOANS REPORT

Total Loan Applications

378.2K

MTD 27.0K
MOM -26.9%

Total Funded Amount

\$5,784.1M

MTD \$403.9M
MOM -27.7%

Total Amount Received

\$976.1M

MTD \$11.7M
MOM -57.2%

Average Interest Rate


12.5%

MTD 12.2%
MOM 0.4%

Average DTI

19.3%

MTD 19.7%
MOM 0.4%



State

All

Grade

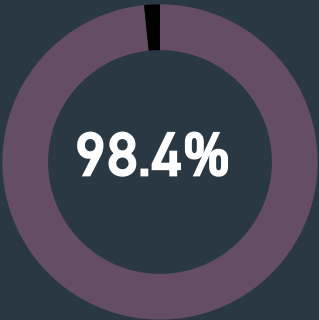
All

Purpose

All



Good loan



good loan application

372K

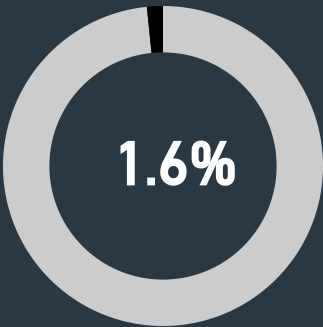
Good Loan Funded Amount

\$5,689M

Good Loan Received Amount

959.46M

Bad loan



good loan application

372K

Good Loan Funded Amount

\$5,689M

Good Loan Received...

959.46M

Loan_status	Total applications	Total funded amount	Amount recieved	MTD funded amount	MTD Amount received	AVG Interest rate	AVG DTI
▼							
Late (31-120 days)	230690M	71445400	12,325,842.36			16.11%	20.89%
Late (16-30 days)	58097M	16997725	3,412,732.02			15.48%	20.13%
Issued	3505M	592950	78,744.79	\$592,950	\$78,744.79	11.16%	16.31%
In Grace Period	156149M	45978675	9,167,734.10	\$126,125	\$3,528.12	14.98%	20.25%
Default	18021M	5696800	775,821.76			16.22%	21.56%
Current	21252049M	5643346675	950,295,313.00	\$403,229,225	\$11,649,184.55999999	12.46%	19.22%
Grand Total	21718510M	5784058225	976,056,188.03	\$403,948,300	\$11,731,457.46999999	12.53%	19.25%