

AI Lab 3

Maryam Fatima

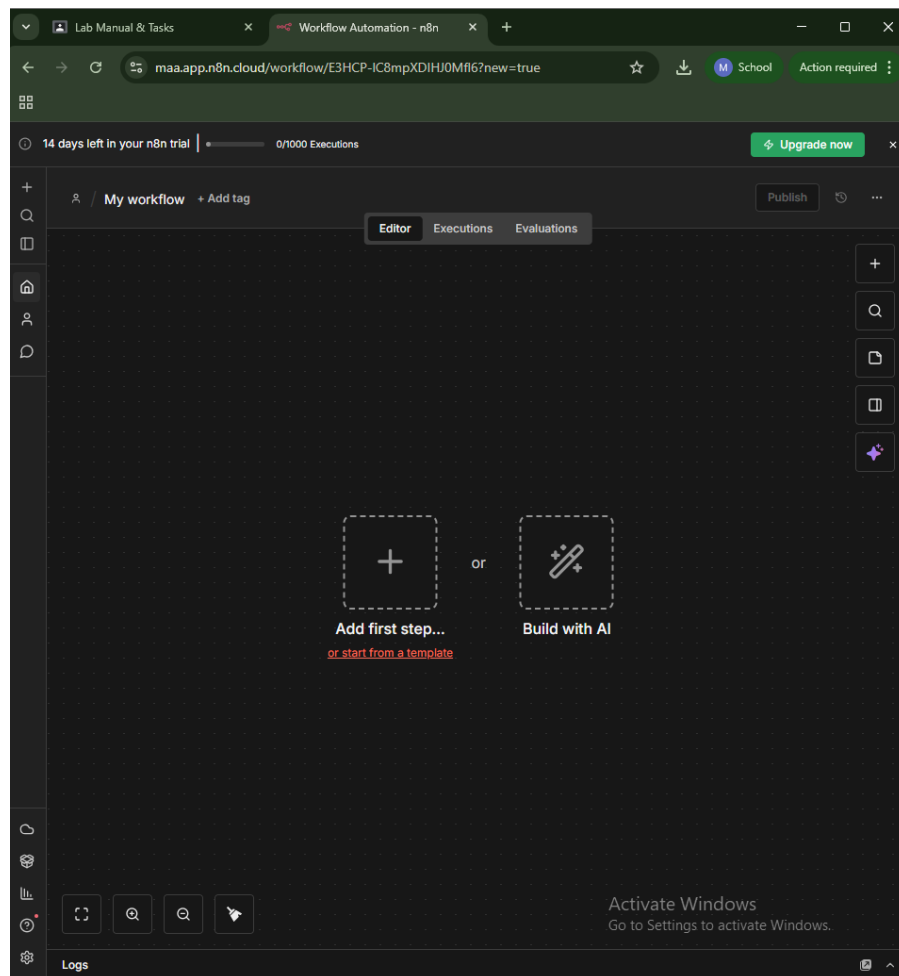
23i-3007

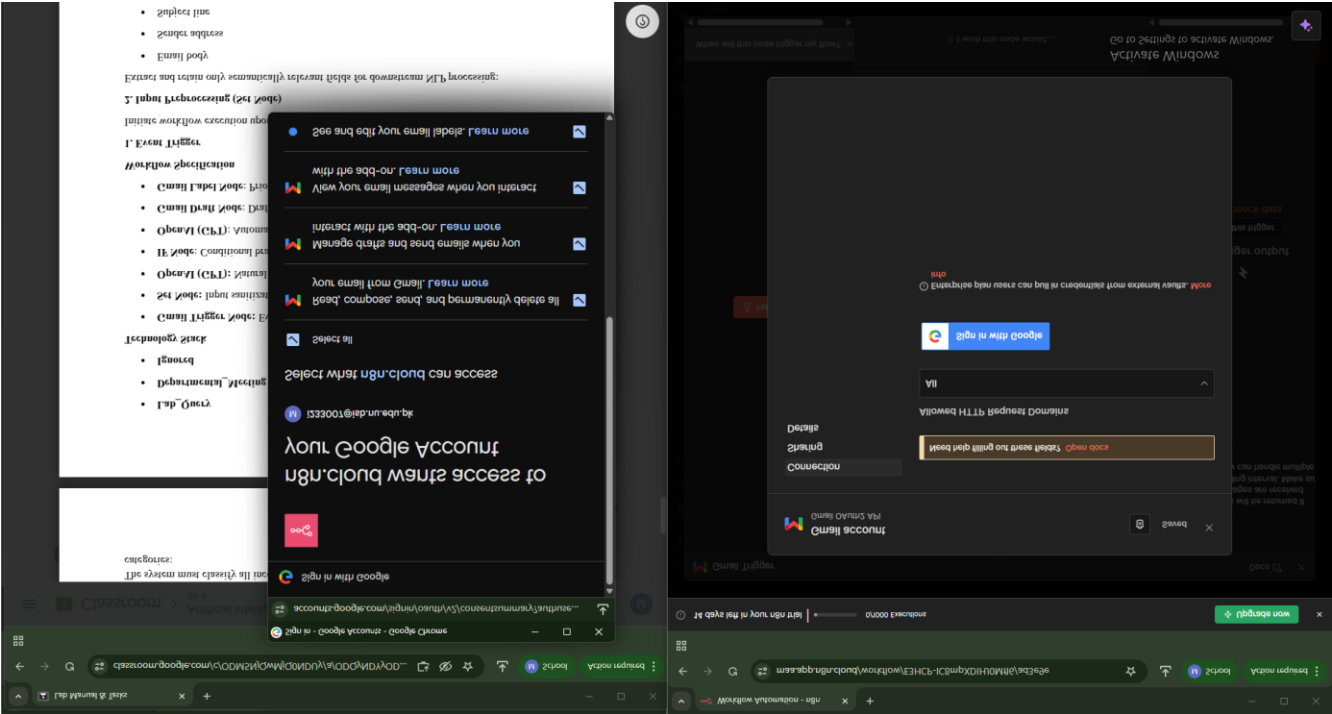
SE-6B

https://github.com/maryamfatimaaaaa/i233007_Notebooks.git

Task1

N8N implementation:





The screenshot displays the Node-RED web interface. On the left, the 'Gmail Trigger' node is selected. The configuration panel on the right shows the 'Parameters' tab. Under 'Credential to connect with', 'Gmail account' is selected. The 'Poll Times' section shows 'Mode' set to 'Every Minute'. The 'Event' section shows 'Message Received' selected. The 'Simplify' toggle is turned on. The 'Filters' section shows 'No properties' selected. A 'Fetch Test Event' button is visible in the top right of the configuration panel. The 'OUTPUT' tab on the right shows a table with two columns: 'id' and 'threadId'. The table contains one item with the following data:

id	threadId
19c1d24acbadebde	19c1d24acbadebde

A tooltip message says: 'You can p instead of event.' At the bottom of the interface, there is an 'Activate Windows' watermark and a 'Log' button.

My workflow - n8n

maa.app.n8n.cloud/workflow/E3HCP-IC8mpXDIHJ0Mfl6

School

Action required

14 days left in your n8n trial

0/1000 Executions

Upgrade now

My workflow + Add tag

Publish

Editor

Executions

Evaluations

Execute workflow

1 item

Gmail Trigger

Gmail Trigger

Activate Windows

Go to Settings to activate Windows.

Execute workflow

Logs

Clear execution

14 days left in your n8n trial | 0/1000 Executions

Upgrade now

Edit Fields

Docs

INPUT

OUTPUT

Parameters

Settings

Execute step

Mode

Manual Mapping

Fields to Set

priority

String

=

`{{ $json["from"].includes("i233007@isb.nu.edu.pk ") ? "High" : ($json["from"].includes("abc.ai@gmail.com") ? "Low" : "Medium") }}`

Result

Item

[Execute previous nodes for preview]

Tip: Anything inside `{{ }}` is JavaScript. [Learn more](#)

Include Other Input Fields

Options

No properties

Add option

No input connected

No output data

Execute step or set mock data

I wish this node would...

Activate Windows

Go to Settings to activate Windows.

Clear execution

🔗 Edit Fields

INPUT

SchemaTableJSON

📧 Gmail Trigger ⚡1 item

T id19c1d3a21ed31e70

T threadId19c1d3a21ed31e70

T snippetDear Students, We are pleased to inform you that Ms. Anna Guo (BSc, MSc, MPhil), Director, International Student Recruitment, Brock University, Canada, will be visiting FAST-NÚCES, Islamabad Campus.

📦 payload

T mimeTypemultipart/alternative

sizeEstimate26562

T historyId538577

T internalDate1770016836000

📋 labels

📦 labels[0]

T idINBOX

T nameINBOX

📦 labels[1]

T idCATEGORY_FORUMS

T nameCATEGORY_FORUMS

📦 labels[2]

T idUNREAD

ParametersSettings

⚠️ Execute step

Mode

Manual Mapping

Fields to Set

Subject

T String

={{json["Subject"]}}

Session by Brock University International Student R...

body

T String

={{json["Text"]}}

undefined

From

T String

={{json["From"]}}

""Placement @ One Stop Islamabad Campus" via Batch2...

Drag input fields here or Add Field

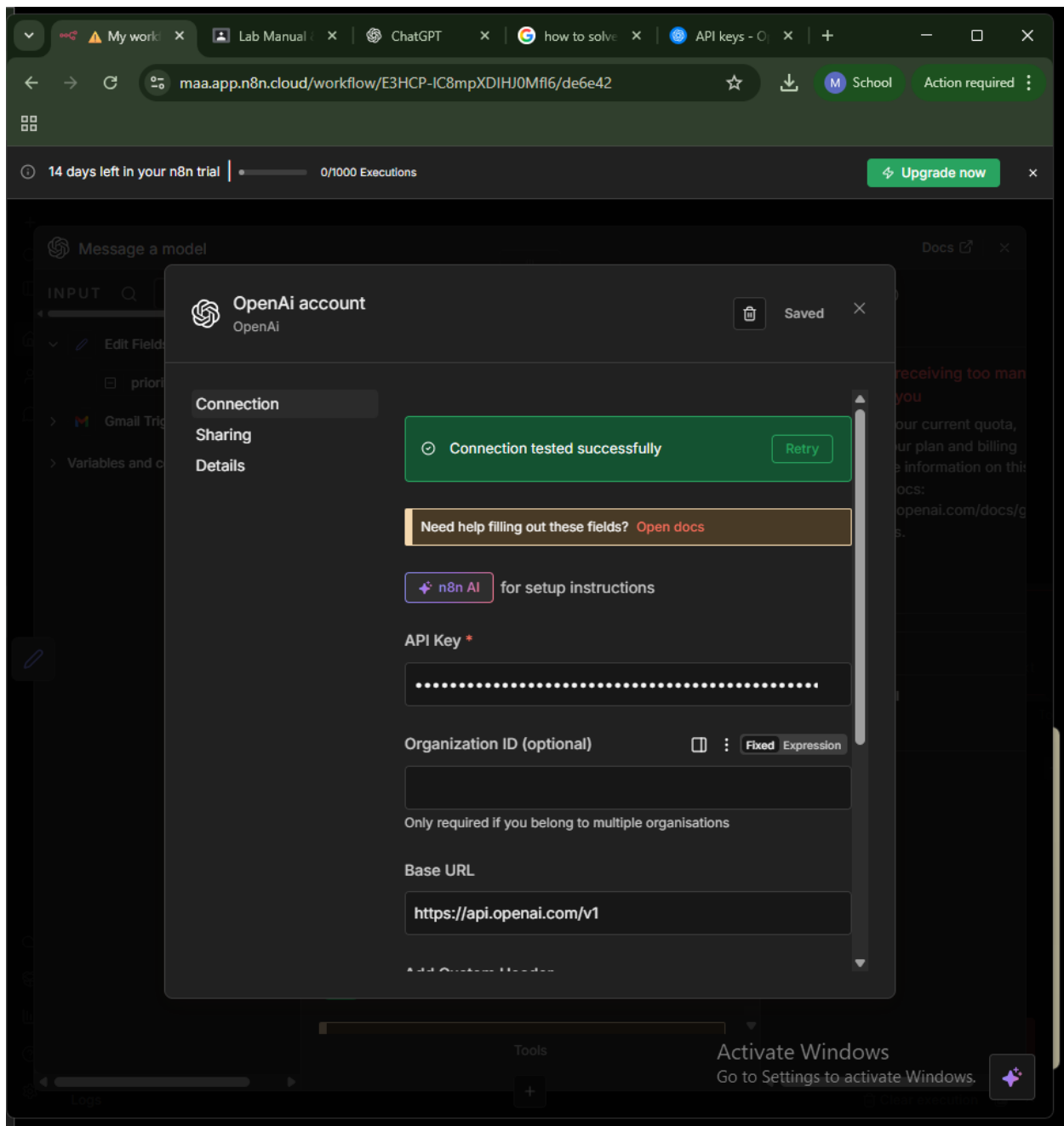
Include Other Input Fields

FixedExpression

Options

No properties

The screenshot displays the n8n workflow editor in a web browser. The address bar indicates the URL is `maa.app.n8n.cloud/workflow/E3HCP-IC8mpXDIHJ0Mfl6`. The top navigation bar shows a trial status of "14 days left in your n8n trial" and a progress bar for "0/1000 Executions". A green "Upgrade now" button is present. The main interface has a dark theme with a grid background. On the left is a sidebar with icons for adding, searching, and managing workflows. The top right has a "Publish" button and a menu. The central workspace shows a workflow with two steps: "Gmail Trigger" (with a red lightning bolt icon) and "Edit Fields manual" (with a yellow border and a paperclip icon). A green line connects the two steps, labeled "1 item". The bottom status bar includes a "Logs" section and a "Activate Windows" watermark.



My workflow x Assignment detail x ChatGPT x how to solve tbhi x Batches - OpenAI x +

maa.app.n8n.cloud/workflow/E3HCP-IC8mpXDIHJ0Mfl6/de6e42

14 days left in your n8n trial 0/1000 Executions Upgrade now

Message a model Docs

INPUT

Schema Table JSON

1 item

1 item

Variables and context

Parameters Settings

Execute step

Credential to connect with

OpenAI account

Resource

Text

Operation

Message a Model

Model

From list GPT-4O-MINI

Messages

Type

Text

Role

System

Prompt

You are an email classifier for an academic instructor named XYZ.

Add Message

Simplify Output

Tools

OUTPUT

1 item

The service is receiving too many requests from you

You exceeded your current quota, please check your plan and billing details. For more information on this error, read the docs: <https://platform.openai.com/docs/guides/error-codes/api-errors>.

n8n AI

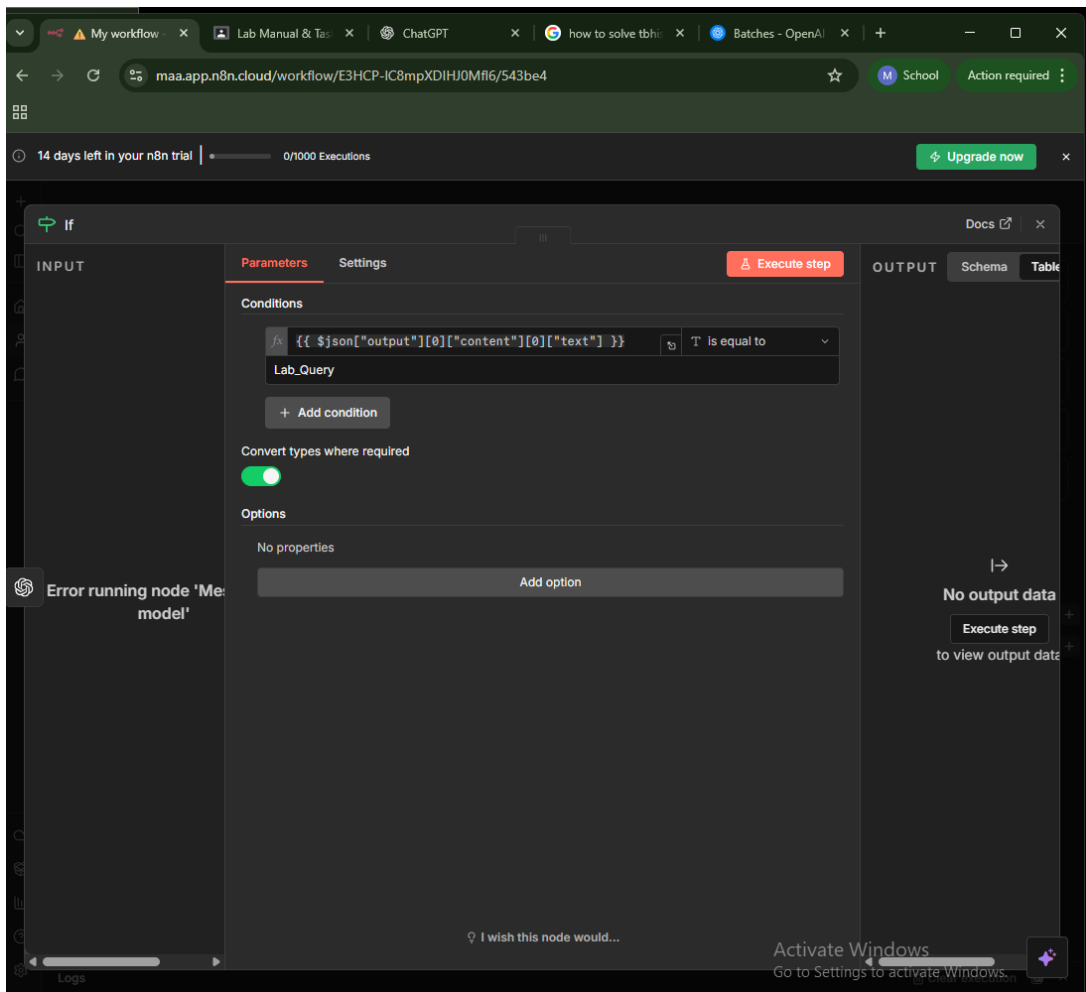
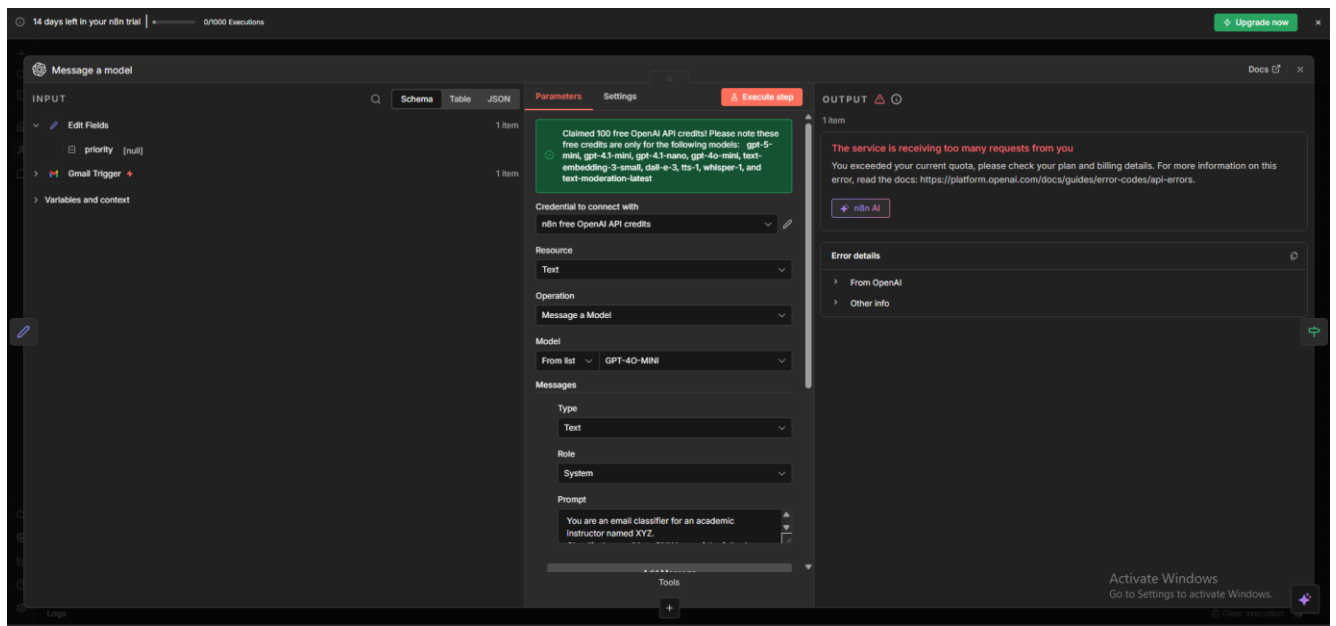
Error details

From OpenAI

Other Info

Logs

Activate Windows
Go to Settings to activate Windows.
Clear execution



Message a model1

INPUT

Schema

Table

JSON

Parameters

Settings

Execute step

No input connected

Credential to connect with

OpenAI account

Resource

Text

Operation

Message a Model

Model

From list

GPT-4O-MINI

Messages

Type

Text

Role

System

Prompt

- Course / Subject Code
- Clear description of the lab issue
Tone: polite, professional, clear.

Add Message

Simplify Output



Tools



Message a model1

INPUT

Schema

Table

JSON

Parameters

Settings

Execute step

No input connected

Model

From list

GPT-4O-MINI

Messages

Type

Text

Role

System

Prompt

Course / Subject Code
- Clear description of the lab issue
Tone: polite, professional, clear.

Type

Text

Role

User

Prompt

Subject: {{\$json["Subject"]}}
Body:
{{\$json["body"]}}

Add Message

Tools

14 days left in your n8n trial | 0/1000 Executions

Upgrade now

Create a draft

SchemaTableJSONParametersSettingsExecute step

INPUT

Message a model

Execute previous nodes to view input data

If

Message a model1 item

Edit Fields1 item

Gmail Trigger1 item

Variables and context

Operation

Create

Subject

Lab Query - Missing Details

To reply to an existing thread, specify the exact subject title of that thread.

Email Type

Text

Message

```
function({{ $node["Message a model1"].json["output"][0]
["content"]
[0]
["text"]
.split("\n\n").slice(1).join("\n\n")
}})
```

Options

Thread ID

```
function({{ $node["Gmail Trigger"].json["threadI
d"]
}})
```

19c1d3a21ed31e70

To Email

```
function({{ $node["Gmail Trigger"].json["From"]
}})
```

""Placement @ One Stop Islamabad Campus" via Batch...

Add option

OUTPUT

SchemaTableJSON

No output data

Execute step

or set mock data

Logs

I wish this node would...

Activate Windows

Go to Settings to activate Windows.

If1

INPUT

Schema

Table

Parameters

Settings

Execute previous nodes

input data

Message a model

Edit Fields

Gmail Trigger

Variables and context

OUT

Conditions

fx

{{ \$node["Message a model1"].json["output"][0]["content"]
t"][0]["text"].split('\n\n').slice(1).join('\n\n') }}

T is equal to

Departmental Meeting

+ Add condition

Convert types where required

☒

Options

No properties

Add option

Node executed

I wish this node would...

Activate Window

14 days left in your n8n trial | 0/1000 Executions

Upgrade now

Add label to message

Docs

INPUT

SchemaTableJSON

If1

Execute previous nodes to view input data

If

Message a model

Edit Fields1 item

Gmail Trigger1 item

Variables and context

ParametersSettings

Execute step

Credential to connect with

Gmail account

Resource

Message

Operation

Add Label

Message ID

```
fx {{{node["Gmail Trigger"].json["id"]}}
```

19c1d3a21ed31e70

Label Names or IDs

High Priority

OUTPUT

SchemaTableJSON

No output data

Execute step

or set mock data

I wish this node would...

Activate Windows

