

Miss Chili's Baking Adventure

By: Maša Wu

First Scene



First scene is set up in the kitchen. Miss Chili and Mr. Chili greet each other.

Dialog:

sound: Miss Chili says: "Hi!"
Calendar scene Mr. Chili



Miss Chili and Mr. Chili look at the calendar. Cake is growing on the calendar.

Dialog:

sound: ~~Miss Chili~~ Mr. Chili: "Miss Chili it is mum's bday today." We should make here a cake.

Second Scene



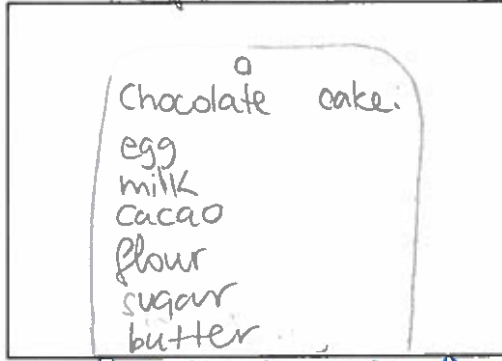
Miss Chili hugs Mr. Chili with her eyes closed.

Dialog:

Miss Chili says: "You are my best friend Mr. Chili!"

sound:

Recipe scene



action: Here is the recipe for here favorite chocolate cake.

Dialog:

Can you help us collect the right ingredients?

sound:

Third Scene



action: Miss Chili opens her eyes. Close up scene on here face. She looks surprised.

Dialog:

Miss Chili:
"Look Mr. Chili!"

sound:

Game Scene



action: Miss Chili appears in the fantasy world.

Dialog:

Miss Chili: "Let's get the ingredients."

sound: Background sound for the game. Cheerfull music.

Miss Chili's Baking Adventure

By: Maria Wu

Game Scene



User has to click on the correct ingredients to collect them.

Dialog: Mr. Chili blows flames on the wrong ingredients if users clicks on wrong

sound: ones.



Just before all the correct ingredients are collected by Miss Chili the evil Burger approaches

Dialog: ~~the~~ Miss Chili. He is ready


sound: to attack.



action: Mr. Chili appears and blows flames on the evil burger

Dialog:


sound: burning fire sound



Evil burger is caught on fire.

Dialog: Mr. Chili says: "Hurray evil burger is defeated, now we can finish the


sound: birthday cake.!"



action: Miss Chili is seen from the back. Cake ingredients are flying from top into the bowl.

Dialog:

sound:




action: The bowl grows brighter and brighter, then flash of light appears and the light reveals..

Dialog:

sound:

Miss Chili's Baking Adventure


By: Masaharu



Through the flash of
light a beautiful chocolate
cake appears.


Dialog:

sound: Happy birthday song.




Dialog:

sound:



Dialog:


sound:



action:

Dialog:


sound:



action:

Dialog:

sound:



action:

Dialog:

sound: