


low-fidelity prototype of shopping cart page:


HOME

SHOP





ABOUT

CONTACT



SHOPPING CART

| Product | Price | Quantity |
|--|---------|----------|
|  Original Roll + 6 pack, Chocolate Glaze edit remove | \$13.50 | + 1 - |
|  Walnut Roll + 1 pack, Vanilla Glaze edit remove | \$4.99 | + 2 - |

Subtotal : \$23.48
before taxes & shipping costs

Select: ☐ In-store Pickup
☐ Delivery

+ Add a note to your order


+ Estimate shipping

CHECKOUT

Annotated lo-fi Prototype


HOME

SHOP





ABOUT

CONTACT



SHOPPING CART

| Product | Price | Quantity |
|--|---------|----------|
|  Original Roll + 6 pack, Chocolate Glaze edit remove | \$13.50 | + 1 - |
|  Walnut Roll + 1 pack, Vanilla Glaze edit remove | \$4.99 | + 2 - |

Subtotal : \$23.48
before taxes & shipping costs

Select: ☐ In-store Pickup
☐ Delivery

+ Add a note to your order

+ Estimate shipping

CHECKOUT

link to respective pages

unit Price

link to product details page

does this lead to product or can you edit directly?

update quantity, cart icon + subtotal

remove row, update cart & subtotal

radio button

click to expand to show relevant input fields (e.g. text boxes)

general note: this should link to cart page

cart # updates

Key: Notes, Links (HTML), Update/Interactive (Javascript), Styling (css)