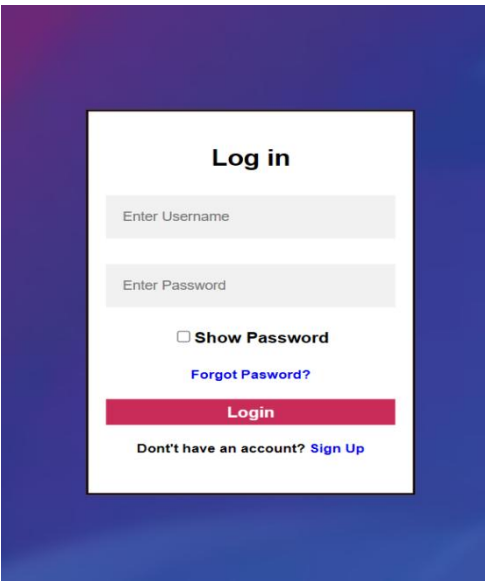
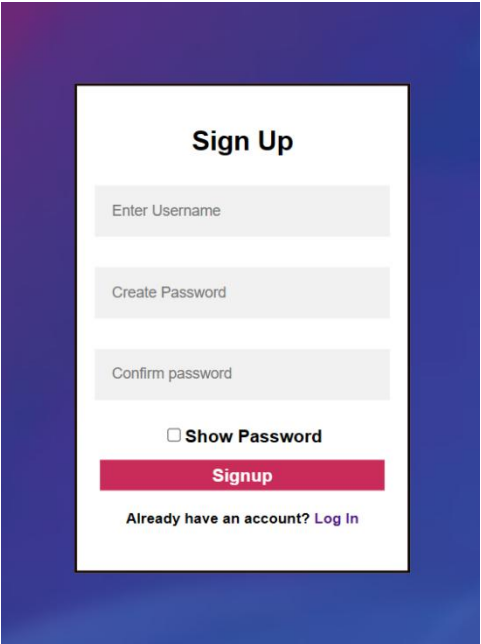


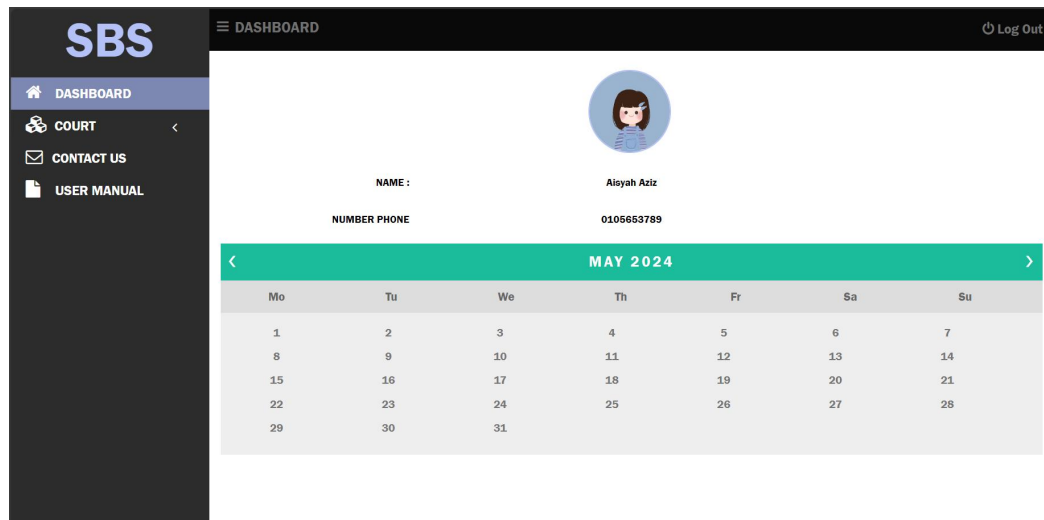
# **User Manual : Sport Booking System**

*@ U One Sport Centre*

| No | Tatacara dan perihal berkaitan skrin Sistem Tempahan                                                                                                                                                                                                                                                                                                                                                                                       |
|----|--------------------------------------------------------------------------------------------------------------------------------------------------------------------------------------------------------------------------------------------------------------------------------------------------------------------------------------------------------------------------------------------------------------------------------------------|
| 1. | <div data-bbox="272 218 357 254"><b>LOG IN</b></div> <div data-bbox="600 331 1083 909"></div> <div data-bbox="311 940 1424 1066"><ol style="list-style-type: none"><li>1. Enter your username and password.</li><li>2. For users who did not have an account, please click the sign up. The sign up screen will displayed as show below.</li></ol></div> |
| 2. | <div data-bbox="280 1136 386 1171"><b>SIGN UP</b></div> <div data-bbox="605 1163 1083 1803"></div>                                                                                                                                                                                                                                                     |

## No Procedures and details related to the Sport Booking System screen

### 3. DASHBOARD



3. If the user account has been verified for access to the system, the Dashboard screen as above will be displayed.
4. The screen above will display the user's information which are name, phone number and the calendar to indicate user's reservation.

### 4. COURT



5. All system users will get a menu like the display above.

5. **BOOKING**

SCREEN DISPLAY OF BOOKING



6. If the user wants to apply for a court reservation, click on the Booking menu as shown in the figure above. The first screen for Booking will be displayed as in figure 1.

A screenshot of a web application interface. On the left is a dark sidebar with the 'SBS' logo and navigation links: 'DASHBOARD', 'COURT' (with a dropdown arrow), 'CONTACT US', and 'USER MANUAL'. The 'COURT' dropdown is open, showing 'Booking' (selected), 'Booking List', and 'Court List'. The main content area has a black header with 'BOOKING' and a 'Log Out' button. Below the header, there is a form for booking a court. It includes a 'COURT\*' dropdown menu with 'Court Badminton Arena 1' selected. Below this is a table with columns: 'Start Date', 'Start Time', 'End Time', and 'Action'. The 'Start Date' is '2/05/2024', 'Start Time' is '08:00', and 'End Time' is '08:30'. The 'Action' column has a 'Cancel' button. Below the table are buttons for '+ Add New Date', 'Reset', and 'Submit'.

| Start Date | Start Time | End Time | Action |
|------------|------------|----------|--------|
| 2/05/2024  | 08:00      | 08:30    | Cancel |

**Figure 1: Display screen of reservation information**

7. Users need to fill in the requested information and click the Submit button to complete the reservation. If the user wants to re-filled the information just simple click the Reset button.

**No**      **Procedures and details related to the Sport Booking System screen**

**6.      BOOKING LIST**

SCREEN DISPLAY OF BOOKING LIST



8. If the user wants to see their own reservation records, click on the Booking List menu as shown in the figure above. The first screen for Booking List will be displayed as in figure 2.

A screenshot of a web application interface. On the left is a dark sidebar with the "SBS" logo and navigation links: "DASHBOARD", "COURT" (with a dropdown arrow), "Booking", "Booking List" (highlighted), "Court List", "CONTACT US", and "USER MANUAL". The main content area has a header "BOOKING LIST" and a "Log Out" button. Below the header is a table with reservation records.

| No | Court ID | Court Description       | Date      | Start Time | End Time | Status   |
|----|----------|-------------------------|-----------|------------|----------|----------|
| 1  | CB01     | Court Badminton Arena 1 | 2/5/2024  | 08.00      | 08.30    | Approved |
| 2  | CB02     | Court Badminton Arena 2 | 3/5/2024  | 09.00      | 09.30    | Approved |
| 3  | CB03     | Court Badminton Arena 3 | 4/5/2024  | 10.00      | 10.30    | Rejected |
| 4  | CF03     | Court Futsal Arena 1    | 5/5/2024  | 11.00      | 11.30    | Approved |
| 5  | CF03     | Court Futsal Arena 2    | 6/5/2024  | 12.00      | 12.30    | Rejected |
| 6  | CF03     | Court Futsal Arena 3    | 7/5/2024  | 13.00      | 13.30    | Approved |
| 7  | CT03     | Court Tennis Arena 1    | 8/5/2024  | 14.00      | 14.30    | Approved |
| 8  | CT03     | Court Tennis Arena 2    | 8/5/2024  | 15.00      | 15.30    | Approved |
| 9  | CT03     | Court Tennis Arena 3    | 10/5/2024 | 16.00      | 16.30    | Approved |

**Figure 2: Display screen of Booking List information**

## 7. COURT LIST

SCREEN DISPLAY OF COURT LIST



9. If the user wants to see the information of the Court Information, simply click on the Court List menu as shown in the figure above. The first screen for Court List will be displayed as in figure 3.

SBS

Dashboard

Court

Booking

Booking List

Court List

Contact Us

User Manual

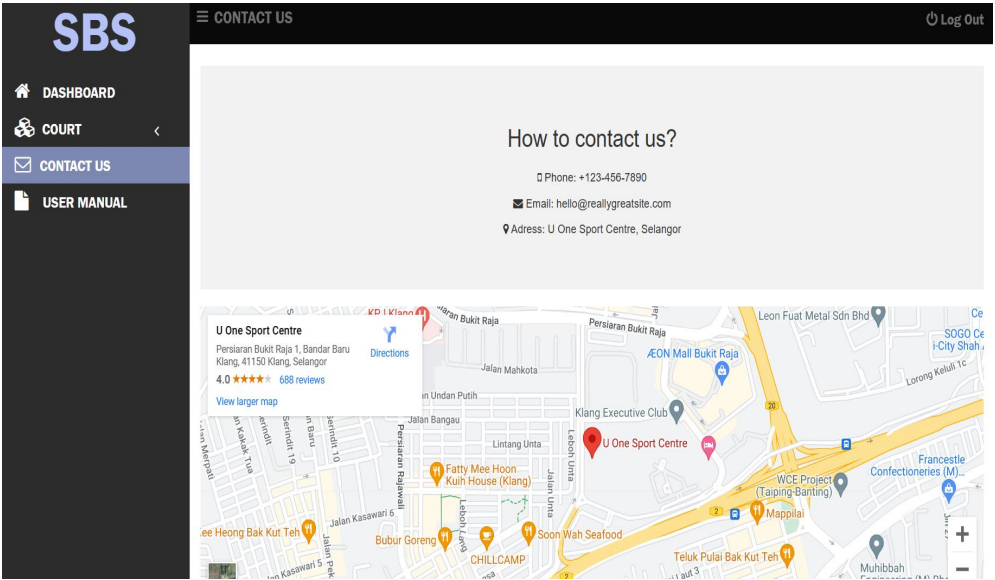
COURT LIST

Log Out

Please Select

| No | Court ID | Court Description       | Person In Charge |
|----|----------|-------------------------|------------------|
| 1  | CB01     | Court Badminton Arena 1 | Madam Rose       |
| 2  | CB02     | Court Badminton Arena 2 | Madam Rose       |
| 3  | CB03     | Court Badminton Arena 3 | Madam Rose       |
| 4  | CF03     | Court Futsal Arena 1    | Madam Rose       |
| 5  | CF03     | Court Futsal Arena 2    | Madam Rose       |
| 6  | CF03     | Court Futsal Arena 3    | Madam Rose       |
| 7  | CT03     | Court Tennis Arena 1    | Madam Rose       |
| 8  | CT03     | Court Tennis Arena 2    | Madam Rose       |
| 9  | CT03     | Court Tennis Arena 3    | Madam Rose       |

Figure 3: Display screen of Court List information

| No | Procedures and details related to the Sport Booking System screen                                                                                                                                                                                                                                                                                                                                   |
|----|-----------------------------------------------------------------------------------------------------------------------------------------------------------------------------------------------------------------------------------------------------------------------------------------------------------------------------------------------------------------------------------------------------|
| 8. | <div data-bbox="264 176 418 207"><b>CONTACT US</b></div> <div data-bbox="345 264 1333 840"></div> <p data-bbox="305 905 1409 980">10. If the user wants to get in touch with the owner and to know where the place is, just simply click on the Contact Us menu and it will display as shown in figure above.</p> |