



Population Project

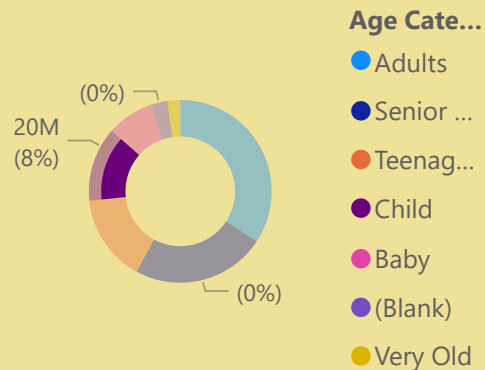
Average_Population

1.62K

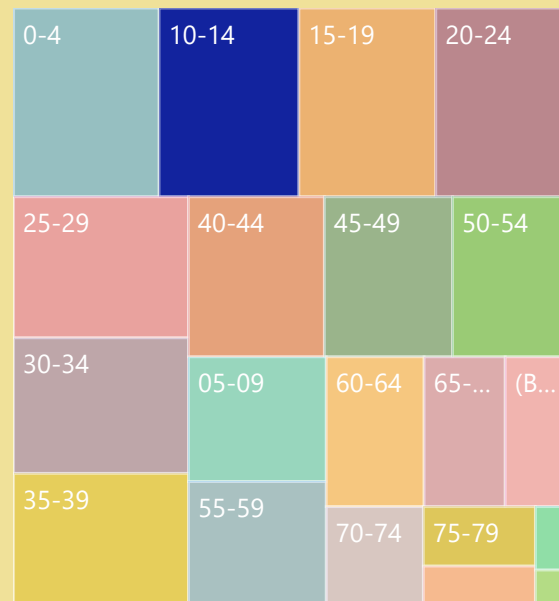
Total_Population

19.94M


Sum of Population by Age Category



Sum of Population by AgeGrp



Sum of Population by Gender and Gender



Count of ageGap

14

YEAR	Average of Population	Location
2010	3.01	Antigua and Barbuda
2010	1,746.71	Argentina
2010	91.89	Armenia
2010	3.75	Aruba
2010	698.24	Australia
2010	219.86	Austria
2010	360.57	Azerbaijan
2010	16.13	Bahamas
2010	38.63	Bahrain
2010	7,968.94	Bangladesh
2010	9.50	Barbados
2010	227.29	Belarus
2010	305.62	Belgium
2010	18.88	Belize
2010	574.94	Benin
2010	37.97	Bhutan
2010	552.81	Bolivia (Plurinational
2010	116.62	Bosnia and Herzegov
2010	105.53	Botswana
2010	8,654.27	Brazil
2010	17.77	Brunei Darussalam
2010	153.51	Bulgaria
2010	999.81	Burkina Faso
2010	540.00	Burundi
2010	1,317.12	Côte d'Ivoire
2010	27.35	Cabo Verde
2010	797.86	Cambodia
2010	1,248.33	Cameroon
2010	968.79	Canada
2010	793.64	Chad
2010	4.27	Channel Islands
Total	1,616.35	