


Supermarket Sales 2019

March

February

January



Electronic



Fashion



Food



Health



Lifestyle



Sports

Sales

\$116K

ΔM 116K ▲
ΔB 64%

Tax

\$6K

ΔM 6K ▲
ΔB 64%

Gross Income

\$6K

ΔM 6K ▲
ΔB 64%


Cogs

\$111K

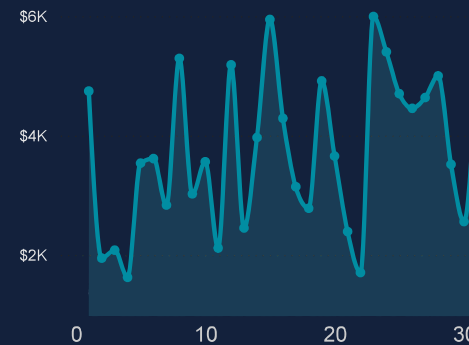
ΔM 111K ▲
ΔB 64%



Sales by Branch

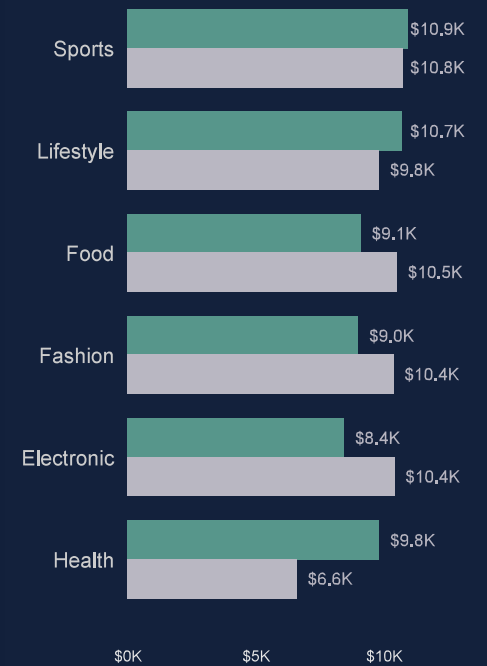


Sales by Day



Sales Product line

● Member ● Normal



Supermarket Sales 2019

March

February

January



Electronic



Fashion




Food



Health



Lifestyle



Sports

Sales

\$116K

ΔM 116K ▲
ΔB 64%

Tax

\$6K

ΔM 6K ▲
ΔB 64%

Gross Income

\$6K

ΔM 6K ▲
ΔB 64%

Cogs

\$111K

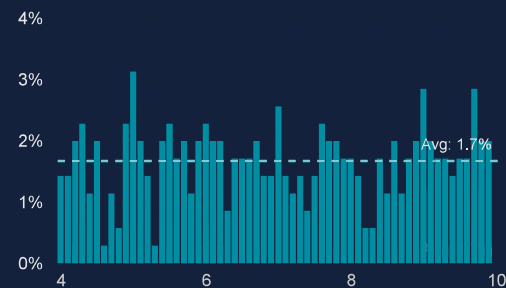
ΔM 111K ▲
ΔB 64%



Sales by Region

City	Cash	Credit card	Ewallet	Total
Mandalay	\$11,922	\$16,189	\$9,066	\$37,176
Naypyitaw	\$17,798	\$9,966	\$12,671	\$40,435
Yangon	\$12,051	\$12,092	\$14,539	\$38,681

Count of Rating



Sales Product line

● Member ● Normal

