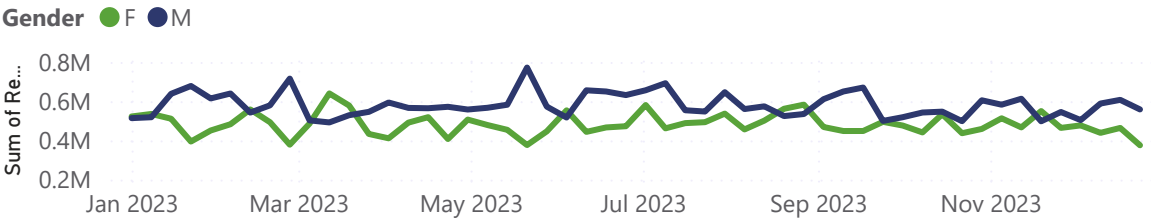
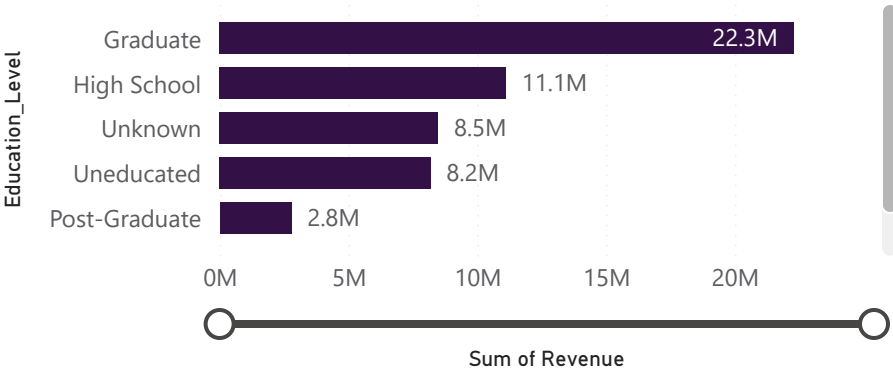


Credit Card Customer Report

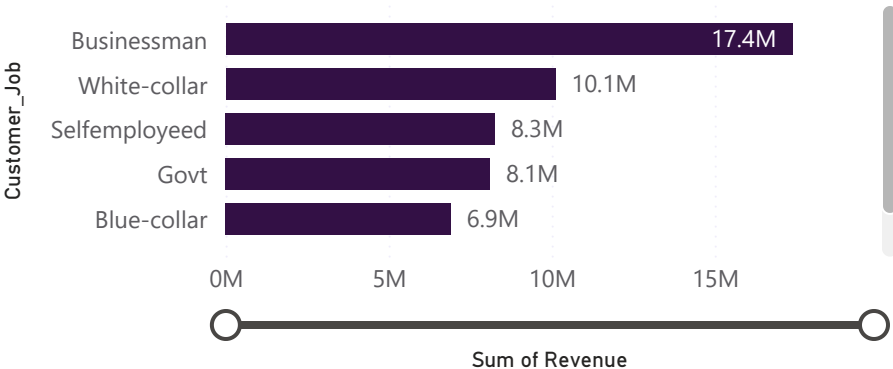
Sum of Revenue by Year, Quarter, Month, Day and Gender



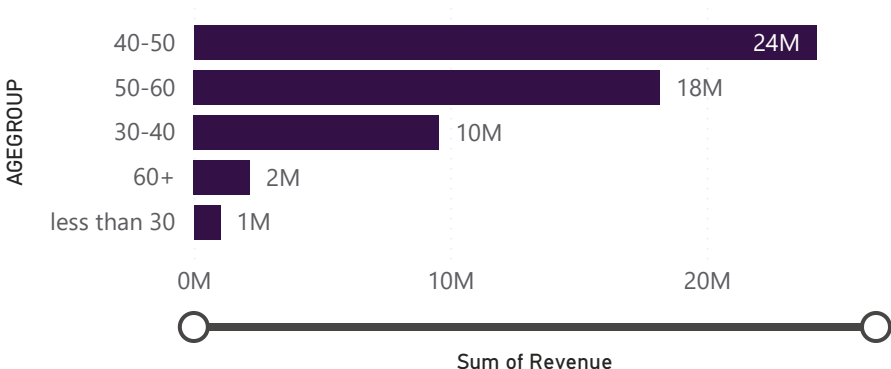
Sum of Revenue by Education_Level



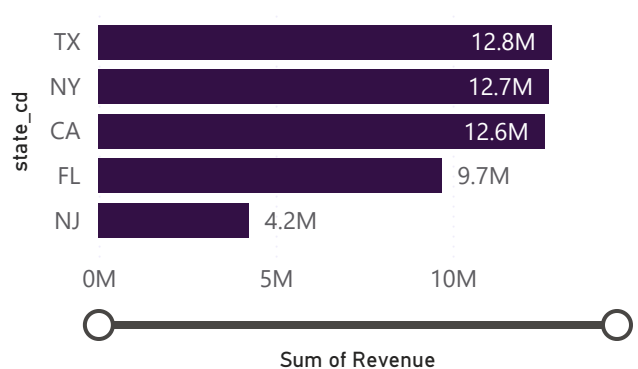
Sum of Revenue by Customer_Job



Sum of Revenue by AGEGROUP



Sum of Revenue by state_cd



55M

Revenue

576M

Income

3.19

CSS

10.10...

Trans Volume

Average of Client_Num by Qtr



Week_Start_Da...



Blue

Gold


Platinum

Silver

M

F

Use Chip



IncomeGroup



Customer_Job	Sum of Income	Sum of Revenue	Sum of Interest_Earned
Blue-collar	72262158	6904279	9,52,800.57
Businessman	186959919	17387832	25,39,390.31
Govt	88773989	8111701	11,60,016.37
Retirees	48675030	4535184	6,30,359.24
Selfemployeed	75313288	8261758	11,19,741.81
White-collar	103930055	10114656	14,41,073.93
Total	575914439	55315410	78,43,382.23