



# Formação Power BI Analyst

Desafio de projeto DIO

## Sales Report

Selecione a data

02/09/2013

06/08/2014



78,08 Mi

Total de Vendas

754,44 Mil

Unidades Vendidas

6,50 Mi

Soma de Discounts

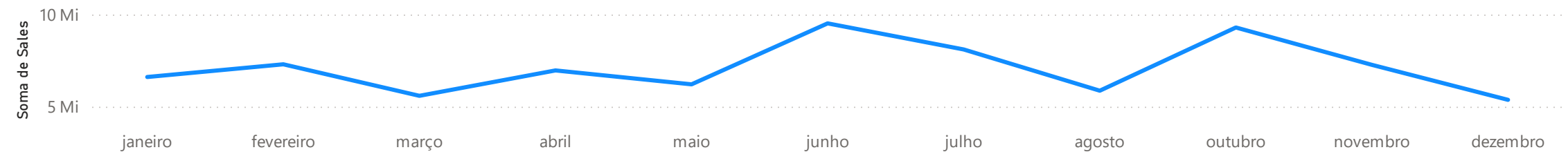
6,50 Mi

Soma de Discounts

67,39 Mi

Soma de COGS

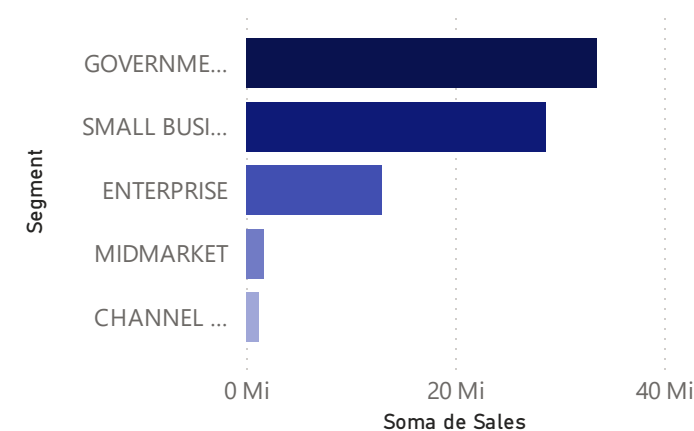
### Soma de Sales por Mês



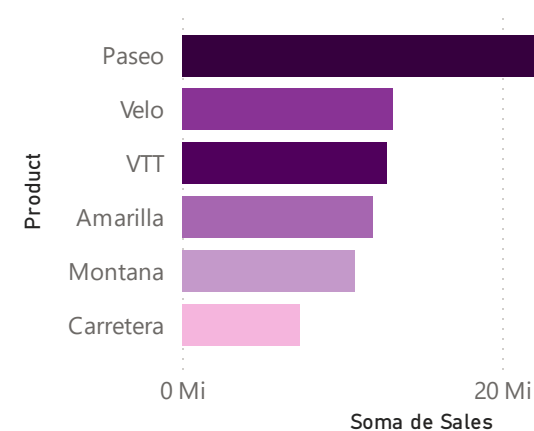
### Sales x Segment

Bar

Pie



### Sales x Product



### Sales x Country

Treemap

Map





## Report de Lucro Detalhado

2013

2014

Ano

2014

Country

**Soma de Profit**  
16.893.702,26

2013

3.878.464,51

**2014**

13.015.237,75

Canada  
2.725.557,11

France  
2.969.688,61

Germany  
2.562.169,35

Mexico  
2.314.852,85

United States of America  
2.442.969,84

### Soma de Profit por Segment

GOVERNMENT

SMALL BUSINESS

CHANNEL PARTN...

MIDM...

### Soma de Profit por Trimestre

● Aumentar ● Diminuir ● Total

