



TOURNAMENT INDEX:

Overview

Players

Teams

Conclusion

WHERE THE WORLD CAME TOGETHER FOR CLUB FOOTBALL

This report captures the story of the historic FIFA Club World Cup 2025. Use the menu on the left to explore tournament overview, team performance, player highlights, and decisive moments.

32

#TEAMS

6

#CONFEDERATIONS

63

#MATCHES PLAYED

195

#GOALS

2.5M

TOTAL ATTENDANCE

3.42

AVG GOALS / MATCH

CHAMPION

UPRUNNER

	Date	round	Home_Team	Home_Score	Away_Score	Away_Team	Attendance
	Monday, 14 July 2025	Final	Chelsea FC	3	0	Paris Saint-Germain	81118
	Wednesday, 9 July 2025	Semifinals	Fluminense FC	0	2	Chelsea FC	70556
	Wednesday, 9 July 2025	Semifinals	Paris Saint-Germain	4	0	Real Madrid C.F.	77542
	Sunday, 6 July 2025	Quarterfinals	Paris Saint-Germain	2	0	FC Bayern Munchen	66937
	Sunday, 6 July 2025	Quarterfinals	Real Madrid C.F.	3	2	Borussia Dortmund	76611

CITIES AROUND THE WORLD

Each dot represents a city, sized by market value



Microsoft Azure

©2025 OSM ©2025 TomTom Feedback



GROUP

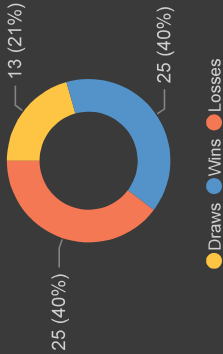


Tournament Overview – Scale & Rhythm of the 2025 FIFA Club World Cup

The overview page highlights the rhythm of the competition: goals by round, attendance trends, balance of results, and the role of major stadiums. It sets the scene for deeper analysis of teams and players.


MATCH RESULTS

Balance defines the drama.



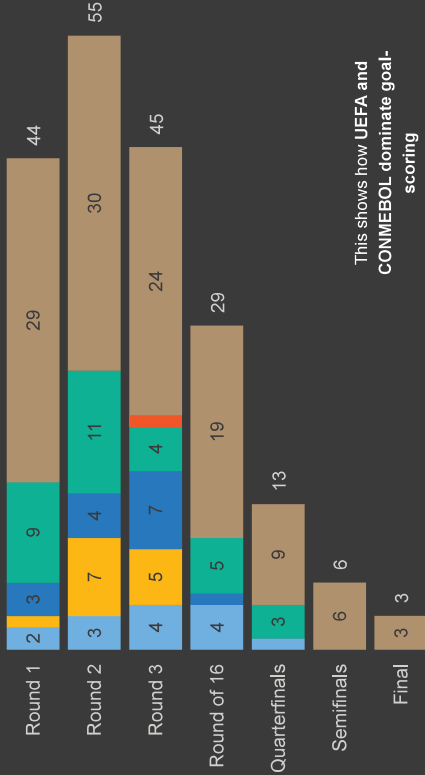
AVERAGE ATTENDANCE PER MATCH BY ROUND

Crowds grew with the stakes — final reached 81K fans.



GOALS PER ROUND BY CONFEDERATION

UEFA & CONMEBOL dominated the scoreboard as the tournament progressed.



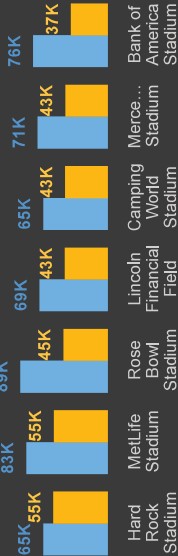
This shows how UEFA and CONMEBOL dominate goal-scoring

● AFC ● CAF ● CONCACAF ● CONMEBOL ● OFC ● UEFA

Confederation	Points	GF	GA	GD	Market Value
UEFA	106	122	68	54	€ 9,094,136,607
CONMEBOL	38	32	26	6	€ 1,883,181,054
AFC	11	14	32	-18	€ 281,707,657
CONCACAF	11	14	28	-14	€ 808,008,999
CAF	9	11	23	-12	€ 286,577,981
OFC	1	1	17	-16	€ 47,681,242

TOP STADIUMS BY AVERAGE ATTENDANCE

Comparing stadium capacity to actual average presence





PLAYER NAME

All






Players – Heroes of the FIFA Club World Cup 2025

Top scorers, clutch performers, and how youth and experience shaped the tournament





TOP SCORERS

Three players tied with 4 goals each – Di Maria, Guirassy, and Marcos Leonardo

Team	Player	Total Goals
	DI MARIA Angel	4
	GUIRASSY Serhou	4
	MARCOS LEONARDO	4

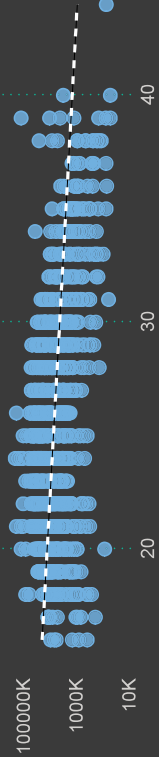
PLAYER OF THE MATCH AWARDS

Recognition of consistency and influence across games

3	2	2	2	2	2
					
ARIAS Jhon	BOUNOU Yassine	CUCUR... Marc	KANE Harry	PALMER Cole	PIQUE... Joaquin

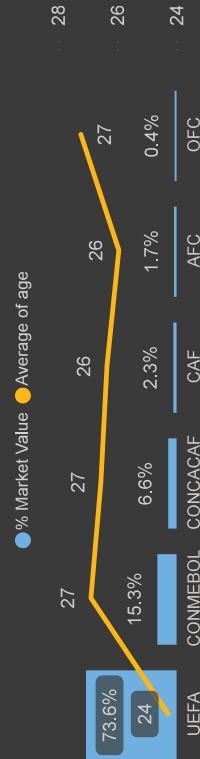
MARKET VALUE VS AGE

Young stars dominated market value, peaking at 21–24 years old



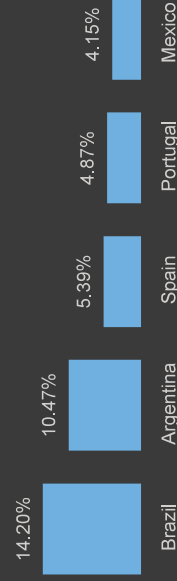
TOTAL MARKET VALUE BY CONFEDERATION

UEFA represents 73% of the whole market value and has the youngest player in average (24)



#PLAYERS BY NATIONALITY

Brazilians players represented 14,2% of all players in the competition with 137 players





Team Performance – Who delivered beyond their market value?

63

#MATCHES PLAYED

195

TOTAL GOALS

3.4

AVERAGE GOALS PER MATCH

26

AVERAGE TEAM AGE

12bn

MARKET VALUE

Qualification Method

UEFA Champions League qualification

Ranking Connebol

OFC Champions League

CONFEDERATION

All

COUNTRY

All

TEAMS



Team Confederation Points GF GA GD Market Value (EUR) Country

UEFA 18 17 5 12 \$959,177,411 England

UEFA 15 16 4 12 \$750,544,069 France

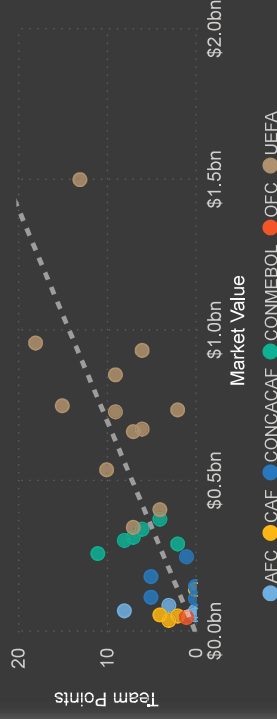
UEFA 13 11 8 3 \$1,501,631,597 Spain

CONMEBOL 11 8 5 3 \$259,708,635 Brazil

UEFA 10 9 7 2 \$537,803,203 Germany

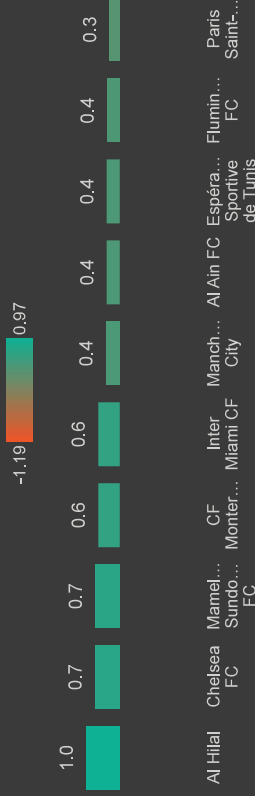
MARKET VALUE X POINTS PERFORMANCE

Team above trend line overperform x Teams under trend line underperform



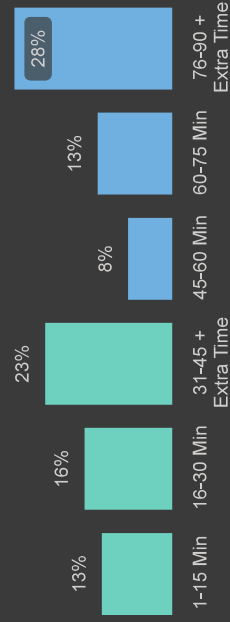
OVERPERFORMANCE VS MARKET VALUE

Teams that punched above their weight vs Deceptions



GOALS BY MATCH TIME

Where games are decided





Conclusion – What the Data Tells Us About the 2025 FIFA Club World Cup

From statistics to stories — the 2025 FIFA Club World Cup proved that football's magic still lives between data and destiny

Tournament in Numbers

- 32 Teams ·
- 20 Countries
- 6 Confederations ·
- 63 Matches ·
- 195 Goals ·
- 2.5 M Attendance ·
- 3.42 Goals per Match

*Global in scale, electric in rhythm
— the competition's energy grew
with every round.*



Key Insights by Theme

The World Came Together
UEFA & CONMEBOL led the scoreboard, yet every region contributed to the festival.

Attendance climbed from 35 K in early rounds to 81 K in the Final — proof that passion scaled with stakes.



Where Heroes Rose Late

28 % of all goals arrived in the final 15 minutes + extra time — the decisive window of the tournament.

Di María, Guirassy and Marcos Leonardo shared the Golden Boot, blending experience and emergence.



Final Reflection

Football proved once again to be the perfect balance between logic and chaos.

The 2025 FIFA Club World Cup reminded us that while data explains the game, passion still decides it.