

Employee count

1,470

Attrition Count

2

Attrition Rate

1,179,654

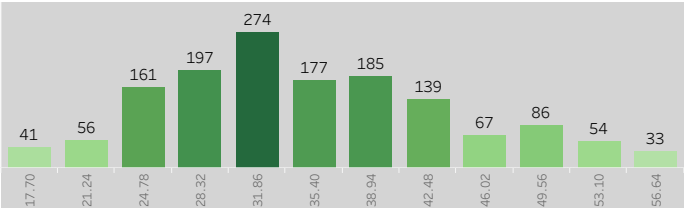
Active Employee

1,506,552

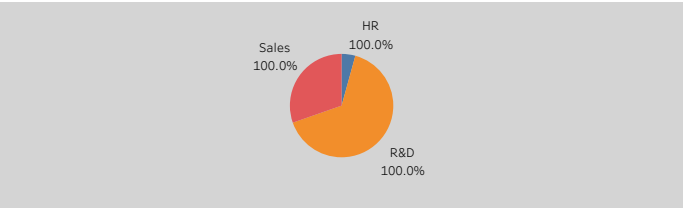
Ave age

36.92

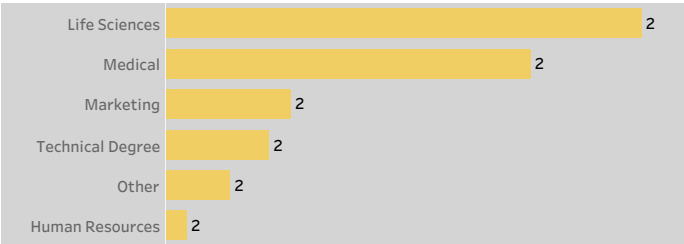
No. of Employees by age group



Department wise Attrition



Education Field wise Attrition



Job Satisfaction Rating

| Job Role | Job Satisfaction | | | | Grand Total |
|---------------------------|------------------|-----|-----|-----|-------------|
| | 4 | 3 | 1 | 2 | |
| Healthcare Representative | 43 | 43 | 26 | 19 | 131 |
| Human Resources | 13 | 13 | 10 | 16 | 52 |
| Laboratory Technician | 80 | 75 | 56 | 48 | 259 |
| Manager | 33 | 27 | 21 | 21 | 102 |
| Manufacturing Director | 38 | 49 | 26 | 32 | 145 |
| Research Director | 22 | 27 | 15 | 16 | 80 |
| Research Scientist | 95 | 90 | 54 | 53 | 292 |
| Sales Executive | 112 | 91 | 69 | 54 | 326 |
| Sales Representative | 23 | 27 | 12 | 21 | 83 |
| Grand Total | 459 | 442 | 289 | 280 | 1,470 |