

blinkit

India's Last Minute App

FILTER PANEL

Outlet Location Type  
All

Outlet Size  
All

Item Type  
All

\$1.20M

TOTAL SALES



\$141

AVG SALES



8523

NO. OF ITEMS



3.9

AVG RATINGS



Ava Ratina

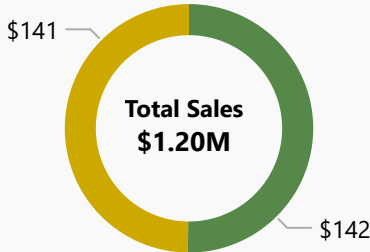
Ava sales

No. of items

Total Sales


FAT CONTENT

Regular Low Fat

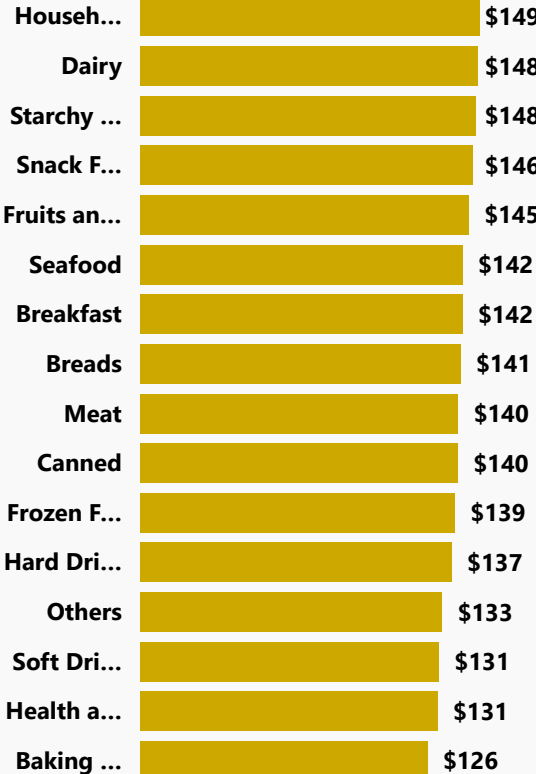


FAT BY OUTLET

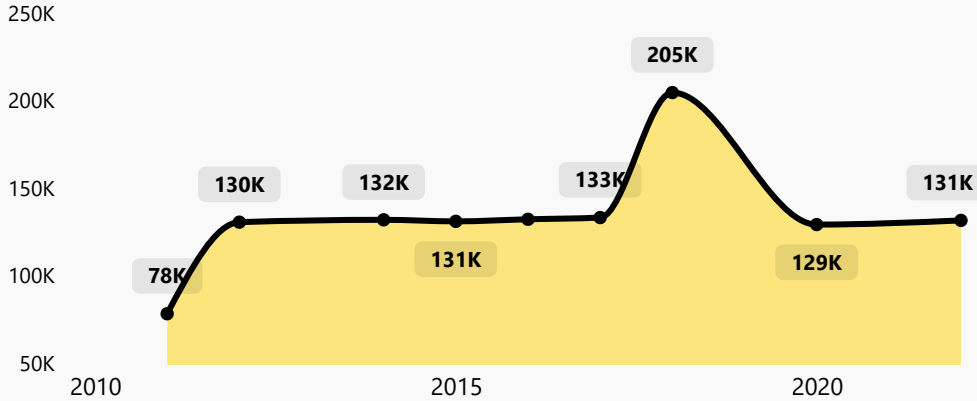
Low Fat Regular



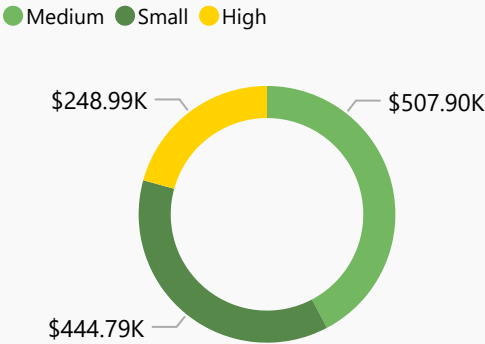
ITEM TYPE



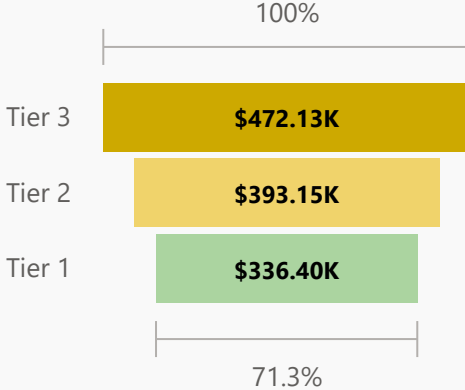
OUTLET ESTABLISHMENT



OUTLET SIZE



OUTLET LOCATION



OUTLET TYPE

Outlet Type	Total Sales	No. of items	Avg Rating	Avg sales	Item Visibility
Supermarket Type3	\$130.71K	935	4	\$140	0.06
Supermarket Type1	\$787.55K	5577	4	\$141	0.06
Supermarket Type2	\$131.48K	928	4	\$142	0.06
Grocery Store	\$151.94K	1083	4	\$140	0.10