



































## Datos de Covid-19 en los paises de America

PAIS	POBLACION	MUERTOS	% COVID	COLOR
Peru	31989256	199066	0.6222%	
Brazil	209469333	590752	0.2820%	
Argentina	44494502	114428	0.2571%	
Colombia	49648685	125895	0.2535%	
Paraguay	6956071	16126	0.2318%	
Mexico	126190788	271503	0.2151%	
United States of America	326687501	673763	0.2062%	
Chile	18729160	37359	0.1994%	
Ecuador	17084357	32661	0.1911%	
Uruguay	3449299	6048	0.1753%	
Panama	4176873	7172	0.1717%	
Bolivia	11353142	18659	0.1643%	
Suriname	575991	803	0.1394%	
Bahamas	385640	504	0.1306%	
Costa Rica	4999441	5949	0.1189%	
Trinidad and Tobago	1389858	1416	0.1018%	
Belize	383071	389	0.1015%	
Honduras	9587522	9491	0.0989%	
Guyana	779004	725	0.0930%	
Saint Lucia	181889	150	0.0824%	
Guatemala	17247807	13040	0.0756%	
Canada	37057765	24921	0.0672%	
Jamaica	2934855	1791	0.0610%	
Cuba	11338138	6796	0.0599%	
Antigua and Barbuda	96286	55	0.0571%	
El Salvador	6420744	3102	0.0483%	
Grenada	111454	50	0.0448%	
Dominican Republic	10627165	4028	0.0379%	
Barbados	286641	58	0.0202%	
Saint Kitts and Nevis	52441	9	0.0171%	
Venezuela (Bolivarian Republic)	28870195	4291	0.0148%	
Saint Vincent and Grenadines	110210	14	0.0127%	
Dominica	71625	8	0.0111%	
Haiti	11123176	596	0.0053%	
Nicaragua	6465513	202	0.0031%	