

# Clover Coverage Report

## MPC Coverage Report








Coverage timestamp: pet lis 5 2018 09:40:30 CEST

project stats: LOC: 15.025 Methods: 1.333  
NCLOC: 12.414 Classes: 268  
Files: 196 Pkgs: 55

	Branch	Stmt	Method	Total
Clover database pet lis 5 2018 09:37:06 CEST	69,1%	86,8%	86%	84%

Packages	Branch	Stmt	Method	Total
org.foi.mpc.executiontools.detectionTools	-	-	-	-
org.foi.mpc.usecases	-	-	-	-
default-pkg	-	0%	0%	0%
org.foi.mpc.executiontools.calibrator.models	0%	0%	0%	0%
org.foi.mpc.usecases.reports.pptestreport.models	0%	0%	0%	0%
org.foi.mpc.usecases.reports.statisticsReport.models	-	0%	0%	0%
org.foi.mpc.usecases.reports.summaryReport.models	0%	0%	0%	0%
org.foi.mpc.usecases.toolCalibration.models	16,7%	18,8%	20%	18%
org.foi.mpc.usecases.multipleDetecion.models	25%	28,6%	25%	26,9%
org.foi.mpc.summaryReport.view	7,1%	42,3%	62,5%	42,3%
org.foi.mpc	87,5%	61,5%	20,9%	51,4%
org.foi.mpc.usecases.combotechnique.models	50%	56,2%	50%	53,3%
org.foi.mpc.usecases.reports.availableTools.models	50%	57,1%	50%	53,8%
org.foi.mpc.usecases.reports.pptestreport.view.models	0%	67,4%	83,3%	66,7%
org.foi.mpc.phases.executionphases	42,3%	74%	100%	73,9%
org.foi.mpc.usecases.combotechnique.view.models	41,7%	80%	88,9%	77,7%
org.foi.mpc.executiontools.calibrator	46,3%	84,3%	91,7%	78,1%
org.foi.mpc.executiontools.techniques	56,2%	82,3%	92,5%	79,9%
org.foi.mpc.matches	65,2%	83,3%	94,3%	80,5%
org.foi.mpc.pptestreport.view	-	85,7%	72,7%	82,1%
org.foi.mpc.main	80%	86,5%	70,6%	82,8%
org.foi.mpc.usecases.reports.view.models	50%	83,6%	85,5%	83,3%
org.foi.mpc.executiontools.spies	-	89,5%	75%	83,9%
org.foi.common.filesystem.file	77,8%	90,4%	81,5%	86,7%
org.foi.mpc.usecases.reports.summaryReport.view.models	16,7%	86,5%	94,4%	87,1%
org.foi.mpc.executiontools.techniques.sherlock	50%	92,3%	92,3%	90,2%
org.foi.mpc.phases.readerphase	100%	92,5%	78,6%	90,4%
org.foi.mpc.usecases.reports.statisticsReport	85,3%	93,4%	87,5%	91,3%
org.foi.mpc.usecases.reports.statisticsReport.view.model	-	92,9%	92,9%	92,9%
org.foi.common.filesystem.directory	91,7%	93,3%	93,1%	93%
org.foi.mpc.executiontools.detectionTools.spector	90%	96,4%	88,9%	94,2%
org.foi.mpc.statisticsReport.view	50%	100%	84,6%	94,4%
org.foi.mpc.executiontools.detectionTools.simgrune	88,6%	95%	97%	94,5%
org.foi.mpc.executiontools.detectionTools.sherlock	93,8%	95,8%	95,8%	95,6%
org.foi.mpc.executiontools.prepareTools	97,1%	95,1%	97,2%	96%
org.foi.mpc.phases.executionphases.spies	-	94,4%	100%	96,6%
org.foi.common	100%	97,7%	92,3%	97,2%
org.foi.mpc.usecases.reports.summaryReport	97,8%	97,3%	97,8%	97,4%
org.foi.mpc.executiontools.detectionTools.JPlag	75%	99%	100%	97,8%
org.foi.mpc.executiontools.factories	100%	98,1%	100%	98,7%
org.foi.mpc.usecases.reports.summaryReport.view	92,3%	100%	100%	98,7%
org.foi.mpc.usecases.reports.statisticsReport.view	83,3%	100%	100%	98,8%
org.foi.mpc.usecases.multipleDetecion	94,4%	100%	100%	98,8%
org.foi.mpc.abstractfactories	-	100%	100%	100%
org.foi.mpc.matches.models	100%	100%	100%	100%
org.foi.mpc.phases	-	100%	100%	100%
org.foi.mpc.phases.runner	100%	100%	100%	100%



org.foi.mpc.usecases.combotechnique	100%	100%	100%	<b>100%</b>	
org.foi.mpc.usecases.combotechnique.view	-	100%	100%	<b>100%</b>	
org.foi.mpc.usecases.reports	-	100%	100%	<b>100%</b>	
org.foi.mpc.usecases.reports.avalibleTools	100%	100%	100%	<b>100%</b>	
org.foi.mpc.usecases.reports.pptestreport	100%	100%	100%	<b>100%</b>	
org.foi.mpc.usecases.reports.pptestreport.view	100%	100%	100%	<b>100%</b>	
org.foi.mpc.usecases.toolCalibration	100%	100%	100%	<b>100%</b>	
org.foi.mpc.usecases.toolCalibration.view	100%	100%	100%	<b>100%</b>	