

CARBON EMISSION REPORT

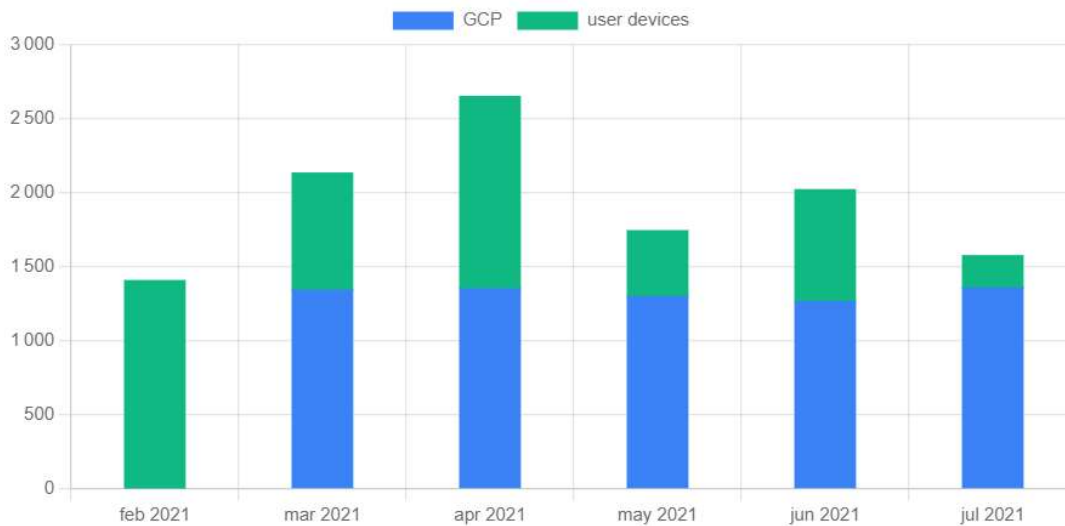
BCG GREEN IT – DASHBOARD (DEMO)

Here are summarized into a pdf format all carbon emissions from your company segmented through several aspects. Allowing you to check, analyze and take impactful decisions to minimize those carbon emissions.

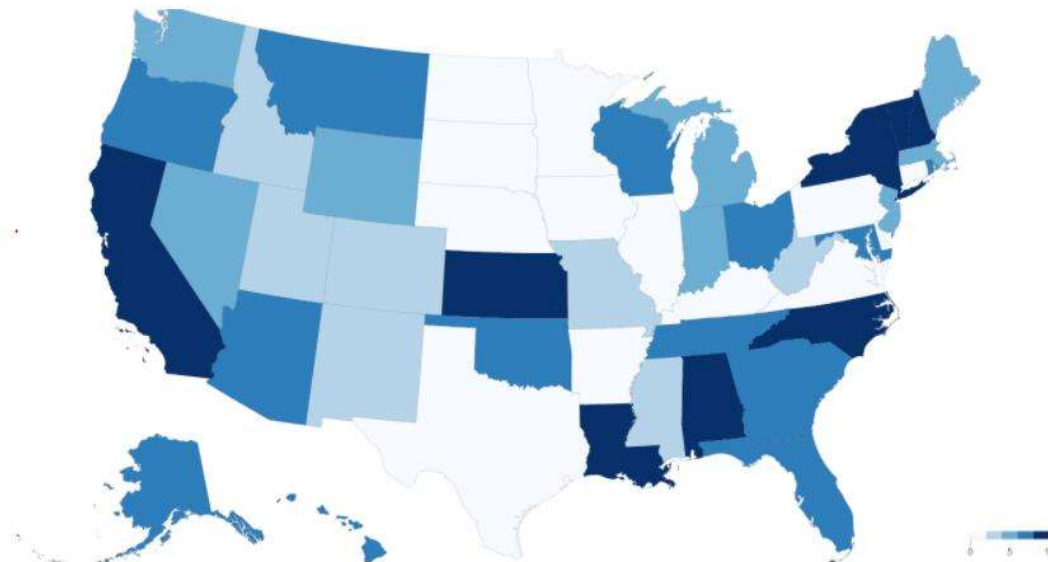
CARBON EMISSION REPORT

BCG GREEN IT – DASHBOARD (DEMO)

Monthly CO2-eq. emissions 🔍



Carbon footprint per region 🔍



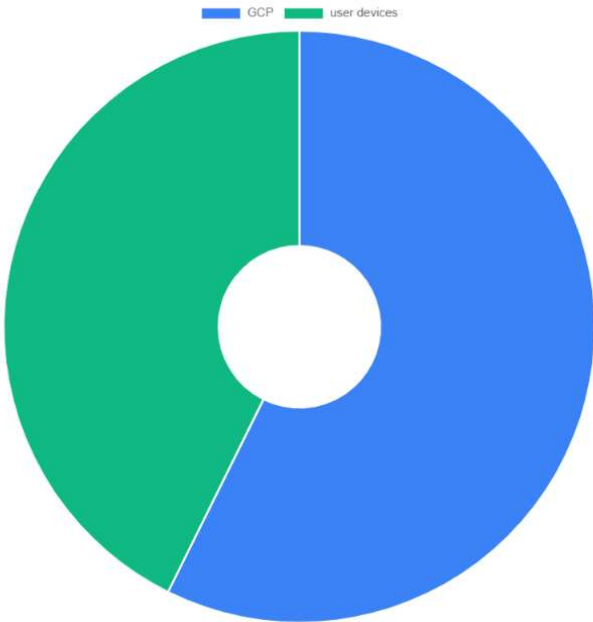
Key figures 🔍

- Last month evolution : 109.23 kg CO2-eq
- Objective emissions per user : 0.2 kg CO2-eq

CARBON EMISSION REPORT

BCG GREEN IT – DASHBOARD (DEMO)

Monthly avg. carbon footprint proportion



CAST rules

3.47 / 5

#	Rule	Critical
21	Avoid using LONG and LONG RAW datatype for Table Columns	Yes
43	Never throw an exception from a Destructor	No
78	Avoid using nodejs process.exit()	No
194	Pages should use error handling page	Yes
205	DEPRECATED: Use of style sheets (JEE)	No
4064	Avoid Procedures using an Insert, Update, Delete, Create Table or Select without including error management	No
2590	Avoid using 'On error Resume Next' in the Class event terminate	No