









Q Search

Adrenalina > src/main/java/it/polimi/se2019/server/model/map

	Lines of Code	Bugs	Vulnerabilities	Code Smells	Coverage	Duplications
  src/main/java/it/polimi/se2019/server/model/map	229	0	0	9	94.2%	0.0%
  Map.java	70	0	0	5	97.0%	0.0%
  Square.java	132	0	0	4	93.4%	0.0%
  WeaponSlot.java	27	0	0	0	84.6%	0.0%

3 of 3 shown

Embedded database should be used for evaluation purpose only

The embedded database will not scale, it will not support upgrading to newer versions of SonarQube, and there is no support for migrating your data out of it into a different database engine.