



Amsterdam Airbnb Pricing Analysis

Presented by: Dawei Zhao, Ling Yang, Matt Zhang, Xin Ge, Michael Wu

Our Team



Ling Yang

lyang12@uchicago.edu




Dawei Zhao

davidzhao1999@uchicago.edu



Matt Zhang

kczhang@uchicago.edu



Xin Ge

xingee@uchicago.edu



Michael Wu

zw1409@uchicago.edu

Agenda

1

Business Problem

2

Tools Used for Analysis

3

Data Assessment

4

EDA

5

Summary

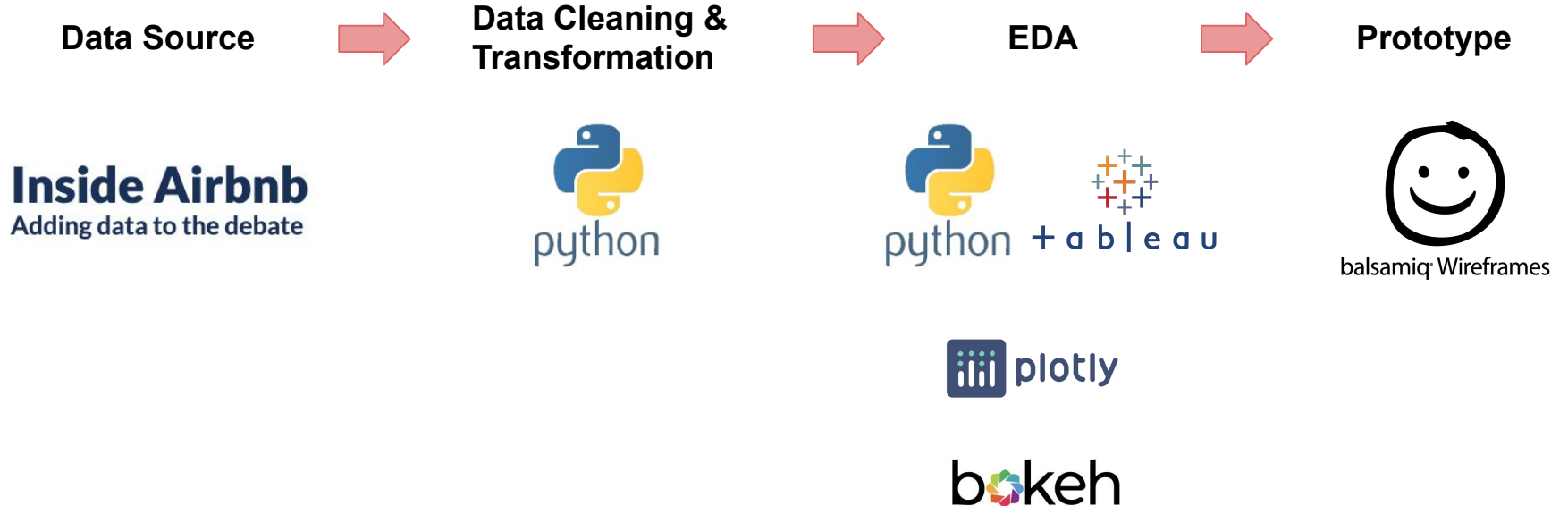
6

UI / UX

Business Problem

- ❑ Given the **COMPLEXITY** of the Airbnb market, **OVERPRICING** and **UNDERPRICING** are common phenomena and are hurting both the customers and the hosts.
- ❑ The prices are **HARD** to be determined as they are affected by **TOO MANY** factors.
- ❑ Our goal is to develop a **pricing system** that helps both the customer and the hosts to set up a proper market price based on the details of the houses/apartments. We will figure out the
 - ❑ important features
 - ❑ proper price range

Tools for Analysis Processing



Data Exploration

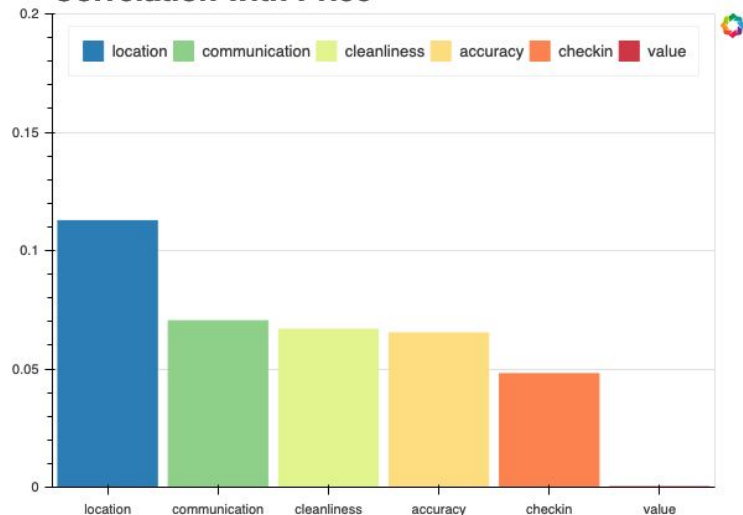
Dataset Profile	
Source	Inside Airbnb
Rows Columns	5594 74
Dtype	Datetime Numerical Text

Features Groups	
Host	Host Since Host Location Listings Count
Property	Property Type Room Type Amenities Location
Customer	Review Number Review Score Review Date

Preprocessing	
Missing Value	Filled with mode/ Dropped
Text Mining	Extract key feature from text: Amenities
Feature Engineering	Get days from datetime / Get Dummies

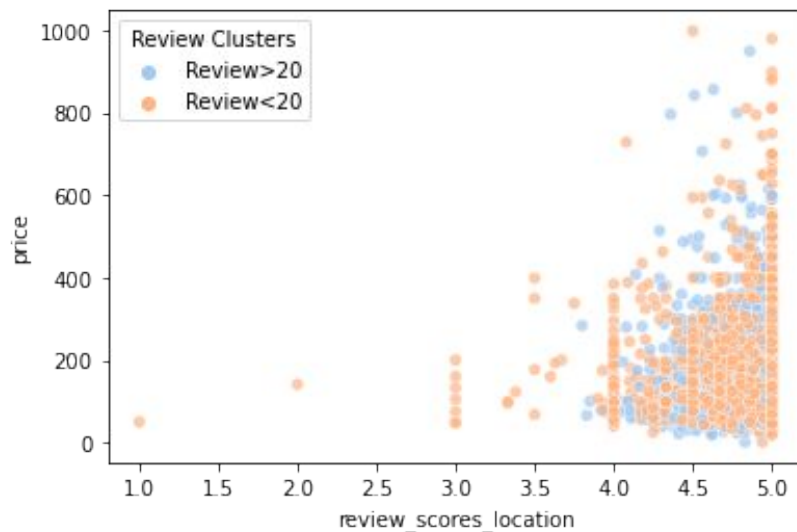
Review Features

Correlation with Price



- Review Score of Location reflects the price best

Review Score of Location v.s. Price

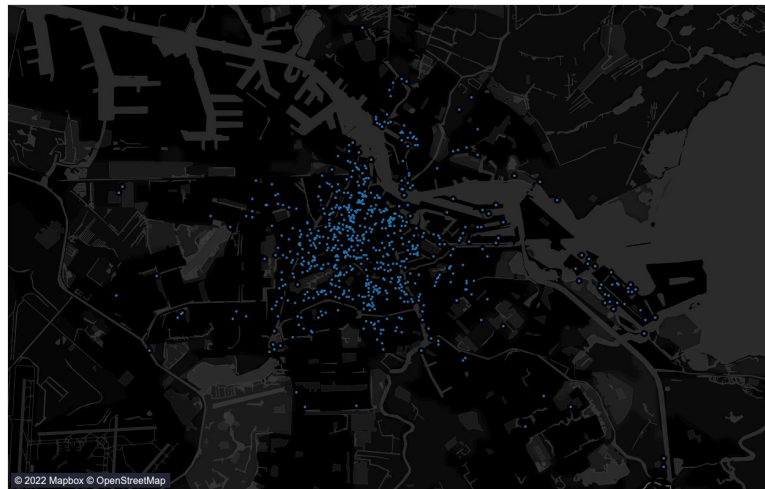


- Higher Rating, Higher Price
- Outliers appears for Review < 20


Location

- **Far more** listings in the centre area than in the surrounding areas
- **High-priced** listings are mainly located in the **center** of Amsterdam and riverside areas
- **Low-priced** listings are **all over the city**, but still more in the center area

Price > \$250

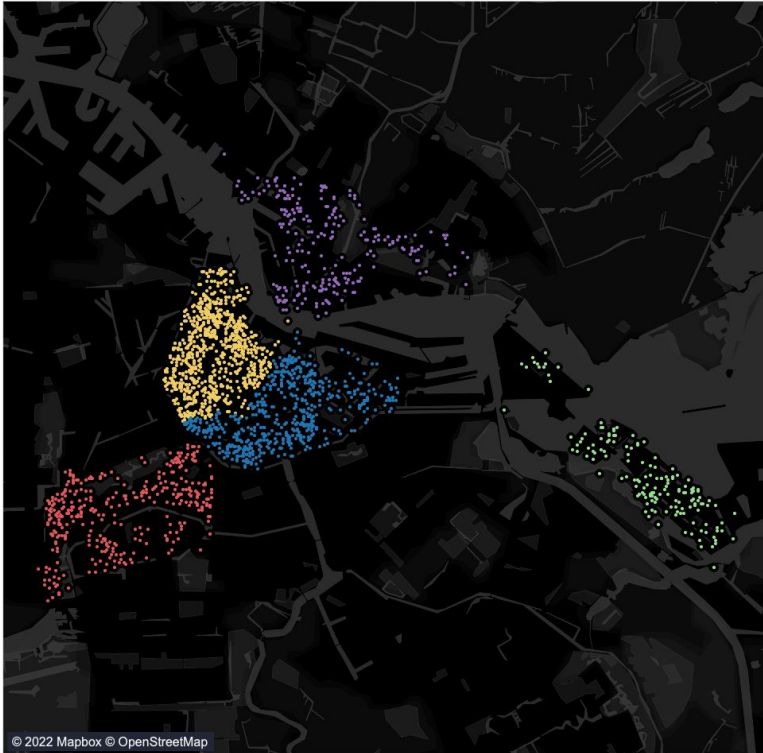


Price < \$250

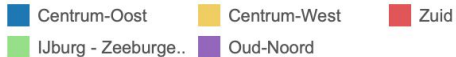


Neighbourhood

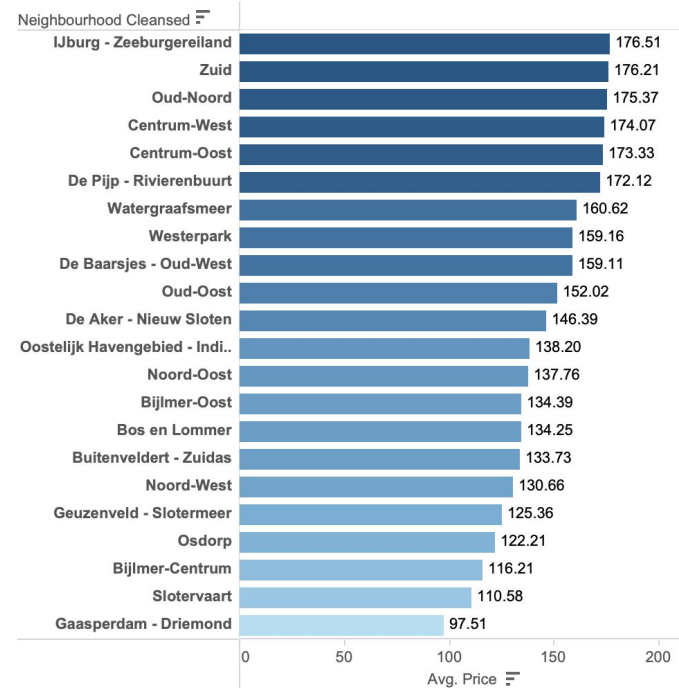
Top 5 Avg. Price per Neighbourhood



Neighbourhood Cleansed



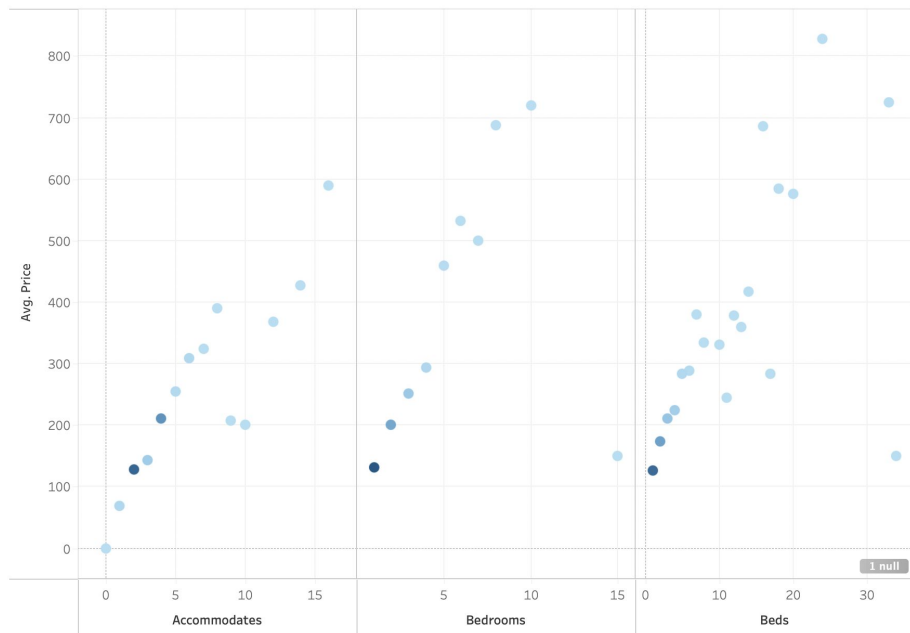
Avg. Price per Neighbourhood



- Average price difference between different neighbourhoods is not particularly large
- Neighborhoods with higher avg. price are located in city center as well as riverside


Property Features

#Accommodates, Bedrooms, Beds vs Avg. Price

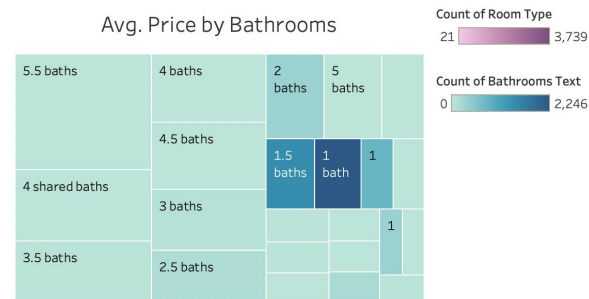


Listings that **accommodate more** people, and with more **bedrooms** and **beds** have higher average price

Avg. Price by Room Type



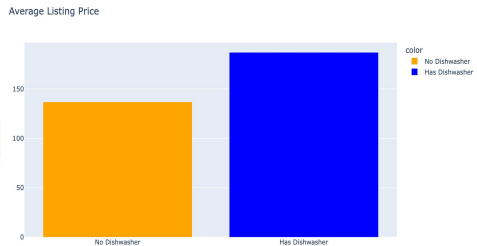
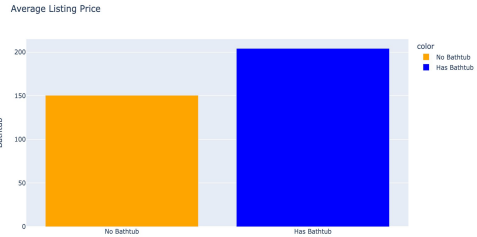
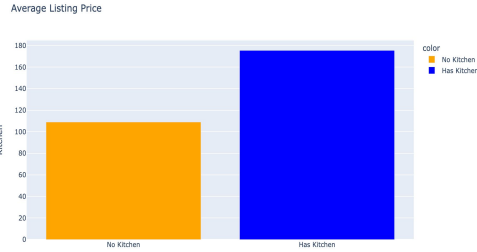
Avg. Price by Bathrooms



- On average, **entire home/apt** is listed at the highest price.
- Listings with more **bathrooms** have higher average price.

Amenities

Listings with Kitchen/Bathtub/Dishwashers are much more expensive

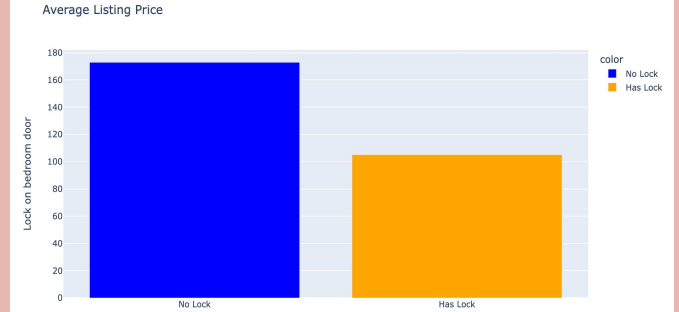


Listings with:

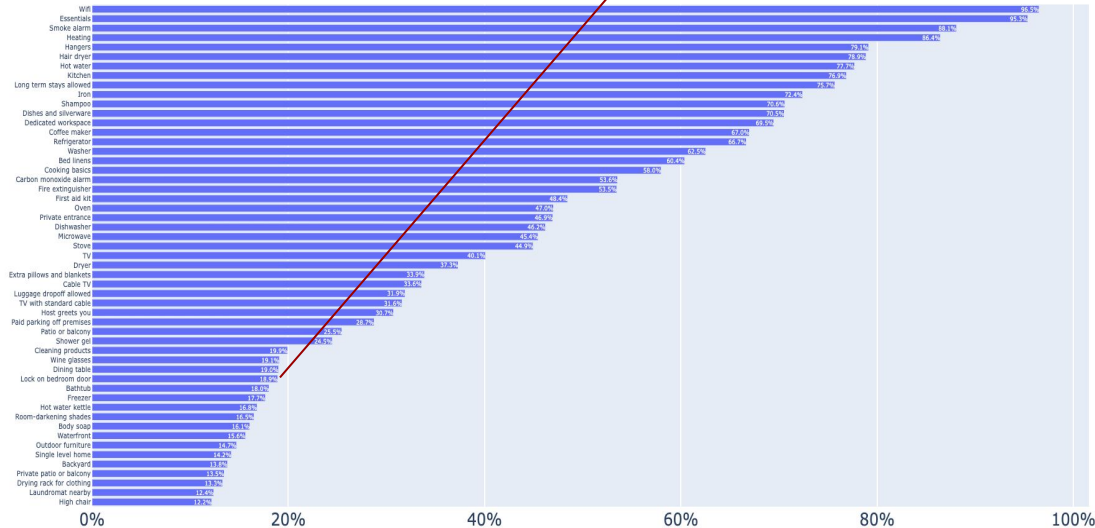
- Dryers
- Oven
- cooking basics
- Stove
- Washer

are also more expensive.

Listings with bedroom lock are much cheaper

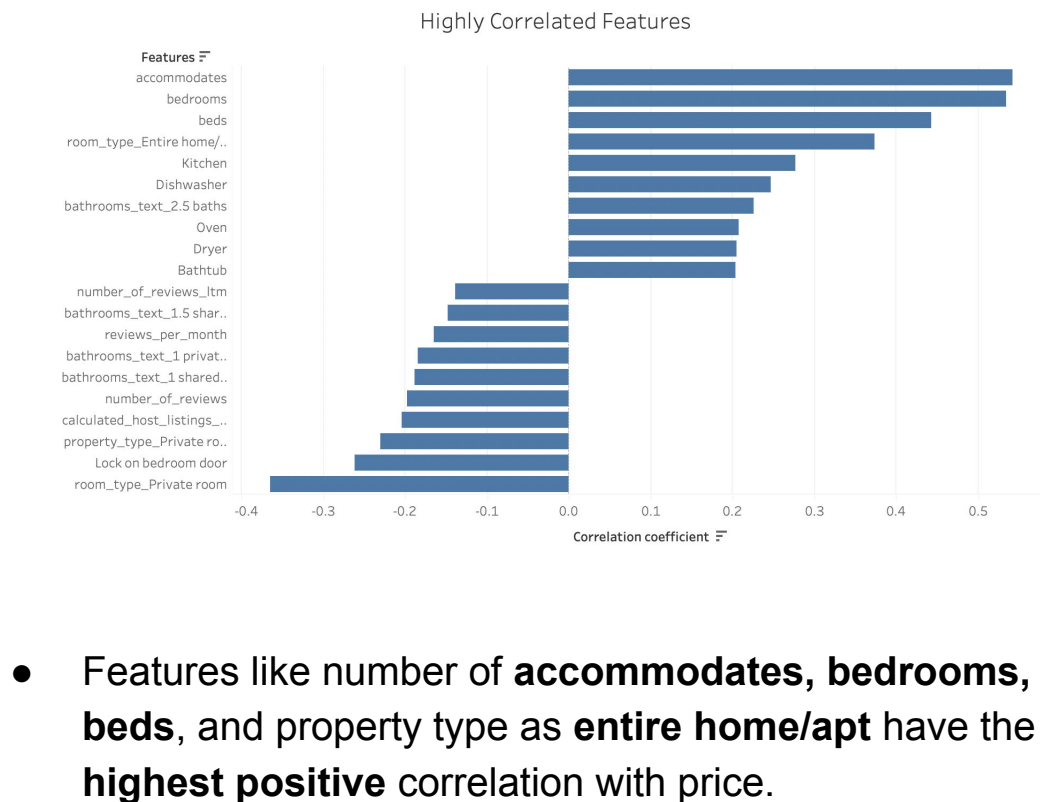


% Of Listings With A Certain Amenity



Summary

- Higher Ratings, Higher Price
- The **closer** location and neighborhood to the center and riverside, the **higher** price
- **High utility amenity items** like Kitchen, Bathtub, Dishwashers and others are **highly positively correlated** with price.



UI/UX - Airbnb Pricing System

Airbnb Name	Price	Details
Xxxxxxxx	\$125	link
Xxxxxxxx	\$234	link
Xxxxxxxx	\$575	link
Xxxxxxxx	\$89	link

Price Calculator

Lower Boun

Upper Bou

Lower Bound

Upper Bound

From

To

//

//

Edit

Save

Run

Export

Property Type	Carbon monoxide alarm	Central heating	Dishes and silverware	Air conditioning	Nespresso machine
Private room in houseboat	Yes	No	Yes	Yes	Yes

First aid kit	Lock on bedroom door	Security cameras on property	Refrigerator	Number of Bedroom	Number of Bed	Wifi
Yes	No	Yes	Yes	2	2	Yes

Neighborhood	Number of Bathroom	Washer	Dryer	Outdoor furniture	Microwave	Cable TV	Hot water kettle	Wine glasses
Watergraafsmeer	2	Yes	Yes	No	Yes	Yes	Yes	Yes

Customer Review

Time	Main Customer Name	Star	Review	Length of Stay	Customer Age	Number of Customers	Reported Issues
2022/01/02	Ben White	4	xxxxxx	3	29	2	N/A
2022/02/05	Chris Paul	3	xxxxxx	7	45	2	N/A
2022/03/15	Xun Xia	5	xxxxxx	10	33	5	N/A

09:52 AM

Airbnb Pricing System

Neighborhood

Neighborhood

Number of Bedroom

Num of Bedroom

Average Star of Review

Average Star

Property Type

Property Type

Washer and Dryer

Yes/No

Security Alarm

Yes/No

Microwave

Yes/No

Save

Calculate

Edit

Price Calculator

Lower Boun

Upper Bou

Lower Bound

Upper Bound

From

To

//

//

Thank you!